

05-OCT-2020 56312E33

RYWDB00

Industrial grade 802.11a/b/g/n 2.4GHz & 5GHz 802.11j 1T1R Wi-Fi,

dual-mode Bluetooth 5 mini PCIe card

Datasheet





PRODUCT DESCRIPTION

The RYWDB00 provides a comprehensive multi-protocol wireless connectivity solution including 802.11 a/b/g/n (2.4 GHz & 5 GHz), 802.11j, dual-mode Bluetooth[®] 5

FEATURES

• Redpine Signals RS9116 Industrial grade core.

Wi-Fi

- Compliant to single-spatial stream IEEE 802.11 a/b/g/n, 802.11j (hosted mode) with dual band (2.4 and 5 GHz) support
- Support for 20 MHz and 40 MHz channel bandwidths
- Transmit power up to +18 dBm with integrated PA
- Receive sensitivity as low as -96.5 dBm
- Application data throughput up to 100 Mbps (Hosted Mode) in 802.11n with 40 MHz bandwidth and up to 50 Mbps with 20 MHz bandwidth
- Standard mini PCIe and plug PCB design.
- Temperature range: -40 to +85°C.
- Mini PCIe Signal Type USB2.0 HS.

Bluetooth

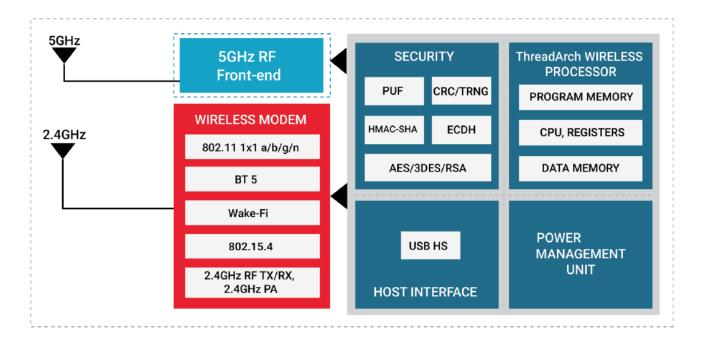
- Compliant to dual-mode Bluetooth 5
- Transmit power up to +17 dBm with integrated PA
- Receive sensitivity as low as -104 dBm
- Data rates: 125 kbps, 500 kbps, 1 Mbps, 2 Mbps, 3 Mbps

Hosted Mode

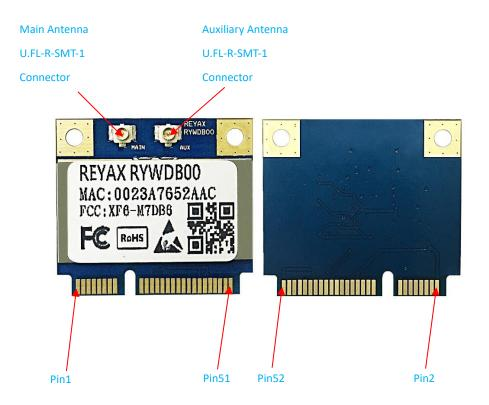
- Host drivers for Linux.
- Support for Client mode, Access point mode, Wi-Fi Direct, Concurrent client and access point mode, Enterprise Security.
- Support for concurrent Wi-Fi, dual-mode Bluetooth 5

RFYAX

BLOCK DIAGRAM



PIN CONNECTOR



PIN DESCRIPTION

Pin	Name	Input/Output	Description
1	NC		Not connected
2	VCC	Power	Power Input
3	NC		Not connected
4	GND		Power Ground
5	NC		Not connected
6	NC		Not connected
7	NC		Not connected
8	NC		Not connected
9	GND		Power Ground
10	NC		Not connected
11	NC		Not connected
12	NC		Not connected
13	NC		Not connected
14	NC		Not connected
15	GND		Power Ground
16	NC		Not connected
17	NC		Not connected
18	GND		Power Ground
19	NC		Not connected
20	NC		Not connected
21	GND		Power Ground
22	RESET_N	Input	External reset input
23	NC		Not connected
24	VCC	Power	Power Input
25	NC		Not connected
26	GND		Power Ground
27	GND		Power Ground
28	NC		Not connected
29	GND		Power Ground
30	NC		Not connected
31	NC		Not connected
32	NC		Not connected
33	NC		Not connected

34	GND		Power Ground
35	GND		Power Ground
36	USB_DN	Input/Output	USB Data Negative
37	GND		Power Ground
38	USB_DP	Input/Output	USB Data Positive
39	VCC	Power	Power Input
40	GND		Power Ground
41	VCC	Power	Power Input
42	NC		Not connected
43	GND		Power Ground
44	NC		Not connected
45	NC		Not connected
46	NC		Not connected
47	NC		Not connected
48	NC		Not connected
49	NC		Not connected
50	GND		Power Ground
51	NC		Not connected
52	VCC	Power	Power Input

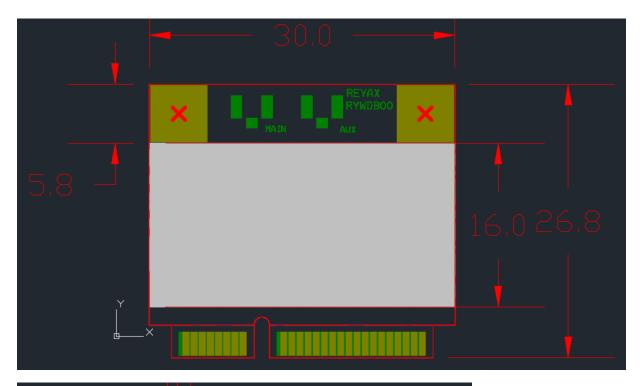
SPECIFICATION

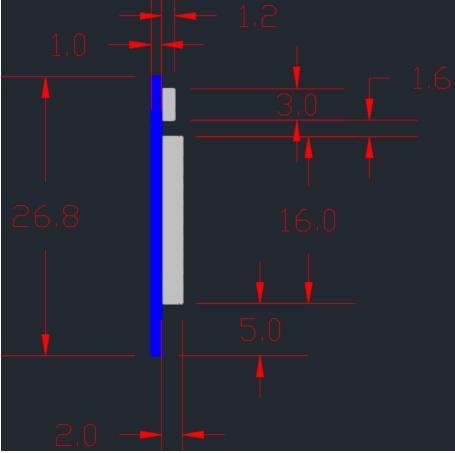
Feature	Description	
Wireless Protocols	IEEE 802.11b, 802.11g, 802.11n, 802.11a Bluetooth 5 (2.1+EDR, LE,	
	LE 2 Mbps, Long Range (125/500 Kbps))	
Operational Modes	Wi-Fi Access Point with support for up to 32 clients	
Supported	Wi-Fi Client	
	Wi-Fi Direct [®]	
	Wi-Fi Client + Bluetooth Classic (EDR v 2.1)	
WLAN Bandwidth	WLAN Bandwidth	
WLAN Data Rates	802.11b: 1, 2, 5.5, 11 Mbps	
	802.11g/a: 6, 9, 12, 18, 24, 36, 48, 54 Mbps	
	802.11n: MCS0 to MCS7	
WLAN Operating	2412 MHz – 2484 MHz	
Frequency Range	4.9 GHz – 5.975 GHz	
WLAN Modulation	OFDM with BPSK, QPSK, 16-QAM, and 64-QAM 802.11b with CCK	
	and DSSS	
Maximum WLAN	2.4 GHz: 18 dBm, 5 GHz: 13.5 dBm	
Transmit Power		
Minimum WLAN	2.4 GHz: -96.5 dBm, 5 GHz: -89 dBm	
Receive Sensitivity		
Bluetooth Data Rates	1, 2, 3 Mbps, 125 Kbps and 500 Kbps	
Bluetooth Operating	2.402 GHz - 2.480 GHz	
Frequency		
Bluetooth Channel	BR, EDR, LE 1 Mbps, LR - 1 MHz	
Spacing	LE 2 Mbps - 2 MHz	
Bluetooth Modulation	GFSK, DQPSK, 8DPSK	
Maximum Bluetooth	17 dBm (Class-1)	
Transmit Power		
Minimum Bluetooth	LE: -93 dBm, LR 125 Kbps: -104 dBm	
Receive Sensitivity		
Wireless Security	WPA/WPA2-Personal	
Features	WPA/WPA2 Enterprise for Client	
	EAP-TLS	
	EAP-FAST	

	EAP-TTLS		
	PEAP-MSCHAP-v2		
Advanced Security	PUF Based Security		
Features	AES 128/256 bit		
	RSA		
	SHA, SHA256, SHA384		
Application	Up to 40 Mbps (As measured in ideal environment. Note that		
throughputs	throughput degrades in the presence of interference and reduces		
	with range)		
Operating	-40 C to +85 C		
Temperature Range			
Supply Voltages	+3.1V to +3.5V		
Supply Current	450mA		
WLAN Features	Dynamic selection of fragment threshold, data rate, and		
	antenna depending on the channel statistics		
	 Hardware accelerators for WEP 64/128-bit, TKIP, AES and WPS 		
	Support for WMM		
	 Support for AMPDU Aggregation/De-aggregation and AMSDU 		
	De-aggregation		
Bluetooth Features	• Supports EDR+2.1, 4.0, 4.1, 4.2 and 5.0.		
	• Supports LE 1 Mbps and 2 Mbps and Long Range modes.		
	• Supports Classic mode piconet with seven active slaves. (two		
	slaves in current release)		
	• Supports Low Energy mode with six active slaves.		
	Bluetooth security features: Authentication, Pairing and		
	Encryption.		
	Supports low power connection states such as sniff (with		
	selectable sniff intervals).		
	Adaptive Frequency Hopping (AFH), Interlaced scanning,		
	Quality of Service		
	Proprietary FEC for DQPSK and 8-PSK modes		
	• Provides finer granularity of range vs. throughput control.		
	BR/EDR secure connections, Train Nudging, Generalized		
	interlaced scan, Low duty cycle directed adverting, Piconet		
	clock adjustment, WMS coexistence, Slot availability mask		
	(SAM)		
	• Dual mode support, 32-bit UUID in LE, LE privacy, LE ping, LE		
	L2CAP connection oriented channel, Connectionless slave		

	broadcast, Fast advertising interval, LE data packet extension,
	LE secure connections, Link layer privacy, LE advertising
	extensions, LE channel selection algorithm2, high duty cycle
	non-connectable advertising.
Bluetooth Profiles	GAP, GATT, SPP, SDP, SMP, L2CAP, RFCOMM
Weight	4g

DIMENSIONS





unit: mm Tolerance : ±0.2mm



This device complies with part 15 of the FCC Rules. Operation is subject to the following two conditions:

- (1) This device may not cause harmful interference, and
- (2) this device must accept any interference received, including interference that may cause undesired operation.

NOTE: This equipment has been tested and found to comply with the limits for a Class B digital device, pursuant to part 15 of the FCC Rules. These limits are designed to provide reasonable protection against harmful interference in a residential installation. This equipment generates, uses and can radiate radio frequency energy and, if not installed and used in accordance with the instructions, may cause harmful interference to radio communications. However, there is no guarantee that interference will not occur in a particular installation.

If this equipment does cause harmful interference to radio or television reception, which can be determined by turning the equipment off and on, the user is encouraged to try to correct the interference by one or more of the following measures:

- Reorient or relocate the receiving antenna.
- $\ensuremath{\mathsf{Increase}}$ the separation between the equipment and receiver.
- -Connect the equipment into an outlet on a circuit different from that to which the receiver is connected.

-Consult the dealer or an experienced radio/TV technician for help.

Changes or modifications not expressly approved by the party responsible for compliance could void the user's authority to operate the equipment.

LABEL OF THE END PRODUCT:

The final end product must be labeled in a visible area with the following " Contains TX FCC ID : XF6-M7DB6". If the size of the end product is larger than 8x10cm, then the following FCC part 15.19 statement has to also be available on the label: This device complies with Part 15 of FCC rules. Operation is subject to the following two conditions: (1) this device may not cause harmful interference and (2) this device must accept any interference received, including interference that may cause undesired operation.





Taiwan: sales@reyax.com China: sales@reyax.com.cn http://reyax.com

RYWDB00

REYAX