



I-9054P

8-channel Isolated DI and 8-channel Isolated DO Module

雨 Features
8-channel Digital Input
8-channel Open Collector Output
■ Sink-type Digital Output
Channel Status LED Indicators
4 kV ESD Protection
■ 3750 VDC Intra-module Isolation
■ Wide Operating Temperature Range: -25 ~ +75 °C
RoHS

■ Introduction

The I-9054P offers 8 channels for digital input, catering for both dry and wet contact, with an effective distance for dry contact of up to 500 meters and 8 digital output channels, each of which features Photocouple isolation and supports sink-type output using an open collector.

The I-9054P provides 16 LED indicators that can be used to monitor the DIO channel status. 4 kV ESD protection and 3750 VDC intramodule isolation are also provided to enhance noise immunity capabilities in industrial environments.

■ System Specifications

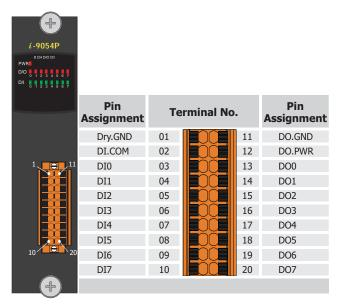
LED Display				
System LED Indicator	1 LED as Power Indicator			
D/I LED Indicator	8 LEDs as Digital Input Indicators			
D/O LED Indicator	8 LEDs as Digital Output Indicators			
Isolation				
Intra-module Isolation, Field-to-Logic	3750 VDC			
EMS Protection				
ESD (IEC 61000-4-2)	±4 kV Contact for each Terminal ±8 kV Air for Random Point			
Power				
Power Consumption	1 W Max.			
Mechanical				
Dimensions (W x L x H)	31 mm x 134 mm x 144 mm			
Environment				
Operating Temperature	-25 ~ +75 °C			
Storage Temperature	-40 ~ +85 °C			
Humidity	10 ~ 90% RH, Non-condensing			

■ I/O Specifications

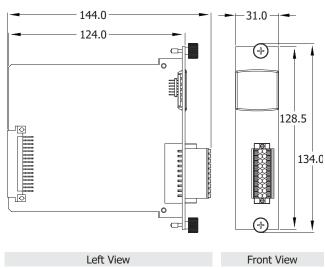
Digital Input				
Channels		8		
Sink/Source (NPN/PNP)		Sink/Source		
Input Type		Dry, Wet		
Dry	On Voltage Level	Close to GND		
Contact	Off Voltage Level	Open		
Wet	On Voltage Level	+19 VDC ~ +30 VDC		
Contact	Off Voltage Level	+11 VDC Max.		
Input Impe	edance	3 KΩ, 1W		
Effective Distance for Dry Contact		500 m Max.		
Low Pass Filter		1 ms/5 ms/10 ms/20 ms/40 ms/70 ms (by Jumper select) or CPU parameter setting Default Setting is Disable		
Digital Output				
Channels		8		
Sink/Source (NPN/PNP)		Sink		
Output Typ	pe	Isolated Open Collector		
Max. Load Current		500 mA/Channel		
Load Voltage		+10 VDC ~ +50 VDC		
Overvoltage Protection		60 VDC		
Overload Protection		1.1 A		
Short-circuit Protection		Yes		

ICP DAS CO., LTD Website: http://www.icpdas.com Vol. 2023.10 1/2

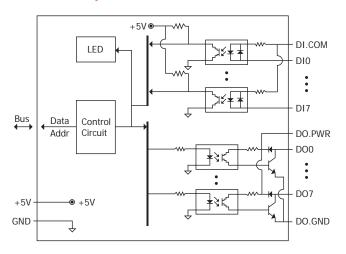
■ Pin Assignments



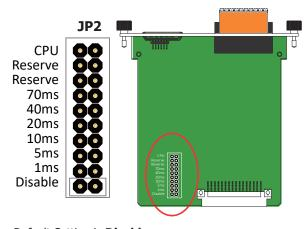
■ Dimensions (Units: mm)



■ Internal I/O Structure



■ Jumpers for Low Pass Filter Selection



Default Setting is **Disable**

■ Wire Connections

Input Type	ON State LED ON Readback as 1	ON State LED OFF Readback as 0
	Close to GND Dry.GND	Open Dry.GND
Dry Contact	+S5 V To other DIx : channels	+S5 V To other channels
Wet Contact (Sink)	DIX R To other DI.COM To other Channels	NOTICE TO Other Channels
Wet Contact (Source)	DIX R TO other channels	DIX R To other channels

Output Type	ON State LED ON Readback as 1	ON State LED OFF Readback as 0
	Relay ON	Relay OFF
Drive Relay	DO.PWR DOX DO.GND	DO.PWR DOX DO.GND
Resistance Load	DO.PWR DOx DO.GND	DO.PWR DOX DO.GND

■ Ordering Information

I-9054P CR 8-channel Isolated DI and 8-channel Isolated DO Module (RoHS)

ICP DAS CO., LTD Website: http://www.icpdas.com Vol. 2023.10 2/2