



I-9053P

16-channel Isolated Digital Input Module

□ Features		
■ 16-channel Digital Input		
Channel Status LED Indicators		
Compatible with 24 V Levels		
Long Distance Measurement		
■ Dry and Wet Contact, Selectable via Wire Connections		
■ 3750 VDC Intra-module Isolation		
■ Wide Operating Temperature Range: -25 ~ +75 °C		
CE UK FC FOHS		

■ Introduction

The I-9053P offers 16 channels for digital input, catering for both dry and wet contact, with an effective distance for dry contact of up to 500 meters. All channels feature photocouple isolation.

The I-9053P provides 16 LED indicators that can be used to monitor the DI channel status. 4 kV ESD protection and 3750 VDC intra-module isolation are also provided to enhance noise immunity capabilities in industrial environments.

■ System Specifications

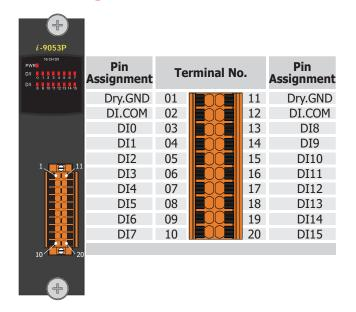
LED Display				
System LED Indicator	1 LED as Power Indicator			
I/O LED Indicator	16 LEDs as Digital Input Indicators			
Isolation				
Intra-module Isolation, Field-to-Logic	3750 VDC			
EMS Protection				
ESD (IEC 61000-4-2)	±4 kV Contact for each Terminal ±8 kV Air for Random Point			
Power				
Power Consumption	1 W Max.			
Mechanical				
Dimensions (W x L x H)	31 mm x 134 mm x 144 mm			
Environment				
Operating Temperature	-25 ~ +75 °C			
Storage Temperature	-40 ~ +85 °C			
Humidity	10 ~ 90% RH, Non-condensing			

■ I/O Specifications

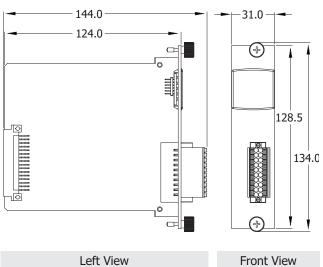
Digital Input			
Channels		16	
Sink/Source (NPN/PNP)		Sink/Source	
Input Type		Dry, Wet	
Dry Contact	On Voltage Level	Close to GND	
	Off Voltage Level	Open	
Wet Contact	On Voltage Level	+19 VDC ~ +30 VDC	
	Off Voltage Level	+11 VDC Max.	
Input Impedance		3 KΩ, 1W	
Built-in Isolated Power Supply		500 m Max.	
Low Pass Filter		1 ms/5 ms/10 ms/20 ms/40 ms/70 ms (by Jumper select) or CPU parameter setting; Default Setting is Disable	

ICP DAS CO., LTD Website: http://www.icpdas.com Vol.2023.10 1/2

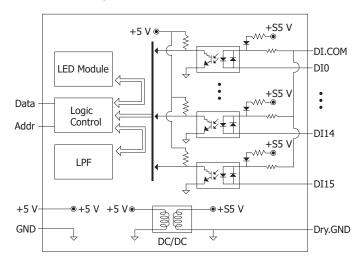
■ Pin Assignments



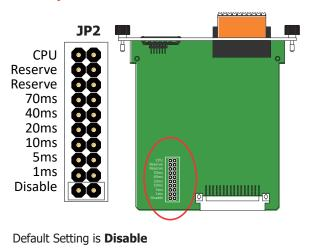
■ Dimensions (Units: mm)



■ Internal I/O Structure



■ Jumpers for Low Pass Filter Selection



■ Wire Connections

Input Type	ON State LED ON Readback as 1	ON State LED OFF Readback as 0
Wet Contact (Sink)	DIX R +- To other channels	DIX R +- : To other channels
Wet Contact (Source)	DIX R - + To other DI.COM To other Channels	DIX R - + To other channels

Input Type	ON State LED ON Readback as 1	ON State LED OFF Readback as 0
	Close to GND	Open
Dry Contact	Dry.GND +S5 V To other DIx : channels	Dry.GND +S5 V To other channels

Ordering Information

I-9053P CR 16-channel Isolated Digital Input Module (RoHS)

ICP DAS CO., LTD Website: http://www.icpdas.com Vol.2023.10 2/2