

#### **■** Introduction

The **tET/tPET** series is an IP-based Ethernet I/O monitoring and control module. The module can be remotely controlled through a 10/100 M Ethernet network by using Modbus TCP protocol.

The functionality of the tET/tPET series is almost the same as the ET-7000/PET-7000 series. The module can be used to create DI to DO pair-connect through the Ethernet. Once the configuration is completed, the tET/tPET series module can poll the status of the local DI channels and then use the Modbus/TCP protocol to continuously write to a remote DO device in the background.

The tET/tPET series provides a Supports Dual-watchdog: CPU watchdog and host watchdog. The CPU watchdog automatically resets itself when the built-in firmware runs abnormally. The host watchdog monitors the host controller (PC or PLC), and the output of the module can go to a predefined state (safe value) when the host fails.

It features a powerful 32-bit ARM MCU to handle efficient network trafficking. The **tPET** series offers true IEEE 802.3af-compliant (classification, Class 1) Power over Ethernet (PoE) using a standard category 5 Ethernet cable to receive power from a PoE switch like the NS-205PSE. When there is no PoE switch on site, the tPET series accepts power input from the DC adapter.

#### **■ System Specifications**

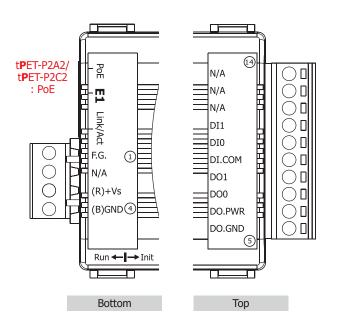
Model	tET-P2A2	tET-P2C2	tPET-P2A2	tPET-P2C2
Software				
Built-in Web Server	Yes			
CPU Module				
CPU	32-bit MCU			
Watchdog Timer	Module, Communication (Programmable)			
EMS Protection				
EFT (IEC 61000-4-4)	±4 kV for Power Line			
ESD (IEC 61000-4-2)	±4 kV Contact for Each Terminal, ±8 kV Air for Random Point			
LED Indicators				
Status	Run, E	thernet	Run, Eth	ernet, PoE
Ethernet				
Ports	1 x RJ-45, 10/100 Base-TX			
PoE	- Yes		es	
Access Control	Password and IP Filter			
Protocol	Modbus TCP, Modbus UDP, MQTT			
Power				
Reverse Polarity Protection	Yes			
Consumption	0.9	9 W	1.0	) W
Powered from PoE		-	IEEE 802.3	Baf, Class 1
Powered from Terminal Block	+12 to +48 VDC			
Mechanical				
Dimensions (mm)	52 x 95 x 27 (W x L x H)			
Installation	DIN-Rail mounting			
Environment				
Operating Temperature	-25 ~ +75 °C			
Storage Temperature	-30 ~ +80 ℃			
Humidity	10 ~ 90% RH, Non-condensing			

ICP DAS CO., LTD Website: http://www.icpdas.com Vol. 2024.01 1/2

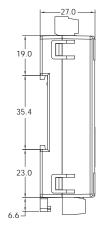
# **■ I/O Specifications**

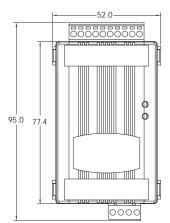
Model	t(P)ET-P2A2	t(P)ET-P2C2	
Digital Input/Counter			
Channels	2		
Туре	Wet Contact		
Sink/Source (NPN/PNP)	Sink/Source		
ON Voltage Level	+10 to +50 VDC		
OFF Voltage Level	+4 VDC (max.)		
Max. Counts	4,294,967,295 (32-bit)		
Frequency	3.5 kHz (without filter)		
Min. Pulse Width	0.15 ms		
Isolation	3750 Vrms		
Input Impedance	10 kΩ		
Overvoltage Protection	+70 VDC		
Digital Output			
Channels	2		
Туре	Open Collector		
Sink/Source (NPN/PNP)	Source	Sink	
Load Voltage	+10 to +40 VDC	+5 to +30 VDC	
Load Current	650 mA/channel	100 mA/channel	
Overvoltage Protection	+48 VDC	+60 VDC	
Short-circuit Protection	Yes	-	
Isolation	3750 Vrms		

# **■ Pin Assignments**



# **■** Dimensions (Units: mm)





0.0			
Digital Output	Readback as 1	Readback as 0	
	Relay ON	Relay OFF	
(Source) Drive Relay	DOX DO.PWR DO.GND	DOX DO.PWR DO.GND	
	Relay ON	Relay OFF	
(Source) Resistance Load	DOX DO.PWR DO.GND	DOX DO.PWR DO.GND	

#### **■ Wire Connections**

Digital Input	Readback as 1	Readback as 0
	+10 ~ +50 VDC	OPEN or <4 VDC
Sink	DIX 10K  +-  : To other channels	DIX 10K
	+10 ~ +50 VDC	OPEN 或 <4 VDC
Source	DIX 10K  To other channels	DIX 10K  To other channels

Digital Output	Readback as 1	Readback as 0	
	Relay ON	Relay OFF	
(Sink) Drive Relay	DOX DO.PWR DO.GND	DOX DO.PWR DO.GND	
	Relay ON	Relay OFF	
(Sink) Resistance Load	DOX DO.PWR DO.GND	DOX DO.PWR DO.GND	

# **■** Ordering Information

tET-P2A2 CR	Tiny Ethernet Module with 2-ch DI, 2-ch DO (Source, PNP) (RoHS)	
tET-P2C2 CR	Tiny Ethernet Module with 2-ch DI, 2-ch DO (Sink, NPN) (RoHS)	
tPET-P2A2 CR	Tiny PoE Ethernet Module with 2-ch DI, 2-ch DO (Source, PNP) (RoHS)	
tPET-P2C2 CR	Tiny PoE Ethernet Module with 2-ch DI, 2-ch DO (Sink, NPN) (RoHS)	

ICP DAS CO., LTD Website: http://www.icpdas.com Vol. 2024.01 2/2