



Introduction

The RS-408/RSM-408 series is a 8-port Industrial Ethernet (10/100 Base-TX) Real-time Redundant Ring Switch. RS-408/RSM-408 supports 10/100M auto negotiation feature and auto MDI/MDI-X function, it can automatically switch the transmission speed (10 Mbps or 100 Mbps) for corresponding connections.

Built-in ICP DAS Cyber-Ring technique enables multiple switches to be placed into a redundant ring. Typically the switch detects and recovers from a copper link failure within approximately 20 ms – for the majority of applications, it is seamless process. The RS-408/RSM-408 series is much more easy to use and absolutely free of software setting. After unpacking the shipping case, it just takes one or two dip or rotary switch to make it work.

RS-408/RSM-408 provides two power inputs that can be connected simultaneously to live DC power sources. If one of the power inputs fails, the other live source will act as a backup to automatically support the it's power needs. And the relay output facility can deliver warning signal while power or network link failure.

Mode Name	RS-408	RSM-408		
Input Voltage Range	+10 VDC ~ +30 VDC			
Casing	Plastic	Metal		
Installation	DIN-Rail Mounting	DIN-Rail Mounting or Wall Mounting		
Dimensions (W x L x H)	64 mm x 118 mm x 98 mm	73 mm x 132 mm x 103 mm		

Comparison Table of 8-port Real-time Redundant Ring Switch

Specifications

Model	RS-408	RSM-408			
LED Indicators					
Status	Status Power, 10/100M, Link/Act, Master				
Ethernet					
Ports	8 x RJ-45, 10/100Base-TX				
Standards	IEEE 802.3, IEEE 802.3u, IEEE802.3x				
Processing Type	Store & forward wire speed switching				
MAC Table	2048				
Memory Bandwidth	3.2	Gbps			
Frame Buffer Memory	1 N	Mbit			
Flow Control	IEEE 802.3x flow control, back pressure flow control				
Protocol	Modbus/RTU	, Modbus/TCP			
Redundant Strategy	STP, Ring (ICP DAS)				
Isolation	1500 Vrms 1 minute				
		es,			
DIP Switch	1x Redundancy mode configuration 1x Max. Recovery time selection				
COM Ports					
Ports	1 x RS-232/RS-485				
Power					
Reverse Polarity Protection	Yes				
Input Range	+10 ~ +30 VDC (Isolation, redundant input)	+10 VDC ~ +30 VDC Redundant Dual Inputs (Isolated)			
Redundant Power Inputs	Yes				
Consumption	0.3 A @ 24 VDC				
Alarm Output	Yes, Relay 2 A @ 30 VDC				
Mechanical					
Casing	Plastic	Metal			
Dimensions (mm)	64 x 118 x 98 (W x L x H)	DIN-rail mounting: 73 x 118 x 103 (W x L x H) Wall mounting: 73 x 132 x 103 (W x L x H)			
Installation	DIN-Rail Mounting	DIN-rail mounting or wall mounting			
Ingress Protection Rating	- IP30				
Environment					
Operating Temperature	-40°C ~ + 75°C				
Storage Temperature	-40°C ~ + 85°C				
Humidity	10 ~ 90% RH, non-condensing				

DIP/Rotary Switches

SW1: Redundancy mode configuration

	\square	OFF	ON
ວ ວ	1	Redundancy Mode	Tradition Mode
ב ב ת	2	Normal State	Default Setting
ס 🗌	3	Primary Switch	Secondary Switch
	4	Ring Protocol	STP Protocol
	5	Disable Ring Pair2	Enable Ring Pair2
	6	Disable Ring Pair1	Enable Ring Pair1

SW2: Max. Recovery time selection

2 ³⁴⁵ 6	State	Time	State	Time	State	Time
A BC OCH OCH	F	1.5 s	9	900 ms	3	300 ms
Bit	Е	1.4 s	8	800 ms	2	200 ms
	D	1.3 s	7	700 ms	1	100 ms
	С	1.2 s	6	600 ms	0	N/A
	В	1.1 s	5	500 ms		
	А	1.0 s	4	400 ms		

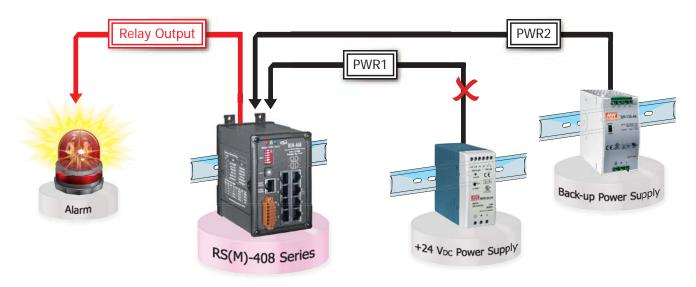


Applications

Redundant Power Inputs

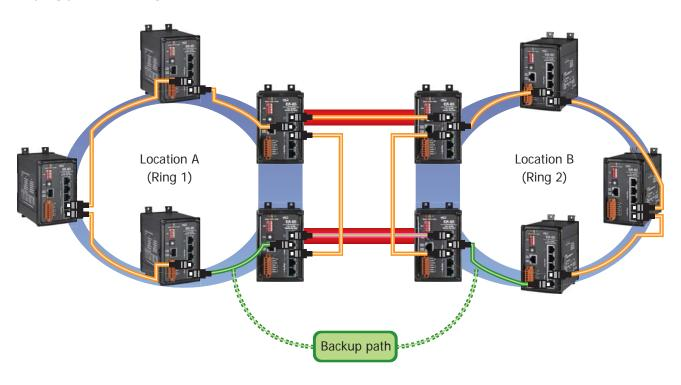
Both power inputs can be connected simultaneously to live DC power sources.

If one power source fails, the other live source will act as a backup, and automatically supplies all of RS-408/ RSM-408 series power needs.

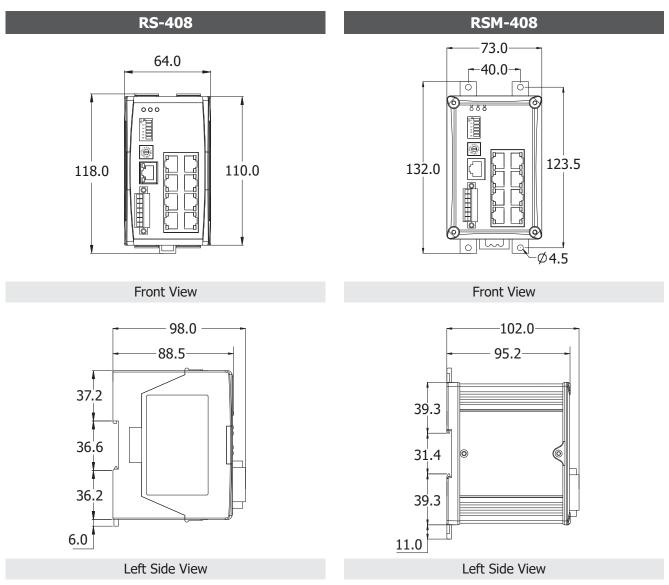


Double Ring Coupling

Double Ring Coupling is the enhanced version of Ring Coupling topology. It improves the reliability of Ring Coupling topology. In Double Ring Coupling topology, there are two coupling points providing redundant coupling path of two rings.



Dimensions (Units: mm)



Ordering Information

RS-408 CR	8-port Redundant Ring Switch with Isolated Power Input +10 VDC \sim +30 VDC (RoHS)
RSM-408 CR	8-port Redundant Ring Switch with Isolated Power Input +10 VDC \sim +30 VDC, metal casing (RoHS) Includes 4SNPNA010021G Wall mount

Accessories

CA-090510 CF	DB9 Female to RJ-45 Cable, 1M (RoHS)
--------------	--------------------------------------