



CAN-2057D

16-channel Isolated DO Module of DeviceNet Slave

■ Features

- DeviceNet general I/O slave devices
- Group 2 Only Server (non UCMM-capable)
- Support Predefined Master/Slave Connection Set
- Connection supported:
 - 1 connection for Explicit Messaging
 - 1 connection for Polled I/O
 - 1 connection for Bit-Strobe I/O connection
- Support DeviceNet heartbeat and shutdown messages
- Provide EDS file for DeviceNet master interface
- Support Application: Drive Relay, Resistance Load
- ESD Protection 4 kV Contact for each channel









■ Introduction

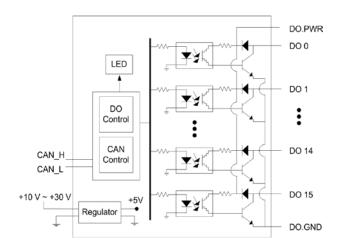
The CAN-2057D follows DeviceNet specification Volume I/II, Release 2.0. User can access the digital output status and set the configuration via DeviceNet EDS file. The CAN-2057D has 16 Digital output channels with Open Collector output type and can be used to develop powerful and cost effective digital control system. By the DeviceNet masters of ICP DAS, you can quickly build a DeviceNet network to approach your requirements.

Hardware Specifications

■ Hardware Specifications		
CAN Interface		
DeviceNet Specification	Volume I, Release 2.0 & Volume II, Release 2.0, Errata 5	
DeviceNet subscribe	Group 2 Only Server	
Connection supported	1 connection for Explicit Messaging \ 1 connection for Polled I/O \ 1 connection for Bit-Strobe	
	1/0	
Node ID	0 ~ 63 selected by rotary switch	
Baud Rate (bps)	125 kbps, 250 kbps, 500 kbps	
Heartbeat/Shutdown message	Yes	
Terminal Resistor	Switch for 120 Ω terminal resistor	
DO Interface		
Channels	16 (Sink)	
Output Type	Open Collector	
Max Load Current	100 mA per channel	
Load Voltage	+5 ~ +30 V _{DC}	
Intra-module Isolation	3750 Vrms	
ESD Protection	4 kV Contact for each channel	
LED		
Round LED	PWR LED, NET LED, MOD LED	
I/O LED	16 LEDs as Digital Output, and 1 LED as terminal resister indicator	
Power		
Input range	Unregulated +10 ~ +30 VDC	
Power Consumption	1.5 W	
Mechanism		
Installation	DIN-Rail	
Dimensions	32.3 mm x 99 mm x 77.5 mm (W x L x H)	
Environment		
Operating Temp.	-25 ~ 75 ℃	
Storage Temp.	-30 ~ 80 ℃	
Humidity	10 ~ 90% RH, non-condensing	

1/2 ICP DAS CO., LTD Website: http://www.icpdas.com Vol. 2021.12

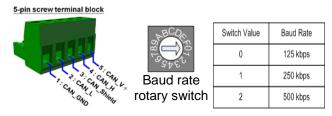
■ Internal I/O Structure



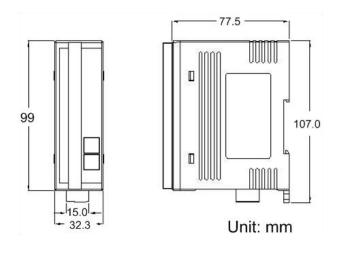
■ I/O Pin & Wire Connection

Output Type	ON State LED ON Readback as 1	OFF State LED OFF Readback as 0
Drive Relay	Relay On	Relay Off
	DO PWR DO X DO DO GND	DO.PWR DO X DO.GND
Resistance Load	DO.PWR DO X DO.GND	DO.PWR

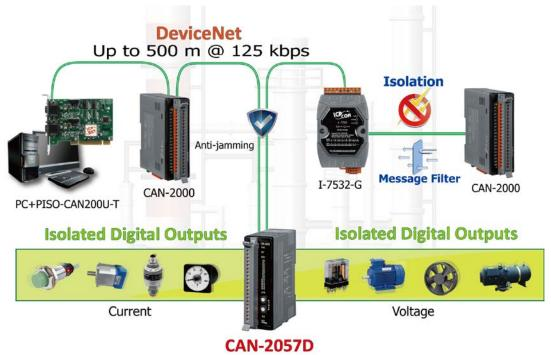
■ CAN Pin & Baud Rate Rotary



■ Dimensions (Units: mm)



Application



Ordering Information

CAN-2057D CR DeviceNet module of 16-channel Isolated Open Collector Digital Output (RoHS)

ICP DAS CO., LTD Website: http://www.icpdas.com Vol. 2021.12 2/2