



PISO-CAN200U-D PISO-CAN200U-T

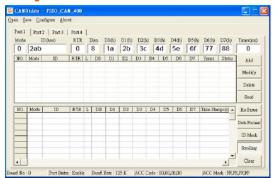
Universal PCI CAN Communication Card

Features Compatible with CAN 2.0 parts A and B Fully compatible with ISO 11898-2 standard Support CAN bard from 10 kbps ~ 1 Mbps 2500 Vrms photo couple isolation on the CAN bus Built-in jumper to select 120 Ω terminal resister 3 kV galvanic isolation 2 independent CAN channels Direct memory mapping to the CAN controller LabView/DASYLab/InduSoft driver

Introduction

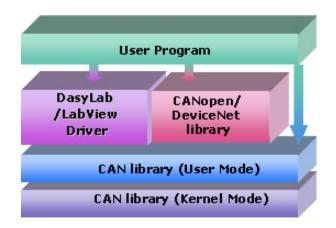
The PISO-CAN200U can represent an economic solution of an active CAN board with universal PCI bus. It has 2 independent CAN bus communication ports with 5-pin screw terminal connector or 9-pin male D-sub connector, and has the ability to cover a wide range of CAN applications. Besides, PISO-CAN200U uses the new CAN controller Phillips SJA1000T and transceiver 82C250, which provide bus arbitration, error detection with auto correction and re-transmission function. It can be installed in both 3.3 V and 5 V PCI slot and supported truly "Plug & play".

■ Utility



- Can be a CAN system monitor tool with CAN cards
- Can test CAN cards
- Send/Receive/Record CAN messages
- Provide cyclic transmission function
- Record the CAN messages with filter ID with time stamp

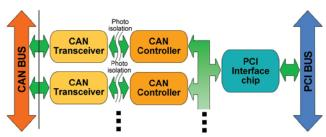
Software Layer



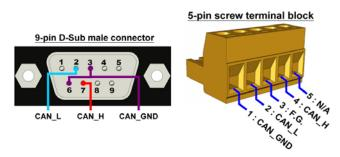
Hardware architecture

Driver support Windows XP/7/8/10, Linux

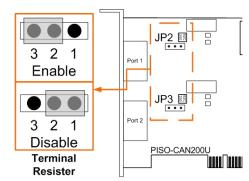
CEIF©



Pin Assignments



■ Terminal Resistor

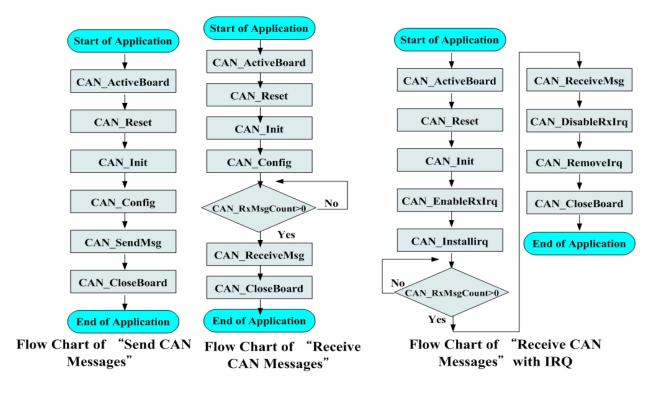


ICP DAS CO., LTD Website: http://www.icpdas.com Vol. 2020.08 1/2

■ Hardware Specifications

Model Name	PISO-CAN200U-D	PISO-CAN200U-T	
Bus Interface			
Туре	Universal PCI, 3.3 V and 5 V, 33 MHz, 32-bit, plug and play		
CAN Interface	•		
Controller	NXP SJA1000T with 16 MHz clock		
Transceiver	NXP 82C250		
Channel number	2		
Connector	9-pin male D-Sub	5-pin screwed terminal block	
Baud Rate (bps)	10 k, 20 k, 50 k, 125 k, 250 k, 500 k, 800 k, 1 M (allow user-defined baud rate)		
Terminal Resistor	Jumper for 120 Ω terminal resistor		
Power			
Power Consumption	250 mA @ 5 V		
Software			
Driver	Windows XP/7/8/10, Linux 2.6.x ~ 5.4.0, LabView, DASYLab, InduSoft		
Library	VB 6.0, VC++ 6.0, BCB 6.0, Delphi 4.0		
Mechanism			
Dimensions	126mm x 22mm x 85mm (W x L x H)		
Environment			
Operating Temp.	-20 ~ +60°C		
Storage Temp.	-40 ~ +70 °C		
Humidity	5 ~ 85% RH, non-condensing	5 ~ 85% RH, non-condensing	

■ Flow Diagram for Applications



■ Ordering Information

PISO-CAN200U-D CR	2-Port Isolated Protection CAN Communication Board with 9-pin D-sub connector (RoHS)	
PISO-CAN200U-T CR	N200U-T CR 2-Port Isolated Protection CAN Communication Board with 5-pin Screw Terminal Connector (RoHS	

ICP DAS CO., LTD Website: http://www.icpdas.com Vol. 2020.08 2/2