



U-7517M-10

OPC UA I/O Module

with 10/20-channels AI and 2-port Ethernet Switch

₱ Features

- Support OPC UA Server / Client and MQTT Client Protocol
- Support RESTful API via HTTP and HTTPS
- Support to Execute OPC UA, MQTT and RESTful API Simultaneously
- Support Scaling For Analog Signal Converting
- Support Logic Function Rule Setting: IF, THEN, ELSE
- Support Schedule: to Execute the Set Rules at a Specific Time.
- Support Event Log: Record the I/O Change for Device Tracking
- Support IoTstar Cloud Management Software.
- Built-in Web Server to Provide the Web User Interface
- I/O Channels: 10/20 x AI
- Dual-port Ethernet Switch for Daisy-Chain Topology
- IEEE 802.3af-compliant Power over Ethernet (PoE)









■ Introduction

U-7517M-10 is a UA I/O module that provides 10/20 analog input. It has a built-in dual-port Ethernet switch to implement daisy-chain topology. The cabling is much easy and can reduce the total cable and switch cost. U-7517M-10 follows IEEE 802.3af (Class 2) compliant Power over Ethernet (PoE) specification. It allows receiving power from PoE enabled network by Ethernet pairs. This feature provides greater flexibility and efficiency to simplify system design, save space, and reduce wirings and power sockets. It provides a Web UI to configure/control/monitor the modules, connections, and I/O status via a web browser. It is easy, fast, and no extra APP needed.

In industrial communication, UA I/O provides OPC UA Server / Client, MQTT Client and RESTful API protocols (can execute all communications at the same time.). Users can choose the networking mode according to their cases. And to transmit the values of the built-in I/O channels to the cloud system or field control system for displaying, analysis or strategy. Support Scaling. Let the analog signal be converted into a more readable value. Support logic function rule setting IF, THEN, ELSE, can set up logical condition/action for I/O and virtual point; Provide schedule function to execute the set rules at a specific time; and support RESTful API function, can read/write I/O and virtual point through HTTP or HTTPS.

Software Specifications

Protocol				
OPC UA Server / Client	 OPC Unified Architecture: 1.02 Core Server Facet Data Access Server Facet Method Server Facet UA-TCP UA-SC UA Binary User Authentication: Anonymous Username/Password X.509 Certificate Security Policy: None Basic128Rsa15 (Sign, Sign & Encrypt) Basic256 (Sign, Sign & Encrypt) Basic256Sha256 (Sign, Sign and Encrypt) Aes128Sha256RsaOaep (Sign, Sign & Encrypt) Aes256Sha256RsaPss (Sign, Sign & Encrypt) Aes256Sha256RsaPss (Sign, Sign & Encrypt) Can Execute with MQTT and RESTful API Communication Simultaneously Max. Session Connections: 3 (Server only)			
MQTT Client	Connect to the MQTT Broker to read or control the I/O channel value by the publish/subscribe messaging mechanism. (MQTT Ver. 3.1.1; TLS Ver. 1.2)			
RESTful API	User can read/write the I/O & Virtual points			

through HTTP and HTTPS.

Function		
Web Interface for Configuration	 The system operation can be performed through the browser without installing software tools. Use AES 256 encryption algorithm to encrypt web page setting data for general communication. HTTPS upgrades the security of web communication. 	
Scaling	Convert the analog signal to a more readable value.Function is only available for modules with AI/O.	
Security	 Infromation Security: Provide HTTPS, Port Binding, Allowlist, ICMP drop functions. Data security: Provide Certificate (X.509), Communication Encryption (SSL/TLS) functions. 	
Rule Setting	 Provide simple logic condition rule setting, let UA I/O do automatic condition judgment and action control, to achieve simple intelligentization. 	
Schedule	• Provide schedule function to execute the set rules at a specific time.	
Event Log	When the I/O value changes, record the current I/O value for easy device tracking in the future.	
IoTstar Setting	• Support loTstar cloud management software developed by ICP DAS.	

ICP DAS CO., LTD Website: http://www.icpdas.com Vol. 2024.02 1/4

■ System Specifications

CPU Module				
CPU	32-bit CPU (400 MHz)			
Watchdog Timer	Module, Communication (Programmable)			
Isolation				
2-way Isolation	I/O: 2500 VDC			
EMS Protection				
ESD (IEC 61000-4-2)	±4 kV Contact for each terminal ±8 kV Air for random point			
EFT (IEC 61000-4-4)	±2 kV for Power Line			
Surge (IEC 61000-4-5)	±2 kV for Power Line			
LED Indicators				
Status	Run, Ethernet, I/O			
Ethernet				
Ports	2 x RJ-45, 10/100 Base-TX, Swtich Ports			
PoE	Yes			
LAN bypass	Yes			
Security	ID, Password and IP Filter			
Power				
Reverse Polarity Protection	Yes			
Consumption	3.8 W			
Powered from PoE	IEEE 802.3af, Class2			
Powered from Terminal Block	+12 ~ +48 VDC			
Mechanical				
Dimensions (mm)	97 x 120 x 47 (W x L x H)			
Installation	DIN-Rail mounting			
Environment				
Operating Temperature	-25 °C ~ +75 °C			
Storage Temperature	-30 °C ~ +80 °C			
Humidity	10 ~ 90% RH, Non-condensing			

■ I/O Specifications

Analog Input	
Channels	10 differential or 20 single-ended
	(Note1), software selectable
Type	Voltage, Current
	± 150 mV, ± 500 mV, ± 1 V, ± 5 V,
Range	±10 V, ±20 mA, 0 to 20 mA, 4 to 20
	mA (Jumper Selectable)
Resolution	16-bit
Accuracy	Normal Mode: ±0.1%
Accuracy	Fast Mode: ±0.5% or better
	Normal Mode: 10 samples/second
Sampling Rate	(Total)
	Fast Mode: 50 samples/second
	(Total)
	Voltage: 2 M Ω (Differential), 1 M Ω
Input Impedance	(Single-ended) Current: 125Ω
Common Mode Rejection	86 dB (min.)
Normal Mode Rejection	100 dB
Common Voltage Protection	±200 VDC
Overvoltage Protection	Differential: 240 Vrms
Overvoitage i rotection	Single-ended: 150 Vrms
Overcurrent Protection	50 mA at 110 VDC (max.)
Individual Channel	Yes
Configuration	
Open Wire Detection	For 4 ~ 20 mA only
Zero Drift	±20 μV/°C
Span Drift	±25 ppm/°C
Isolation	±400 VDC, Virtual Channel to
130/40/1	Channel Isolation

ICP DAS CO., LTD Website: http://www.icpdas.com Vol. 2024.02 2/4

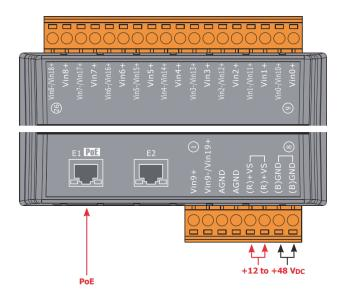


Wire Connections

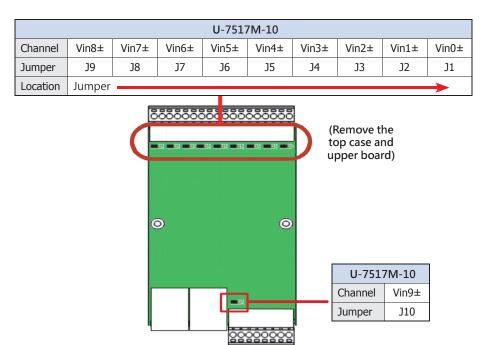
Voltage Input (Differential Mode) JUMPER • Default Vinx+ Vinx-Voltage Input (Single-ended Mode) **JUMPER** • Default Vinx+ AGND **Current Input** JUMPER Vinx+ •

Vinx-

■ Pin Assignments

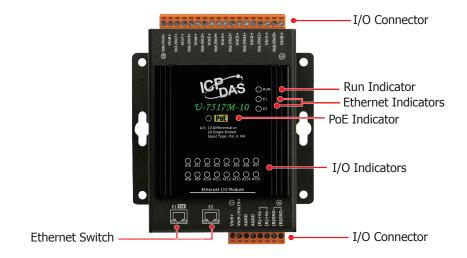


■ Jumper Location

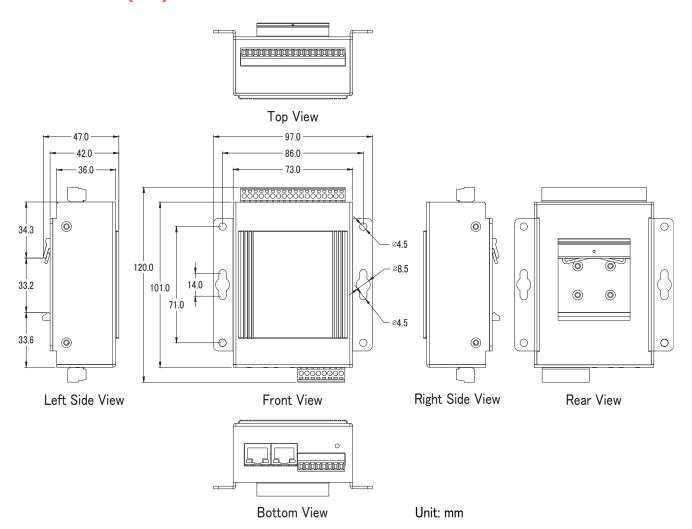


3/4 ICP DAS CO., LTD Website: http://www.icpdas.com Vol. 2024.02

Appearance



■ Dimensions (mm)



■ Ordering Information

U-7517M-10 CR OPC UA I/O Module with 10/20-channels AI and 2-port Ethernet Switch. (RoHS)

ICP DAS CO., LTD Website: http://www.icpdas.com Vol. 2024.02 4/4