



U-7502M

OPC UA I/O Module

with 3-channels AI, 6-channels DI, 3-channels relay outputs and 2-port Ethernet Switch

■ Features

- Support OPC UA Server / Client and MQTT Client Protocol
- Support RESTful API via HTTP and HTTPS
- Support to Execute OPC UA, MQTT and RESTful API Simultaneously
- Support Scaling For Analog Signal Converting
- Support Logic Function Rule Setting: IF, THEN, ELSE
- Support Schedule: to Execute the Set Rules at a Specific Time.
- Support Event Log: Record the I/O Change for Device Tracking
- Support IoTstar Cloud Management Software.
- Built-in Web Server to Provide the Web User Interface
- I/O Channels: 3 x AI, 6 x DI and 3 x relay outputs
- Dual-port Ethernet Switch for Daisy-Chain Topology
- IEEE 802.3af-compliant Power over Ethernet (PoE)









■ Introduction

U-7502M is a UA I/O module that provides 3 analog input, 6 digital input, and 3 relay output channels. It has a built-in dual-port Ethernet switch to implement daisy-chain topology. The cabling is much easy and can reduce the total cable and switch cost. It follows IEEE 802.3af (Class 2) compliant Power over Ethernet (PoE) specification. It allows receiving power from PoE enabled network by Ethernet pairs. This feature provides greater flexibility and efficiency to simplify system design, save space, and reduce wirings and power sockets. It provides a Web UI to configure/control/monitor the modules, connections, and I/O status via a web browser. It is easy, fast, and no extra APP needed.

In industrial communication, UA I/O provides OPC UA Server / Client, MQTT Client and RESTful API protocols (can execute all communications at the same time.). Users can choose the networking mode according to their cases. And to transmit the values of the built-in I/O channels to the cloud system or field control system for displaying, analysis or strategy. Support Scaling. Let the analog signal be converted into a more readable value. Support logic function rule setting IF, THEN, ELSE, can set up logical condition/action for I/O and virtual point; Provide schedule function to execute the set rules at a specific time; and support RESTful API function, can read/write I/O and virtual point through HTTP or HTTPS.

■ Software Specifications

Protocol		
OPC UA Server / Client	 OPC Unified Architecture: 1.02 Core Server Facet Data Access Server Facet Method Server Facet UA-TCP UA-SC UA Binary User Authentication: Anonymous Username/Password X.509 Certificate Security Policy: None Basic128Rsa15 (Sign, Sign & Encrypt) Basic256 (Sign, Sign & Encrypt) Basic256Sha256 (Sign, Sign and Encrypt) Aes128Sha256RsaOaep (Sign, Sign & Encrypt) Aes256Sha256RsaPss (Sign, Sign & Encrypt) Aes256Sha256RsaPss (Sign, Sign & Encrypt) Can Execute with MQTT and RESTful API Communication Simultaneously Max. Session Connections: 3 (Server only)	
MQTT Client	Connect to the MQTT Broker to read or control the I/O channel value by the publish/subscribe messaging mechanism. (MQTT Ver. 3.1.1; TLS Ver. 1.2)	
RESTful API	User can read/write the I/O & Virtual points through HTTP and HTTPS.	

Function		
Web Interface for Configuration	 The system operation can be performed through the browser without installing software tools. Use AES 256 encryption algorithm to encrypt web page setting data for general communication. HTTPS upgrades the security of web communication. 	
Scaling	Convert the analog signal to a more readable value.Function is only available for modules with AI/O.	
Security	 Infromation Security: Provide HTTPS, Port Binding, Allowlist, ICMP drop functions. Data security: Provide Certificate (X.509), Communication Encryption (SSL/TLS) functions. 	
Rule Setting	 Provide simple logic condition rule setting, let UA I/O do automatic condition judgment and action control, to achieve simple intelligentization. 	
Schedule	• Provide schedule function to execute the set rules at a specific time.	
Event Log	• When the I/O value changes, record the current I/O value for easy device tracking in the future.	
IoTstar Setting	• Support loTstar cloud management software developed by ICP DAS.	

ICP DAS CO., LTD Website: http://www.icpdas.com Vol. 2024.02 1/4

■ System Specifications

= 575tem Speen				
CPU Module				
СРИ	32-bit CPU (400 MHz)			
Watchdog Timer	Module, Communication(Programmable)			
Isolation				
2-way Isolation	I/O: 2500 VDC			
EMS Protection				
ESD (IEC 61000-4-2)	±4 kV Contact for each terminal ±8 kV Air for random point			
EFT (IEC 61000-4-4)	±2 kV for Power Line			
Surge (IEC 61000-4-5)	±2 kV for Power Line			
LED Indicators				
Status	Run, Ethernet, I/O			
Ethernet				
Ports	2 x RJ-45, 10/100 Base-TX, Swtich Ports			
PoE	Yes			
LAN bypass	Yes			
Security	ID, Password and IP Filter			

Power		
Reverse Polarity Protection	Yes	
Consumption	4.1 W	
Powered from PoE	IEEE 802.3af, Class2	
Powered from Terminal Block	+12 to +48 VDC	
Mechanical		
Dimensions (mm)	97 x 120 x 47 (W x L x H)	
Installation	DIN-Rail mounting	
Environment		
Operating Temperature	-25 °C ~ +75 °C	
Storage Temperature	-30 °C ~ +80 °C	
Humidity	10 ~ 90% RH, Non-condensing	

■ I/O Specifications

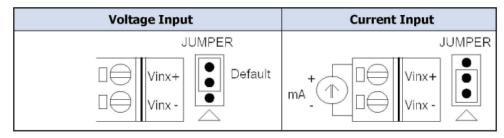
Analog Input		
Channels	3 (Differential)	
Туре	Voltage, Current	
Range	±150 mV, ±500 mV, ±1 V, ±5 V, ±10 V 0 to 20 mA, ±20 mA, 4 to 20 mA(Jumper Selectable)	
Resolution	16-bit	
Accuracy	Normal Mode: ±0.1% Fast Mode: ±0.5% or better	
Sampling Rate	Normal Mode: 10 samples/second (Total) Fast Mode: 50 samples/second (Total)	
Input Impedance	Voltage: 2 M Ω Current: 125 Ω	
Common Mode Rejection	86 dB (min.)	
Normal Mode Rejection	100 dB	
Overvoltage Protection	240 Vrms	
Overcurrent Protection	50 mA at 110 VDC (max.)	
Individual Channel Configuration	Yes	
Open Wire Detection	Yes	
Zero Drift	±20 μV/°C	
Span Drift	±25 ppm/°C	
Isolation	±400 VDC, Virtual Channel to Channel Isolation	

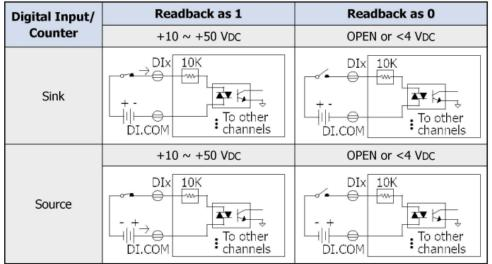
Digital Input/Counter			
Channels	6		
Туре	Wet Contact		
Sink/Source (NPN/PNP)	Sink/Source		
ON Voltage Level	+10 ~ +50 VDC		
OFF Voltage Level	+4 VDC (max.)		
Max. Counts	4,294,967,295 (32-bit)		
Frequency	100 Hz		
Min. Pulse Width	5 ms		
Input Impedance	10 kΩ, 0.5W		
Overvoltage Protection	+70 VDC		
Digital Output			
Load Current	5.0 A/channel at 25°C		
Relay Output			
Channels	3		
Туре	Power Relay, Form A (SPST N.O.)		
Contact Rating	5 A @ 250 VAC/24 VDC (Resistive Load)		
Operate Time	6 ms (Typical)		
Release Time	3 ms (Typical)		
Electrical Endurance	10^5 ops.		
Mechanical Endurance	2 × 10^7 ops.		
Power on Value	Programmable		
Safe Value	Programmable		

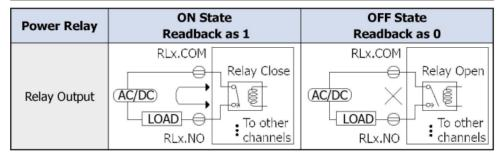
ICP DAS CO., LTD Website: http://www.icpdas.com Vol. 2024.02 2/4



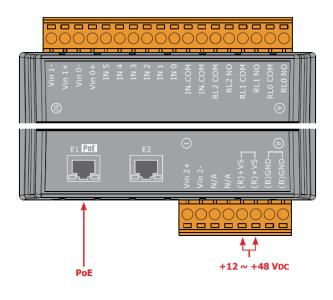
■ Wire Connections



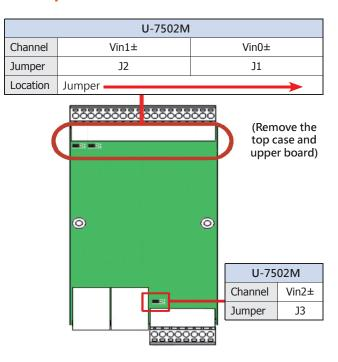




■ Pin Assignments

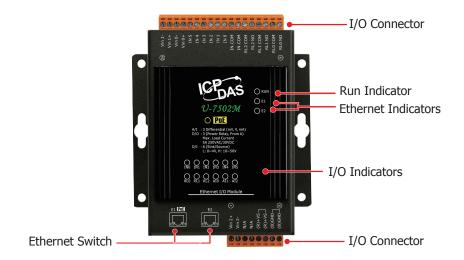


■ Jumper Location

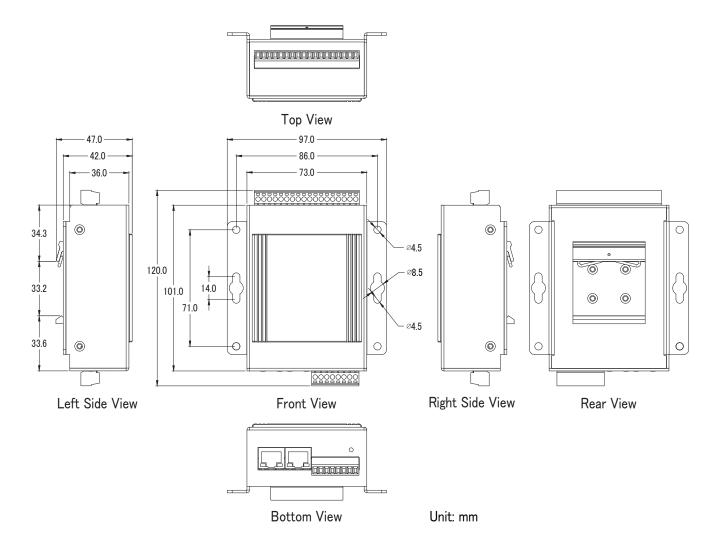


ICP DAS CO., LTD Website: http://www.icpdas.com Vol. 2024.02 3/4

Appearance



■ Dimensions (mm)



Ordering Information

U-7502M CR OPC UA I/O Module with 3-channels AI, 6-channels DI, 3-channels relay outputs and 2-port Ethernet Switch. (RoHS)

ICP DAS CO., LTD Website: http://www.icpdas.com Vol. 2024.02 4/4