

#### Introduction

The CL-200-WF is an IAQ (Indoor Air Quality) monitoring module that includes Wi-Fi, Ethernet and RS-485 interfaces, It provides a WLAN connection which complies with the IEEE802.11b/g/n standards. With the popularity of 802.11 network infrastructure, the modules provide an easy method of incorporating wireless connectivity into monitoring and control systems. The CL-200-WF series of Data Logger devices can be used to record PM2.5, CO, CO2, Temperature, Humidity and Dew Point information, including date and time stamps, and are able to store up to 450,000 downloadable records.

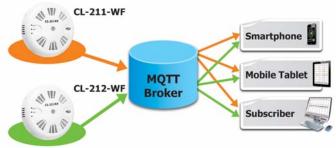
Real-time data can be accessed from the CL-200-WF Data Logger from anywhere and at any time using the free Windows software, the iOS App or the Android App, as long as they are connected to the same local network as the Data Logger.

Support is provided for popular industrial protocols such as DCON, Modbus RTU, and Modbus TCP. For Ethernet interface, it also supports the emerging machineto-machine (M2M)/)IoT (Internet of Things) connectivity protocol – MQTT. The CL-200-WF Data Logger can be connected via widely used communication interfaces including RS-485, Ethernet, PoE and Wi-Fi, meaning that the device can be easily integrated into existing HMI or SCADA systems, and is easily maintained in a distributed control system.

Support for the MQTT protocol for IoT Applications

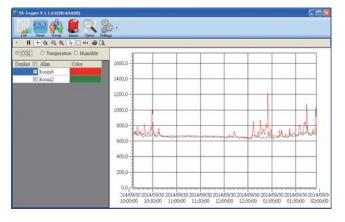
#### (Ethernet Interface Only)

The MQTT protocol is designed for the efficient exchange of real-time data between a sensor and a mobile device. It operates via TCP/IP and is in widest use today in "machine-to-machine" (M2M) and "Internet of Things" applications.



#### Simple and Powerful DL-300 Utility

The DL300 Utility can be used to configure the modules, monitor real-time data, group DL-300 modules so that the status of distribution groups can be viewed and managed. The utility also allows the log data to be downloaded and exported to a .CSV file that can then be imported into any industry-standard software or spread sheet for analysis.



#### Get Real-time Data Anywhere and Anytime

Real-time data from the CL-200-WF data logger can be accessed from anywhere and at any time using the DL300 Utility, the iOS or Android App, or via a regular web browser, as long as they are connected to the same local network as the data logger.



Real-time data from the CL-200-WF series can be accessed from anywhere and at any time using the WF-IIOT-Utility



**iOS APP QR CODE** 



Name DL-303-WF	Allas EtherIO	DHCP	IP 10.1.0.87	Mask 255.255.0.0	Gate MAC 10.1.0 00:0d:el	0.92:01:05	Version B4.3	Net ID	Mod 502
DL 303 WF Firm	waar(0B43)								X
Configure	tion AI	Alarm	DO	Host WDT	Data Logger	System	Event Log	Abor	at
Wi-Fi Mode SSID Encryption		Station		Y	Wi-Fi Channel			~	
		DL-303-	WF						
		Open		~	Password				
Modbus TCP Port		502	502						
DHCP S	IVer	On		-	Stert IP	192	2.168.255.2		
IP Address Type		DHCP			Static IP		192.168.255.1		
					Subnet Mesk	255	5.255.0.0		
					Geteway	192	2.168 255 25	4	
					 [		dule Configuratio		1

## System Specifications

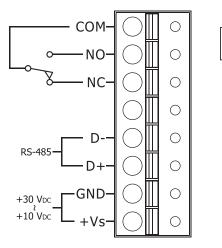
Model		CL-210-WF	CL-211-WF	CL-212-WF	CL-213-WF		
System							
PM2.5 Alarm			Y	es			
CO Alarm		-	Yes	-	Yes		
CO2 Alarm			-	Yes	Yes		
RH/Temperature Alarm		Yes					
Real Time Clock		Yes					
Data Logger		Yes, up to 450,000 records					
Relay Output		Form A×1, SPST 30 VDC @ 16 A or 250 VAC @ 16 A					
Communicati	on						
RS-485 Port			Baud Rate = 120	00 ~ 115200 bps			
Ethernet Port		10/100 Base-TX, 8-Pin RJ-45 x1 (Auto-negotiating, Auto-MDI/MDIX, LED indicators)					
Security		IP filter (whitelist) and Password (web)					
Protocol		Modbus/RTU(RS-485), Modbus TCP(Ethernet, Wi-Fi) and MQTT(Ethernet)					
Dual Watchdog		Yes, Module (2.3 seconds), Communication (Programmable)					
Wi-Fi Interfac	ce						
Antenna		Antenna = 1 dBi (PCB Antenna)					
Output Power		18 dBm @ 1 DSSS, 14.5 dBm @ 54 OFDM					
Receive Sensitivity		-95.7 dBm @ 1 DSSS, -74.0 dBm @ 54 OFDM					
Standard Supported		IEEE 802.11 b/g/n					
Wireless Mode		Infrastructure & Limited AP					
Encryption		WEP, WPA and WPA2					
Transmission Range		50 meters (LOS)					
Electrical							
Powered from Terminal Block			+12 to -	+48 VDC			
Power	Non-PoE	2.7 W (Max.)	2.8 W (Max.)	2.9 W (Max.)	2.9 W (Max.)		
Consumption	PoE	2.8 W (Max.)	2.9 W (Max.)	3.0 W (Max.)	3.0 W (Max.)		
Mechanical							
Installation		Ceiling Mounting/Wall Mounting					
Protection Class		IP20					
Dimensions (D x H)		Ø 150 mm x 53 mm					
Environment							
Operating Temp			0 to +50°C				
Storage Temper	rature		-30 to	+75°C			
Humidity		10 to 90% RH, Non-condensing					

# I/O Specifications

Model	CL-210-WF	CL-211-WF	CL-212-WF	CL-213-WF		
PM2.5 Measurement			1			
Range		0 ~ 400 µg/m3				
Resolution		1µg	1µg/m3			
Response Time		<= 1	min.			
CO Measurement						
Range	-	0 to 1000 ppm (Electrochemical)	-	0 to 1000 ppm (Electrochemical)		
Resolution	-	1 ppm	-	1 ppm		
Accuracy	-	±5% of measured value	-	±5% of measured value		
Response Time	-	30 seconds	-	30 seconds		
Warm-up Time	-	300 seconds	-	300 seconds		
CO2 Measurement						
Range		-	0 to 9999 p	opm (NDIR)		
Resolution	-		1 ppm			
Accuracy	-		±40 ppm ±3% of measured value			
Response Time		-	120 se	econds		
Warm-up Time		-	5 mi	nutes		
Temperature Measurement						
Range		-10 to	+50°C			
Resolution	0.1°C					
Accuracy	±0.6°C					
Relative Humidity Measurement						
Range	0 to 100% RH, Non-condensing					
Resolution	0.1% RH, Non-condensing					
Accuracy	±5% RH, Non-condensing					
Dew Point						
Range		Calculated using temperat	ture and relative humidity			
Resolution		0.1	٥C			

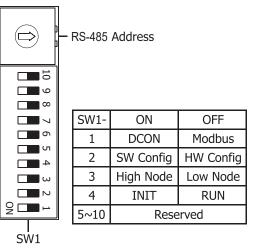


#### **Pin Assignments & WireConnections**

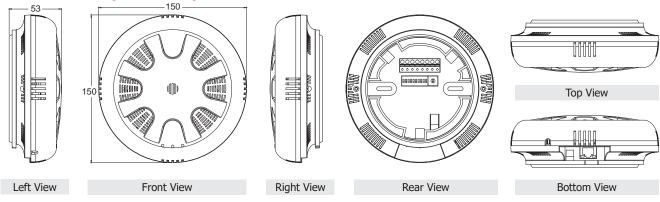


# E1 POE

### DIP Switch Settings




#### Dimensions (Units: mm)



## Installation

#### Ceiling Mounting



## Replaceable Filter Patch:


CL-21x Series offers a replaceable filter patch on the back of the hood filter. This mechanism makes users to replace only the filter patch rather than uninstall all devices.





Filter Patch FLT-C001

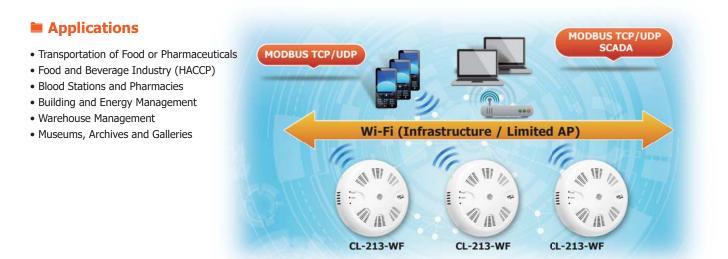
**Wall Mounting** (+ External Wall Box EWB-C150)



CL-2xx-E + RJ45 Cable:

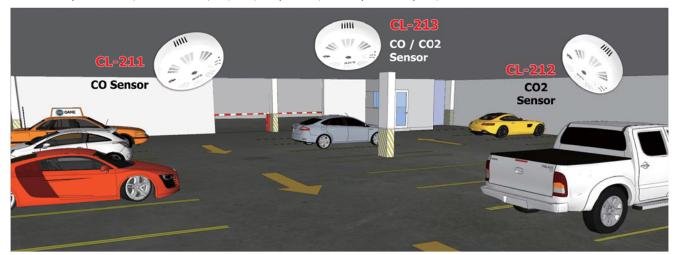
CL-2xx-E (Ethernet Type) are with optional angle-bent RJ45 cable to smoothly install the Ethernet plug in the hole of the ceiling-mounted.





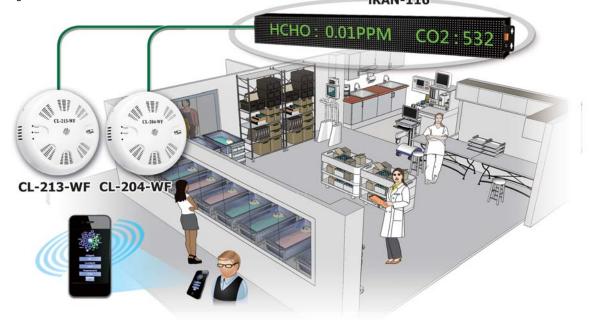
#### Indoor or Underground Parking Lot Automatic Monitoring Solution

The air quality automation system for indoor or underground parking lot can use the CL-200-WF series modules to monitor the health and safety information, such as PM2.5, CO, CO2, temperature, humidity and dew point, and more...



#### Preschool Air Quality Monitoring

Indoor air quality is a key matter for children in preschool. ICP DAS provide a solution toward this environment include CL-213-E, CL-204-E modules to monitor the fumes and Particle Matters such as PM1, PM2.5, PM10, CO, CO2, HCHO, TVOC, and etc. Combine with ICP DAS iKAN series LED monitors, teachers in the preschool can easily check the real-time Air Quality Index. Furthermore, diversity of SCADA software is also compatible with these monitoring modules and can upload received data into remote database. Teachers can use their mobile App to remotely check the AQI or other fumes data to make sure that the Air Quality is always in the safety range. **iKAN-116** 





# Ordering Information

CL-210-WF CR	Remote PM2.5/Temperature/Humidity/Dew Point Data Logger with Ethernet/RS-485/Wi-Fi Interfaces and PoE (RoHS)
CL-211-WF CR	Remote PM2.5/CO/Temperature/Humidity/Dew Point Data Logger with Ethernet/RS-485/Wi-Fi Interfaces and PoE (RoHS)
CL-212-WF CR	Remote PM2.5/CO2/Temperature/Humidity/Dew Point Data Logger with Ethernet/RS-485/Wi-Fi Interfaces and PoE (RoHS)
CL-213-WF CR	Remote PM2.5/CO/CO2/Temperature/Humidity/Dew Point Data Logger with Ethernet/RS-485/Wi-Fi Interfaces and PoE (RoHS)

## Accessories

EWB-C150	External Wall Box for the CL-200 series
CA-RJ45-04	RJ45 Cable, Male-Female, 30cm (90°)
FLT-C001	Replaceable Filter Patch