PISO-PS200 Function Reference

(Version 3.1)



Warranty

All products manufactured by ICPDAS Inc. are warranted against defective materials for a period of one year from the date of delivery to the original purchaser.

Warning

ICPDAS Inc. assumes no liability for damages consequent to the use of this product. ICPDAS Inc. reserves the right to change this manual at any time without notice. The information furnished by ICPDAS Inc. is believed to be accurate and reliable. However, no responsibility is assumed by ICPDAS Inc. for its use, or for any infringements of patents or other rights of third parties resulting from its use.

Trademark

The names used for identification only maybe registered trademarks of their respective companies.

License

The user can use, modify and backup this software on a single machine. The user may not reproduce, transfer or distribute this software, or any copy, in whole or in part.

Contents

INTRODU	JCTION	6
SYSTEM I	INITIALIZATION	8
2.1	OPERATING-SYSTEM CONFIGURATION	8
2.1.1	ps200_scan	8
2.1.2	ps200_get_cardinfo	10
2.1.3	ps200_open	11
2.1.4	ps200_close	12
2.1.5	ps200_reset	13
2.1.6	ps200_open_all	14
2.1.7	ps200_close_all	15
2.1.8	ps200_reset_all	16
2.2	HARDWARE CONFIGURATION (REQUIRED)	17
2.2.1	ps200_set_pls_cfg	17
2.2.2	ps200_set_enc_cfg	19
2.2.3	ps200_set_limit	20
2.3	HARDWARE CONFIGURATION (OPTIONAL)	21
2.3.1	ps200_set_range	21
2.3.2	ps200_get_range_settings	23
2.3.3	ps200_set_inp	24
2.3.4	ps200_set_alarm	25
2.3.5	ps200_set_filter	26
2.3.6	ps200_set_softlimit	28
2.3.7	ps200_load_config	30
2.3.8	ps200_servo_on	31
2.3.9	ps200_set_out0	32
AUTOMA'	TIC HOME SEARCH	33
3.1	ps200_set_home_cfg	34
3.2	ps200_home_start	
	DENT MOVING FUNCTIONS	
4.1	ps200_velocity_move	
4.1 4.2	ps200_const_moveps200_const_move	
4.2	ps200_const_moveall	
4.5 4.4	ps200_t_move	
4.4	ρο <u>400_i_move</u>	43

4.5	5 ps200_t_moveall	45
4.6	6 ps200_s_move	47
4.7	7 ps200_s_moveall	49
INTERI	POLATION MOVING FUNCTIONS	51
5.1	Individual Interpolation Moving	51
5.1	1.1 ps200_t_line2_move	51
5.1	1.2 ps200_s_line2_move	54
5.1	1.3 ps200_t_arc2_move	56
5.2	CONTINUOUS INTERPOLATION MOVING	60
5.2	2.1 ps200_conti_interp_begin	62
5.2	2.2 ps200_conti_interp_next_ready	64
5.2	2.3 ps200_conti_line2_move	65
5.2	2.4 ps200_conti_arc2_move	67
5.2	2.5 ps200_conti_interp_end	69
OTHER	R MOTION FUNCTIONS	70
6.1	ps200_stop_move	70
6.2	ps200_stop_move_all	72
6.3	ps200_drv_hold	73
6.4	ps200_drv_start	74
ADVAN	NCED MOTION CONFIGURATIONS	75
7.1	ps200_set_vring	75
7.2	ps200_set_mpg	77
7.3	ps200_set_int_factor	79
7.4	ps200_int_event_config	81
MISCE	ELLANEOUS FUNCTIONS	82
8.1	ps200_t_change_v	82
8.2	ps200_t_set_avtri	84
8.3	ps200_change_p	85
8.4	ps200_set_cmdcounter	86
8.5	ps200_set_position	87
STATUS	S	88
9.1	ps200_motion_done	88
9.2	ps200_get_cmdcounter	90
9.3	ps200_get_position	91
9.4	ps200_get_speed	92

9.5	ps200_get_acc	93
9.6	ps200_get_mdi_status	94
9.7	ps200_get_in3	95
9.8	ps200_get_int_status	96
9.9	ps200_get_error_status	97
FRNET I	I/O EXTENSION	98
10.1	ps200_scan_FRnet_DI	98
10.2	ps200_reset_FRnet	100
10.3	ps200_config_FRnet	101
10.4	ps200_get_FRnet_DI	102
10.5	ps200_set_FRnet_DO	104
ERROR	R CODE	106

CHAPTER 1

Introduction

This software package is dedicated to PISO-PS200 pulse-based motion controller. It includes the WDM (Windows Driver Model) driver and ANSI-C Library for Windows 2000 and Windows XP. The changes between the Version 3.1 and the older version are:

- ♦ The function-names are changed.
- ♦ The driver is re-designed to embed all Motion-control in OS kernel.
- ♦ The routines are re-defined and the simpler programming follow-chart (refer to the figure 1).

One unique Card ID will be referred by every function in Library. This Card ID is configured with on-board Dip-Switch, and helps to identify multiple PISO-PS200 cards in your system. In other words, you no longer worry about the order that Operating System scans your cards; the only thing you must take care is the correct connections between terminal-boards and PISO-PS200 cards.

There are samples that are provided for Microsoft® Visual Studio 6.0 (VC and VB) and Borland® BCB 6.0 to demonstrate the functions of PISO-PS200 Library. Some samples need the Generic-type terminal-board (DN-8237) to connect external sensor, output pulse and encoder-input.

This documentation provides the detailed information of PISO-PS200 APIs, including the function-decelerations, definitions of both parameters and return codes. The APIs will be cataloged and described in the following chapters:

- CHAPTER 2 System Initialization
- CHAPTER 3 Automatic Home Search
- CHAPTER 4 Independent Moving Functions
- CHAPTER 5 Interpolation Moving Functions
- CHAPTER 6 Other Motion Functions
- CHAPTER 7 Advanced Motion Configurations
- CHAPTER 8 Miscellaneous Functions
- CHAPTER 9 Status

● CHAPTER 10 – FRnet I/O extension

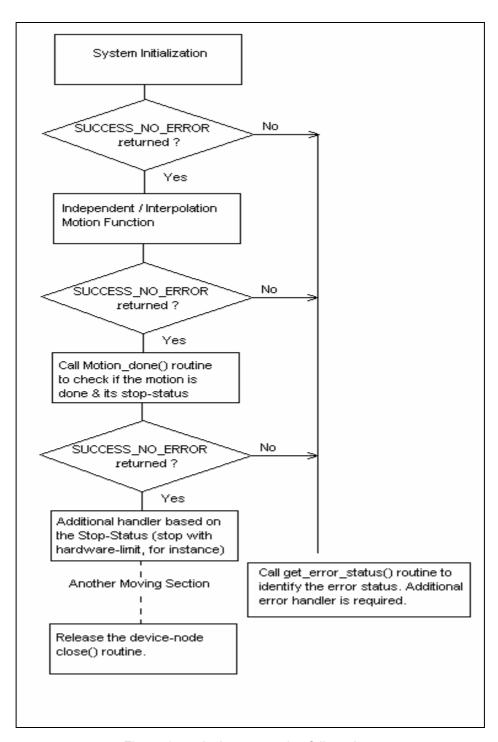


Figure 1 - typical programming follow-chart

CHAPTER 2

System Initialization

2.1 Operating-System Configuration

The functions in this chapter provide the interface to Operating-System. By calling these functions, your applications can sane all PISO-PS200 cards that are active in your system, and get the specific Card-IDs configured with the on-board Dip-Switch. Open the card and access the internal Motion-Control ASIC with the other functions in PISO-PS200 Library.

2.1.1 ps200_scan

VC6 / BCB6

short ps200_scan(short* pCardNum, BYTE* pAvailCards = NULL)

VB6

ps200 scan(ByRef pCardNum As Interger, pAvailCards As Byte = 0) As Integer

Description:

This function scans all active PISO-PS200 cards in your system. The pCardNum saves the numbers of active PISO-PS200 cards. The optional user-provided Array, pAvailCards, indicates the presence of active PISO-PS200 card. (1: present, 0: absent)

Parameters:

pCardNum: The pointer to the memory that stores the numbers of active PISO-PS200 cards.

pAvailCard: The address of user-provided *BYTE*-Array. Based on the Card ID, each element indicates the presence of active PISO-PS200 card. The user must prepare one *BYTE*-Array with *PS200_MaxCards* elements.

For instance, there are three active PISO-PS200 cards with Card ID 3, 5 and 7. The

content of pAvailCard Array will be { 0, 0, 0, 1, 0, 1, 0, 1, 0, 0, 0, 0, 0, 0, 0, 0 }

Return Code:

SUCCESS_NO_ERROR: The function returns successfully.

ERROR_NO_CARD_FOUND: There is no active card available in your system.

ERROR_CARD_ID_DUPLICATED: There are multiple cards are assigned the same Card ID, please check the settings of on-board Dip-Switch.

ERROR_ACCESS_VIOLATION_DATA_COPY: Some system exception occurs while copying memory, please check the pointer-type parameter you assign to this function.

2.1.2 ps200_get_cardinfo

VC6 / BCB6

short ps200_get_cardinfo(int ScannedIndex, BYTE* pCardID)

VB6

ps200_get_cardinfo(ByVal ScannedIndex As Interger, ByRef pCardID As Byte) As Integer

Description:

This function returns the Card ID based on the scanned-index. This routine will get the Card ID configured with on-board Dip-Switch.

Parameters:

ScannedIndex: The index that the active PISO-PS200 card is scanned. This index begins from 0, and is less than the active PISO-PS200 cards.

pCardID: The pointer to the memory that stores the specific Card ID.

Return Code:

SUCCESS_NO_ERROR: The function returns successfully.

ERROR NO CARD FOUND: There is no active card available in your system.

ERROR_INVALID_SCANNED_INDEX: Indicates the ScannedIndex is not less than the numbers of active PISO-PS200 cards.

ERROR_ACCESS_VIOLATION_DATA_COPY: Some system exception occurs while copying memory, please check the pointer-type parameter you assign to this function.

2.1.3 ps200_open

VC6 / BCB6

short ps200_open(BYTE bCardID)

VB₆

ps200_open(ByVal bCardID As Byte) As Integer

Description:

This function opens the device node of PISO-PS200 based on the specific Card ID. If this function returns successfully, the process that calls this function owns the device until ps200_close() is called. The device node of PISO-PS200 is ought to be owned before accessing the Motion-Control ASIC with the other functions. It's recommended to call ps200_scan() and ps200_get_cardinfo() to get the Card ID.

Parameters:

bCardID: The specific Card ID that is configured with the on-board Dip-Switch.

Return Code:

SUCCESS NO ERROR: The function returns successfully.

ERROR_INVALID_CARD_ID: There is no active PISO-PS200 card configured with bCardID, or the given Card ID is invalid (for instance, Card ID is assigned to 254).

ERROR_IOCTL_FAILED: Cannot get the settings of *Range* register, please call GetLastError() for further system information.

ERROR_DEVICE_OPEN: Fail to open the device-node of PISO-PS200. Please make sure no other process owns that PISO-PS200 card.

ERROR_MEMORY_MAP: Indicates the Memory-Mapping is failed, please check the event logs in Event Viewer.

2.1.4 ps200_close

VC6 / BCB6

short ps200_close(BYTE bCardID)

VB6

ps200_close(ByVal bCardID As Byte) As Integer

Description:

This function closes the device node of PISO-PS200 based on the specific Card ID. After calling this function, the PISO-PS200 card will be released, and other process can open it.

Parameters:

bCardID: The specific Card ID that is configured with the on-board Dip-Switch.

Return Code:

SUCCESS_NO_ERROR: The function returns successfully.

ERROR_INVALID_CARD_ID: There is no opened PISO-PS200 card with assigned Card ID, or the given Card ID is invalid (for instance, Card ID is assigned to 254).

ERROR DEVICE CLOSE: Fail to close the device-node of PISO-PS200.

ERROR_MEMORY_UNMAP: Indicates the Memory-Un-mapping is failed, please check the event longs in Event Viewer.

2.1.5 ps200_reset

VC6 / BCB6

short ps200_reset(BYTE bCardID)

VB6

ps200_reset(ByVal bCardID As Byte) As Integer

Description:

This function re-sets the internal Motion-Control ASIC and re-configures the basic registers with default value. After calling this function, all configuration set before will be ignored. This function terminates the current motion, too.

Parameters:

bCardID: The specific Card ID that is configured with the on-board Dip-Switch.

Return Code:

SUCCESS_NO_ERROR: The function returns successfully.

ERROR_INVALID_CARD_ID: There is no opened PISO-PS200 card with assigned Card ID, or the given Card ID is invalid (for instance, Card ID is assigned to 254).

ERROR_CARD_RESET: Cannot reset the Motion-Control ASIC, please call GetLastError() for further system information.

2.1.6 ps200_open_all

VC6 / BCB6

short ps200_open_all(void)

VB6

ps200_open_all() As Integer

Description:

This function opens the all active PISO-PS200 cards. If this function returns successfully, the process that calls this function owns all devices until ps200_close_all() is called.

Parameters:

None

Return Code:

SUCCESS_NO_ERROR: The function returns successfully.

ERROR_IOCTL_FAILED: Cannot get the settings of *Range* register, please call GetLastError() for further system information.

ERROR_DEVICE_OPEN: Fail to open the device-node of PISO-PS200. Please make sure no other process occupies that PISO-PS200 card.

ERROR_MEMORY_MAP: Indicates the Memory-Mapping is failed, please check the event logs in Event Viewer.

2.1.7 ps200_close_all

VC6 / BCB6

short ps200_close_all(void)

VB6

ps200_close_all() As Integer

Description:

This function closes all opened PISO-PS200 cards. After calling this function, the all PISO-PS200 cards will be released, and other process can open them.

Parameters:

None

Return Code:

SUCCESS_NO_ERROR: The function returns successfully.

ERROR_DEVICE_CLOSE: Fail to close the device-node of PISO-PS200.

ERROR_MEMORY_UNMAP: Indicates the Memory-Un-mapping is failed, please check the event longs in Event Viewer.

2.1.8 ps200_reset_all

VC6 / BCB6

short ps200_reset_all(void)

VB6

ps200_reset_all() As Integer

Description:

This function re-sets the internal Motion-Control ASIC of all active PISO-PS200 cards and re-configures the basic registers with default value. After calling this function, all configuration set before will be ignored. This function terminates the current motion of all active PISO-PS200 cards, too.

Parameters:

None

Return Code:

SUCCESS_NO_ERROR: The function returns successfully.

ERROR_CARD_RESET: Cannot reset the Motion-Control ASIC, please call GetLastError() for further system information.

2.2 Hardware Configuration (required)

After the driver is loaded, the pre-defined configurations are assigned to the relative registers of Motion-Control ASIC. The functions in this chapter configure/change the default-settings and polarities of output-pulse, input-encoder and hardware-limit sensors.

2.2.1 ps200_set_pls_cfg

VC6 / BCB6

short ps200_set_pls_cfg(BYTE bCardID, WORD wAxis, WORD wPulseMode, WORD wPulseLogic, WORD wDirectionLogic)

VB6

ps200_set_pls_cfg(ByVal bCardID As Byte, ByVal wAxis As Integer, ByVal wPulseMode As Integer, ByVal wPulseLogic As Integer, ByVal wDirectionLogic As Integer) As Integer

Description:

This function configures the output-pulse mode of PISO-PS200.

Parameters:

bCardID: The specific Card ID that is configured with the on-board Dip-Switch.

wAxis: Can be one of AXIS X, AXIS Y.

wPulseMode: PULSE MODE CW CCW or PULSE MODE PULSE DIRECTION.

wPulseLogic: PULSE LOGIC ACTIVE HIGH or PULSE LOGIC ACTIVE LOW

wDirectionLogic: PULSE_FORWARD_ACTIVE_HIGH or PULSE_FORWARD_ACTIVE_LOW. This parameter will be ignored if the parameter wPulseMode is assigned to PULSE MODE CW CCW.

Return Code:

SUCCESS NO ERROR: The function returns successfully.

ERROR_INVALID_CARD_ID: There is no active PISO-PS200 card configured with bCardID, or the given Card ID is invalid (for instance, Card ID is assigned to 254).

ERROR MULTI AXES ASSIGNED: Multiple axes are assigned to parameter waxis.

ERROR_NO_VALID_AXIS_ASSIGNED: No valid axis ID is assigned to parameter wAxis.

ERROR INVALID PULSE MODE: Neither PULSE MODE CW CCW nor

PULSE_MODE_PULSE_DIRECTION is assigned to parameter wPulseMode.

ERROR_INVALID_PULSE_LEVEL: Neither PULSE_LOGIC_ACTIVE_HIGH nor PULSE LOGIC ACTIVE LOW is assigned to parameter **wPulseLogic**.

ERROR_INVALID_PULSE_DIRECTION: Neither PULSE_FORWARD_ACTIVE_HIGH nor PULSE_FORWARD_ACTIVE_LOW is assigned to parameter *wDirectionLogic*.

ERROR_PULSE_MODE_SET: Cannot change the output pulse mode, please call GetLastError() for further system information.

2.2.2 ps200_set_enc_cfg

VC6 / BCB6

short ps200_set_enc_cfg(BYTE bCardID, WORD wAxis, WORD wEncoderMode, BYTE bCounterSource = 0)

VB6

(ByVal bCardID As Byte, ByVal wAxis As Integer, ByVal wEncoderMode As Integer, Optional ByVal bCounterSource As Byte = 0) As Integer

Description:

This function configures the input-encoder mode of PISO-PS200.

Parameters:

bCardID: The specific Card ID that is configured with the on-board Dip-Switch.

wAxis: Can be one of AXIS_X, AXIS_Y.

wEncoderMode: ENCODER_MODE_AB, ENCODER_MODE_AB_DIVID_2,

ENCODER_MODE_AB_DIVID_4 or ENCODER_MODE_CW_CCW.

bCounterSource: The optional parameter that is reserved for future.

Return Code:

SUCCESS NO ERROR: The function returns successfully.

ERROR_INVALID_CARD_ID: There is no active PISO-PS200 card configured with bCardID, or the given Card ID is invalid (for instance, Card ID is assigned to 254).

ERROR MULTI AXES ASSIGNED: Multiple axes are assigned to parameter wAxis.

ERROR NO VALID AXIS ASSIGNED: No valid axis ID is assigned to parameter waxis.

ERROR_INVALID_ENCODER_MODE: No valid encoder mode is assigned to parameter **wEncoderMode**.

ERROR_ENCODER_MODE_SET: Cannot change the input encoder mode, please call GetLastError() for further system information.

2.2.3 ps200_set_limit

VC6 / BCB6

short ps200_set_limit(BYTE bCardID, WORD wAxis, WORD wLimitLogic, WORD wStopMode = LIMIT_STOP_SUDDEN)

VB6

ps200_set_limit(ByVal bCardID As Byte, ByVal wAxis As Integer, ByVal wLimitLogic As Integer, Optional ByVal wStopMode As Integer = LIMIT STOP SUDDEN) As Integer

Description:

This function configures the polarity and stop-mode of hardware-limit sensor.

Parameters:

bCardID: The specific Card ID that is configured with the on-board Dip-Switch.

wAxis: Can be one of AXIS_X, AXIS_Y.

wLimitLogic: LIMIT_LOGIC_ACTIVE_HIGH or LIMIT_LOGIC_ACTIVE_LOW.

wStopMode: LIMIT_STOP_SUDDEN or LIMIT_STOP_SLOWDOWN. This optional parameter is set as LIMIT_STOP_SUDDEN by default.

Return Code:

SUCCESS NO ERROR: The function returns successfully.

ERROR_INVALID_CARD_ID: There is no active PISO-PS200 card configured with bCardID, or the given Card ID is invalid (for instance, Card ID is assigned to 254).

ERROR_MULTI_AXES_ASSIGNED: Multiple axes are assigned to parameter **wAxis**.

ERROR NO VALID AXIS ASSIGNED: No valid axis ID is assigned to parameter waxis.

ERROR_INVALID_LIMIT_LOGIC: Neither LIMIT_LOGIC_ACTIVE_HIGH nor LIMIT_LOGIC_ACTIVE_LOW is assigned to parameter **wLimitLogic**.

ERROR_INVALID_STOP_MODE: Neither LIMIT_STOP_SUDDEN nor LIMIT_STOP_SLOWDOWN is assigned to parameter **wStopMode**.

ERROR_LIMIT_SENSOR_SET: Cannot configure the hardware-limit sensor, please call GetLastError() for further system information.

2.3 Hardware Configuration (optional)

The functions in this chapter enable/disable the additional signals, including INP and ALARM. The signal-filtering feature is built in Motion-Control ASIC, and can be configured with ps200_set_filter(). The *Range* register of Motion-Control ASIC can be configured with ps200_set_range() function. Assigning different value to the *Range* register, the accuracy and valid-range of speed, acceleration/deceleration and jerk/deceleration-rate will be changed.

The Motion-Control ASIC also provides the software-limit feature, and is enabled/configured with ps200_set_softlimit(). Another helpful function, ps200_load_config(), configures all PISO-PS200 cards with the pre-defined configuration file, PS200 Config.ini.

2.3.1 ps200_set_range

VC6 / BCB6

short ps200_set_range(BYTE bCardID, WORD wAxis, DWORD dwRange)

VB6

ps200_set_range(ByVal bCardID As Byte, ByVal wAxis As Integer, ByVal dwRange As Long) As Integer

Description:

This function changes the *Range* register to change the accuracy and valid-range of speed, acceleration/deceleration and jerk/deceleration-rate. The relationship between *Range* register and Speed/Acceleration/Jerk is illustrated in Figure 2. Another function, ps200_get_range_settings(), gets the current valid-range of speed, acceleration/deceleration and jerk/deceleration-rate.

$$\text{Multiple} = \frac{8,000,000}{R}$$

$$\text{Deceleration Increasing Rate} = \frac{62.5 \times 10^6}{L} \times \frac{8,000,000}{R}$$

$$\text{Multiple}$$

$$\text{Deceleration Increasing Rate} = \frac{62.5 \times 10^6}{L} \times \frac{8,000,000}{R}$$

$$\text{Multiple}$$

$$\text{Deceleration (PPS/SEC}) = D \times 125 \times \frac{8,000,000}{R}$$

$$\text{Multiple}$$

$$\text{Acceleration (PPS/SEC)} = A \times 125 \times \frac{8,000,000}{R}$$

$$\text{Multiple}$$

$$\text{Initial Speed (PPS)} = \text{SV} \times \frac{8,000,000}{R}$$

$$\text{Multiple}$$

$$\text{Drive Speed (PPS)} = V \times \frac{8,000,000}{R}$$

$$\text{Multiple}$$

Figure 2 – relationship between *Range* register and Speed/Acceleration/Jerk

Parameters:

bCardID: The specific Card ID that is configured with the on-board Dip-Switch.

wAxis: Can be one of AXIS_X, AXIS_Y.

dwRange: The value to be assigned to the *Range* register (16,000 ~ 8,000,000)

Return Code:

SUCCESS_NO_ERROR: The function returns successfully.

ERROR_INVALID_CARD_ID: There is no active PISO-PS200 card configured with bCardID, or the given Card ID is invalid (for instance, Card ID is assigned to 254).

ERROR_MULTI_AXES_ASSIGNED: Multiple axes are assigned to parameter wAxis.

ERROR NO VALID AXIS ASSIGNED: No valid axis ID is assigned to parameter wAxis.

ERROR_INVALID_RANGE: The value to be assigned is *Range* register is invalid.

ERROR_RANGE_CHANGE: Cannot change the content of *Range* register, please call GetLastError() for further system information.

2.3.2 ps200_get_range_settings

VC6 / BCB6

short ps200_get_range_settings(BYTE bCardID, WORD wAxis, AXIS_RANGE_SETTINGS* pAxisRangeSetting)

VB6

ps200_get_range_settings(ByVal bCardID As Byte, ByVal wAxis As Integer, ByRef pAxisRangeSetting As AXIS RANGE SETTINGS) As Integer

Description:

This function gets the valid-range of Speed, Acceleration/Deceleration and Jerk/Deceleration-Increasing-Rate based on the setting of *Range* register. Please refer to the 'Set_Range' sample.

Parameters:

bCardID: The specific Card ID that is configured with the on-board Dip-Switch.

wAxis: Can be one of AXIS_X, AXIS_Y.

pAxisRangeSetting: The pointer to the data structure that stores the valid-range of Speed, Acceleration/Deceleration and Jerk/Deceleration-Increasing-Rate.

Return Code:

SUCCESS NO ERROR: The function returns successfully.

ERROR_INVALID_CARD_ID: There is no active PISO-PS200 card configured with bCardID, or the given Card ID is invalid (for instance, Card ID is assigned to 254).

ERROR MULTI AXES ASSIGNED: Multiple axes are assigned to parameter waxis.

ERROR_NO_VALID_AXIS_ASSIGNED: No valid axis ID is assigned to parameter wAxis.

ERROR_ACCESS_VIOLATION_DATA_COPY: Some system exception occurs while copying memory, please check the pointer-type parameter you assign to this function.

2.3.3 ps200_set_inp

VC6 / BCB6

short ps200_set_inp(BYTE bCardID, WORD wAxis, WORD wINPEnable, WORD wINPLogic)

VB₆

ps200_set_inp(ByVal bCardID As Byte, ByVal wAxis As Integer, ByVal wINPEnable As Integer, ByVal wINPLogic As Integer) As Integer

Description:

This function enables/disables INP feature and configures its polarity. This feature is active until calling ps200 set inp() with INP DISABLE FEATURE.

Parameters:

bCardID: The specific Card ID that is configured with the on-board Dip-Switch.

wAxis: Can be one of AXIS X, AXIS Y.

WINPEnable: INP ENABLE FEATURE or INP DISABLE FEATURE.

wINPLogic: INP_LOGIC_ACTIVE_HIGH or INP_LOGIC_ACTIVE_LOW.

Return Code:

SUCCESS_NO_ERROR: The function returns successfully.

ERROR_INVALID_CARD_ID: There is no active PISO-PS200 card configured with bCardID, or the given Card ID is invalid (for instance, Card ID is assigned to 254).

ERROR MULTI AXES ASSIGNED: Multiple axes are assigned to parameter waxis.

ERROR_NO_VALID_AXIS_ASSIGNED: No valid axis ID is assigned to parameter wAxis.

ERROR_INVALID_INP_ENABLE: Neither INP_ENABLE_FEATURE nor INP_DISABLE_FEATURE is assigned to parameter *wINPEnable*.

ERROR_INVALID_INP_LOGIC_LEVEL: Neither INP_LOGIC_ACTIVE_HIGH nor INP_LOGIC_ACTIVE_LOW is assigned to parameter *wINPLogic*.

ERROR_INP_SIGNAL_SET: Cannot set the INP configuration, please call GetLastError() for further system information.

2.3.4 ps200_set_alarm

VC6 / BCB6

short ps200_set_alarm(BYTE bCardID, WORD wAxis, WORD wAlarmEnable, WORD wAlarmLogic)

VB6

ps200_set_alarm(ByVal bCardID As Byte, ByVal wAxis As Integer, ByVal wAlarmEnable As Integer, ByVal wAlarmLogic As Integer) As Integer

Description:

This function enables/disables ALARM feature and configures its polarity. This feature is active until calling ps200_set_alarm() with ALARM_DISABLE_FEATURE.

Parameters:

bCardID: the specific Card ID that is configured with the on-board Dip-Switch.

wAxis: Can be one of AXIS_X, AXIS_Y.

wAlarmEnable: ALARM_ENABLE_FEATURE or ALARM_DISABLE_FEATURE. wAlarmLogic: ALARM_LOGIC_ACTIVE_HIGH or ALARM_LOGIC_ACTIVE_LOW.

Return Code:

SUCCESS NO ERROR: The function returns successfully.

ERROR_INVALID_CARD_ID: There is no active PISO-PS200 card configured with bCardID, or the given Card ID is invalid (for instance, Card ID is assigned to 254).

ERROR MULTI AXES ASSIGNED: Multiple axes are assigned to parameter wAxis.

ERROR NO VALID AXIS ASSIGNED: No valid axis ID is assigned to parameter waxis.

ERROR_INVALID_ALARM_ENABLE: Neither ALARM_ENABLE_FEATURE nor

ALARM DISABLE FEATURE is assigned to parameter **wAlarmEnable**.

ERROR_INVALID_ALARM_LOGIC_LEVEL: Neither ALARM_LOGIC_ACTIVE_HIGH nor ALARM LOGIC ACTIVE LOW is assigned to parameter **wAlarmLogic**.

ERROR_ALARM_SIGNAL_SET: Cannot set the ALARM configuration, please call GetLastError() for further system information.

2.3.5 ps200_set_filter

VC6 / BCB6

short ps200_set_filter(BYTE bCardID, WORD wAxis, WORD wFilterEnable, WORD wFilterCfg, WORD wDelayTime)

VB6

ps200_set_filter(ByVal bCardID As Byte, ByVal wAxis As Integer, ByVal wFilterEnable As Integer, ByVal wFilterCfg As Integer, ByVal wDelayTime As Integer) As Integer

Description:

This function enables/disables the signal filter built in Motion-Control ASIC, and configures the signal-sources and delay-time. This feature is active until calling ps200_set_filter() with FILTER_ DISABLE_FEATURE.

Parameters:

bCardID: The specific Card ID that is configured with the on-board Dip-Switch.

wAxis: Can be one of AXIS X, AXIS Y.

wFilterEnable: FILTER_ENABLE_FEATURE or FILTER_DISABLE_FEATURE.

wFilterCfg: The following signal-sources can be combined with OR (|) operator.

FILTER_CFG_EMG_EL_ORG_NORG (for EMG, hardware-limit, Home and Near-Home),

FILTER CFG ENCODER Z PHASE (for Z-Phase/INDEX),

FILTER CFG INP ALARM (for INP and ALARM),

FILTER CFG EXP EXPLSN (for manual-pulse-generator),

FILTER_CFG_IN3 (for digital-input IN3)

wDelayTime: Can be one of the following delay-time settings (unit: micro-second):

FILTER DELAY 2us,

FILTER_DELAY_256us,

FILTER DELAY 512us,

FILTER DELAY 1024us,

FILTER_DELAY_2048us,

FILTER_DELAY_4096us,

FILTER_DELAY_8192us,

FILTER_DELAY_16384us

Return Code:

SUCCESS NO ERROR: The function returns successfully.

- ERROR_INVALID_CARD_ID: There is no active PISO-PS200 card configured with bCardID, or the given Card ID is invalid (for instance, Card ID is assigned to 254).
- ERROR_MULTI_AXES_ASSIGNED: Multiple axes are assigned to parameter wAxis.
- ERROR_NO_VALID_AXIS_ASSIGNED: No valid axis ID is assigned to parameter wAxis.
- ERROR_INVALID_FILTER_ENABLE: Neither FILTER_ENABLE_FEATURE nor FILTER_DISABLE_FEATURE is assigned to parameter **wFilterEnable**.
- ERROR_INVALID_FILTER_CONFIGURATION: Invalid Filter-Source combination is assigned to parameter **wFilterCfg**.
- ERROR_INVALID_FILTER_DELAY_TIME: Invalid delay-time is assigned to parameter wDelayTime.
- ERROR_FILTER_SET: Cannot set the Filter configuration, please call GetLastError() for further system information.

2.3.6 ps200_set_softlimit

VC6 / BCB6

short ps200_set_softlimit(BYTE bCardID, WORD wAxis, WORD wSWLimitEnable, WORD wCmpSource, long LimitPositive, long LimitNegaitive)

VB6

ps200_set_softlimit(ByVal bCardID As Byte, ByVal wAxis As Integer, ByVal wSWLimitEnable As Integer, ByVal wCmpSource As Integer, ByVal LimitPositive As Long, ByVal LimitNegaitive As Long) As Integer

Description:

The internal comparators of Motion-Control ASIC provide the software-limit feature. The Motion-Control ASIC will monitor either Logic-Command counter or Encoder-Position counter. Once the content of these counters exceeds the pre-defined value, the deceleration stop will be started. This feature is active until calling ps200 set softlimit() with SW LIMIT DISABLE FEATURE.

Parameters:

bCardID: The specific Card ID that is configured with the on-board Dip-Switch.

wAxis: Can be one of AXIS X, AXIS Y.

wSWLimitEnable: SW LIMIT ENABLE FEATURE or SW LIMIT DISABLE FEATURE.

wCmpSource: CMP SRC LOGIC COMMAND or CMP SRC ENCODER POSITION.

LimitPositive: The pre-defined value for the comparator in forward direction.

LimitNegaitive: The pre-defined value for the comparator in reverse direction.

Return Code:

SUCCESS NO ERROR: The function returns successfully.

ERROR_INVALID_CARD_ID: There is no active PISO-PS200 card configured with bCardID, or the given Card ID is invalid (for instance, Card ID is assigned to 254).

ERROR MULTI AXES ASSIGNED: Multiple axes are assigned to parameter waxis.

ERROR_NO_VALID_AXIS_ASSIGNED: No valid axis ID is assigned to parameter **wAxis**.

ERROR_INVALID_SOFTWARE_LIMIT_ENABLE: Neither SW_LIMIT_ENABLE_FEATURE nor SW_LIMIT_DISABLE_FEATURE is assigned to parameter **wSWLimitEnable**.

ERROR_INVALID_SOFTWARE_LIMIT_COMPARATOR_SOURCE: Neither

CMP_SRC_LOGIC_COMMAND nor CMP_SRC_ENCODER_POSITION is assigned to parameter wCmpSource.

ERROR_CONFLICT_WITH_VRING: Indicates that the ASIC-Internal Comparators are used for Variable-Ring counter. Please disable Variable-Ring counter with ps200_set_vring().

- ERROR_CONFLICT_WITH_CMPTRIG: Indicates that the ASIC-Internal Comparators are used for Conpare & Trigger feature. Please disable Compare & Trigger feature with ps200_cmptrig_config().
- ERROR_CONFLICT_WITH_SYNCH_ACTION: Indicates that the ASIC-Internal Comparators are used as the condition of Synchronous-Action. Please disable synchronous-condition with ps200_set_synch().
- ERROR_SW_LIMIT_SET: Cannot configure the software-limit settings, please call GetLastError() for further system information.

2.3.7 ps200_load_config

VC6 / BCB6

short ps200_load_config(char* FileName = NULL)

VB₆

ps200_load_config(Optional ByRef FileName As Byte = &H0) As Integer

Description:

This function loads the pre-defined configuration file and set all active PISO-PS200 cards automatically. The ps200_open_all() is needed to be called before this function.

It's strongly recommended to change the settings of configuration file with the utility, PCEzGO.exe. Please **DO NOT** modify the configuration file manually.

The involved configuration routines are:

ps200_set_pls_cfg(), ps200_set_enc_cfg(), ps200_set_limit(), ps200_set_home_cfg(), ps200_set_softlimit(), ps200_set_alarm(), ps200_set_inp() and ps200_set_filter().

Parameters:

FileName: The pointer to the memory that stores the pathname of configuration file. Without assigning pathname, the default configuration file, \$windir/system32/PS200_Config.ini, will be loaded. This parameter is optional, and NULL is assigned by default.

Return Code:

SUCCESS NO ERROR: The function returns successfully.

ERROR CONFIG FILE LOAD: Cannot locate the configuration file.

ERROR_CONFLICT_IN_CONFIG_FILE: The active PISO-PS200 cards settings is not identical to the configuration file.

ERROR_INVALID_FILE_HANDLE: There is no valid file-handle is related to the PISO-PS200 card recorded in configuration. Please make sure the ps200_open_all() had been called and returns SUCCESS_NO_ERROR..

Other return codes please refer to the following functions:

ps200_set_pls_cfg, ps200_set_enc_cfg, ps200_set_limit, ps200_set_softlimit, ps200_set_inp, ps200_set_alarm and ps200_set_filter.

2.3.8 ps200_servo_on

VC6 / BCB6

short ps200_servo_on(BYTE bCardID, WORD wAxis, BYTE bServoON, BYTE bAutoOFF)

VB₆

ps200_servo_on(ByVal bCardID As Byte, ByVal wAxis As Integer, ByVal bServoON As Byte, ByVal bAutoOFF As Byte) As Integer

Description:

This function turns on/off the Servo.

Parameters:

bCardID: The specific Card ID that is configured with the on-board Dip-Switch.

wAxis: Can be one of AXIS_X, AXIS_Y.

bServoON: SERVO_ON or SERVO_OFF.

bAutoOFF: SERVO MANUAL OFF: turn off Servo manually.

SERVO_AUTO_OFF: turn off Servo when the ps200_close() or ps200_close_all() is called.

Return Code:

SUCCESS NO ERROR: The function returns successfully.

ERROR_INVALID_CARD_ID: There is no active PISO-PS200 card configured with bCardID, or the given Card ID is invalid (for instance, Card ID is assigned to 254).

ERROR_MULTI_AXES_ASSIGNED: Multiple axes are assigned to parameter wAxis.

ERROR NO VALID AXIS ASSIGNED: No valid axis ID is assigned to parameter wAxis.

ERROR_INVALID_SERVO_SETTING: Neither SERVO_ON nor SERVO_OFF is assigned to parameter **bServoON**.

ERROR_SERVO_ON_SET: Cannot set the Servo output, please call GetLastError() for further system information.

2.3.9 ps200_set_out0

VC6 / BCB6

short ps200_set_out0(BYTE bCardID, WORD wAxis, BYTE bOutValue)

VB₆

ps200_set_out0 (ByVal bCardID As Byte, ByVal wAxis As Integer, ByVal bOutValue As Byte) As Integer

Description:

This function turns on/off the digital output signal *OUT0* on the Terminal board.

Parameters:

bCardID: The specific Card ID that is configured with the on-board Dip-Switch.

wAxis: Can be one of AXIS_X, AXIS_Y. bOutValue: OUT0 ON or OUT0 OFF.

Return Code:

SUCCESS NO ERROR: The function returns successfully.

ERROR_INVALID_CARD_ID: There is no active PISO-PS200 card configured with bCardID, or the given Card ID is invalid (for instance, Card ID is assigned to 254).

ERROR MULTI AXES ASSIGNED: Multiple axes are assigned to parameter waxis.

ERROR NO VALID AXIS ASSIGNED: No valid axis ID is assigned to parameter wAxis.

ERROR_INVALID_OUT0_SETTING: Neither OUT0_ON nor OUT0_OFF is assigned to parameter **bOutValue**.

ERROR_OUTO_SET: Cannot set the Servo output, please call GetLastError() for further system information.

Automatic Home Search

With the external Near-Home (NORG), Home (ORG) and Z-Phase/INDEX sensors, the auto-homing feature provided by driver of PISO-PS200 will helps to search the Home (ORG) automatically. The driver starts three motions to search the relative sensors. Different from the non-stop Auto-Homing feature of PISO-PS200, the PISO-PS200 stops motion when reach the relative sensor and then starts another motion for next sensor.

The typical Automatic Home Search is illustrated in Figure 3.

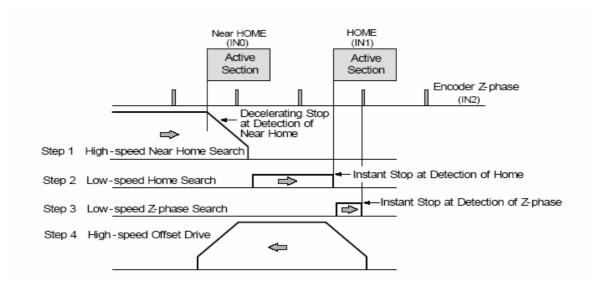


Figure 3 - typical Automatic Home Search

3.1 ps200_set_home_cfg

VC6 / BCB6

short ps200_set_home_cfg(BYTE bCardID, WORD wAxis, WORD wHomeLogic, WORD wNHomeLogic, WORD wIndexLogic, WORD wHomeSteps, DWORD dwStep4Offset)

VB6

ps200_set_home_cfg(ByVal bCardID As Byte, ByVal wAxis As Integer, ByVal wHomeLogic As Integer, ByVal wNHomeLogic As Integer, ByVal wIndexLogic As Integer, ByVal wHomeSteps As Integer, ByVal dwStep4Offset As Long) As Integer

Description:

This function configures the polarities of Near-Home(NORG), Home(ORG) and Z-Phase/INDEX sensors. The searching-steps of Automatic-Home-Search are configured in this function, too.

Parameters:

bCardID: The specific Card ID that is configured with the on-board Dip-Switch.

wAxis: Can be one of AXIS X, AXIS Y.

 $w Home Logic: HOME_LOGIC_ACTIVE_HIGH \ or \ HOME_LOGIC_ACTIVE_LOW.$

wNHomeLogic: NHOME LOGIC ACTIVE HIGH or NHOME LOGIC ACTIVE LOW

wIndexLogic: INDEX_LOGIC_ACTIVE_HIGH or INDEX_LOGIC_ACTIVE_LOW

wHomeSteps: The combination of Automatic-Home-Search 4-Steps. The configurations are:

Step-1:

AUTO_HOME_STEP1_FORWARD, AUTO_HOME_STEP1_REVERSE and

AUTO_HOME_STEP1_DISABLE

Step-2:

AUTO_HOME_STEP2_FORWARD, AUTO_HOME_STEP2_REVERSE and

AUTO HOME STEP2 DISABLE

Step-3:

AUTO HOME STEP3 FORWARD, AUTO HOME STEP3 REVERSE and

AUTO_HOME_STEP3_DISABLE

Step-4:

AUTO_HOME_STEP4_FORWARD, AUTO_HOME_STEP4_REVERSE and

AUTO_HOME_STEP4_DISABLE

Notice: Based on external sensor, It's recommended to include either

AUTO_HOME_STEP1_FORWARD/AUTO_HOME_STEP1_REVERSE or

AUTO HOME STEP2 FORWARD/AUTO HOME STEP2 REVERSE in wHomeSteps.

dwStep4Offset: The offset driving in Step-4 of Automatic Home Search.

Return Code:

- SUCCESS_NO_ERROR: The function returns successfully.
- ERROR_INVALID_CARD_ID: There is no active PISO-PS200 card configured with bCardID, or the given Card ID is invalid (for instance, Card ID is assigned to 254).
- ERROR_MULTI_AXES_ASSIGNED: Multiple axes are assigned to parameter wAxis.
- ERROR NO VALID AXIS ASSIGNED: No valid axis ID is assigned to parameter waxis.
- ERROR_INVALID_HOME_LOGIC_LEVEL: Neither HOME_LOGIC_ACTIVE_HIGH nor HOME_LOGIC_ACTIVE_LOW is assigned to parameter **wHomeLogic**.
- ERROR_INVALID_NEAR_HOME_LOGIC_LEVEL: Neither NHOME_LOGIC_ACTIVE_HIGH nor NHOME LOGIC ACTIVE LOW is assigned to parameter **wNHomeLogic**.
- ERROR_INVALID_INDEX_LOGIC_LEVEL: Neither INDEX_LOGIC_ACTIVE_HIGH nor INDEX_LOGIC_ACTIVE_LOW is assigned to parameter *wlndexLogic*.
- ERROR_INVALID_AUTO_HOME_STEP: The Automatic-Home-Search Steps are out of pre-defined configurations.
- ERROR_HOME_CFG_SET: Cannot change the configuration of Automatic-Home-Search, please call GetLastError() for further system information.

3.2 ps200_home_start

VC6 / BCB6

short ps200_home_start(BYTE bCardID, WORD wAxis, DWORD dwStartSpeed, DWORD dwAcceleration, DWORD dwDeceleration, DWORD dwNHomeSearchSpeed, DWORD dwHomeSearchSpeed, WORD wSyncMode = DISABLE_BLOCK_OPEARTION)

VB6

ps200_home_start(ByVal bCardID As Byte, ByVal wAxis As Integer, ByVal dwStartSpeed As Long, ByVal dwAcceleration As Long, ByVal dwDeceleration As Long, ByVal dwNHomeSearchSpeed As Long, ByVal dwHomeSearchSpeed As Long, Optional ByVal wSyncMode As Integer = DISABLE BLOCK OPEARTION) As Integer

Description:

This function starts Automatic-Home-Search with the Start-Speed, Acceleration/Deceleration, Near-Home Searching Speed and Home Searching Speed.

Parameters:

bCardID: The specific Card ID that is configured with the on-board Dip-Switch.

wAxis: can be one of AXIS X, AXIS Y.

dwStartSpeed: The Start Speed in Step-1 of Automatic-Home-Search.

dwAcceleration: The Acceleration in Step-1 of Automatic-Home-Search motion.

dwDeceleration: The Deceleration in Step-1 of Automatic-Home-Search motion.

dwNHomeSearchSpeed: The Near-Home Search Speed(Driving Speed) in Step-1 of Automatic-Home-Search motion.

dwHomeSearchSpeed: The Home Search Speed in Step-2 of Automatic-Home-Search motion. This speed is recommended to be lower than dwStartSpeed.

wSyncMode: The Block/Non-Block operation mode. This optional parameter is set as DISABLE_BLOCK_OPEARTION by default.

Return Code:

SUCCESS_NO_ERROR: The function returns successfully.

ERROR_INVALID_CARD_ID: There is no active PISO-PS200 card configured with bCardID, or the given Card ID is invalid (for instance, Card ID is assigned to 254).

ERROR MULTI AXES ASSIGNED: Multiple axes are assigned to parameter waxis.

ERROR_NO_VALID_AXIS_ASSIGNED: No valid axis ID is assigned to parameter wAxis.

ERROR_INVALID_BLOCK_OPEARTION_MODE: Neither DISABLE_BLOCK_OPEARTION nor ENABLE_BLOCK_OPEARTION is assigned to parameter **wSyncMode**.

- ERROR_INVALID_HOME_SEARCH_SPEED: The value assigned to parameter dwHomeSearchSpeed is out of range of Speed. Please refer to ps200_set_range() and ps200_get_range_settings().
- ERROR_START_SPEED_EXCEED_DRIVING_SPEED: The *dwStartSpeed* is larger than *dwNHomeSearchSpeed*.
- ERROR_INVALID_START_SPEED: The value assigned to parameter *dwStartSpeed* is out of range of Speed. Please refer to ps200_set_range() and ps200_get_range_settings().
- ERROR_INVALID_DRIVING_SPEED: The value assigned to parameter **dwNHomeSearchSpeed** is out of range of Speed. Please refer to ps200_set_range() and ps200_get_range settings().
- ERROR_INVALID_ACCELERATION: The value assigned to parameter *dwAcceleration* is out of range of Acceleration. Please refer to ps200_set_range() and ps200_get_range_settings().
- ERROR_INVALID_DECELERATION: The value assigned to parameter *dwDeceleration* is out of range of Deceleration. Please refer to ps200_set_range() and ps200_get_range_settings().
- ERROR_CONFIG_IS_NEEDED: The Automatic-Home-Search had not been configured. Please configure the Automatic-Home-Search with ps200_set_home_cfg() first.
- ERROR_BLOCK_OP_CONFLICT_WITH_CMPTRIG: Indicates the Block/Non-Block operation cannot co-exist with Compare & Trigger feature. Please disable Compare & Trigger feature with ps200_cmptrig_config().
- ERROR_OCCURS_IN_AXIS_X, ERROR_OCCURS_IN_AXIS_Y:

 Indicates that some error happens to AXIS_X, AXIS_Y. Please call
 ps200_get_error_status() for detailed information.
- ERROR MOTION NOT COMPLETE: Indicates the previous motion is not completed. Please stop
- ERROR_OVERLAP_EVENT_CREATE: Indicates the Event-Object creating is failed, please call GetLastError() for further system information.
- ERROR_START_HOME: Cannot start Automatic-Home-Search, please call GetLastError() for further system information.

CHAPTER 4

Independent Moving Functions

These functions in this chapter start the independent motion, including velocity-move, constant-speed move, trapezoidal-profile and S-curve move.

4.1 ps200_velocity_move

VC6 / BCB6

short ps200_velocity_move(BYTE bCardID, WORD wAxis, DWORD dwStartSpeed, DWORD dwDriveSpeed, DWORD dwAcceleration, BYTE bDirection)

VB6

ps200_velocity_move(ByVal bCardID As Byte, ByVal wAxis As Integer, ByVal dwStartSpeed As Long, ByVal dwDriveSpeed As Long, ByVal dwAcceleration As Long, ByVal bDirection As Byte) As Integer

Description:

This function starts velocity-move with *dwDriveSpeed* driving-speed continuously. The trapezoidal-profile moving will be applied to Acceleration. Calling ps200_stop_move() to terminate the velocity-move.

Parameters:

bCardID: The specific Card ID that is configured with the on-board Dip-Switch.

wAxis: Can be one of AXIS_X, AXIS_Y.

dwStartSpeed: The Start-Speed in trapezoidal-profile move.

dwDriveSpeed: The Drive-Speed in trapezoidal-profile move.

dwAcceleration: The Acceleration in trapezoidal-profile move.

bDirection: MOVE_DIRECTION_FORWARD or MOVE_DIRECTION_REVERSE.

Return Code:

- SUCCESS_NO_ERROR: The function returns successfully.
- ERROR_INVALID_CARD_ID: There is no active PISO-PS200 card configured with bCardID, or the given Card ID is invalid (for instance, Card ID is assigned to 254).
- ERROR_MULTI_AXES_ASSIGNED: Multiple axes are assigned to parameter wAxis.
- ERROR NO VALID AXIS ASSIGNED: No valid axis ID is assigned to parameter waxis.
- ERROR_INVALID_MOVE_DIRECTION: Neither MOVE_DIRECTION_FORWARD nor MOVE_DIRECTION_REVERSE is assigned to parameter *bDirection*.
- ERROR_START_SPEED_EXCEED_DRIVING_SPEED: The *dwStartSpeed* is larger than *dwDriveSpeed*.
- ERROR_INVALID_START_SPEED: The value assigned to parameter *dwStartSpeed* is out of range of Speed. Please refer to ps200_set_range() and ps200_get_range_settings().
- ERROR_INVALID_DRIVING_SPEED: The value assigned to parameter *dwDriveSpeed* is out of range of Speed. Please refer to ps200_set_range() and ps200_get_range_settings().
- ERROR_INVALID_ACCELERATION: The value assigned to parameter *dwAcceleration* is out of range of Acceleration. Please refer to ps200_set_range() and ps200_get_range settings().
- ERROR_OCCURS_IN_AXIS_X, ERROR_OCCURS_IN_AXIS_Y:

 Indicates that some error happens to AXIS_X, AXIS_Y. Please call
 ps200 get error status() for detailed information.
- ERROR MOTION NOT COMPLETE: Indicates the previous motion is not completed.
- ERROR_CONTI_MOVE_START: Cannot start velocity-move, please call GetLastError() for further system information.

4.2 ps200_const_move

VC6 / BCB6

short ps200_const_move(BYTE bCardID, WORD wAxis, DWORD dwDriveSpeed, long FixedPulse)

VB6

ps200_const_move(ByVal bCardID As Byte, ByVal wAxis As Integer, ByVal dwDriveSpeed As Long, ByVal FixedPulse As Long) As Integer

Description:

This function starts constant-speed, fixed-pulse motion. No acceleration/deceleration is applied in this motion.

Parameters:

bCardID: The specific Card ID that is configured with the on-board Dip-Switch.

wAxis: Can be one of AXIS_X, AXIS_Y.

dwDriveSpeed: The Drive-Speed in constant-speed moving.

FixedPulse: The total numbers of output pulse. This parameter is a signed 32-bits variable, the negative value indicates motion in reverse-direction

Return Code:

SUCCESS_NO_ERROR: The function returns successfully.

ERROR_INVALID_CARD_ID: There is no active PISO-PS200 card configured with bCardID, or the given Card ID is invalid (for instance, Card ID is assigned to 254).

ERROR MULTI AXES ASSIGNED: Multiple axes are assigned to parameter waxis.

ERROR_NO_VALID_AXIS_ASSIGNED: No valid axis ID is assigned to parameter wAxis.

ERROR_INVALID_DRIVING_SPEED: The value assigned to parameter *dwDriveSpeed* is out of range of Speed. Please refer to ps200_set_range() and ps200_get_range settings().

ERROR_OCCURS_IN_AXIS_X, ERROR_OCCURS_IN_AXIS_Y:

Indicates that some error happens to AXIS_X, AXIS_Y. Please call ps200_get_error_status() for detailed information.

ERROR MOTION NOT COMPLETE: Indicates the previous motion is not completed.

ERROR_CONST_MOVE_START: Cannot start constant-speed motion, please call GetLastError() for further system information.

4.3 ps200_const_moveall

VC6 / BCB6

short ps200_const_moveall(BYTE bCardID, WORD wAxes, DWORD dwDriveSpeed[], long FixedPulse[])

VB6

ps200_const_moveall(ByVal bCardID As Byte, ByVal wAxes As Integer, dwDriveSpeed As Long, FixedPulse As Long) As Integer

Description:

This function starts multiple axes the constant-speed, fixed-pulse moving simultaneously. No acceleration/deceleration is applied in this motion.

Parameters:

bCardID: The specific Card ID that is configured with the on-board Dip-Switch.

wAxes: Can be any combination of AXIS_X, AXIS_Y.

dwDriveSpeed[]: The pointer to the **DWORD**-Array that contains Driving-Speed of multiple axes.

Different speed can be assigned to each axis.

FixedPulse[]: The pointer to the *long*-Array that contains Fixed-Pulse of multiple axes. Different pulse number can be assigned to each axis. The element of this *long*-Array is a signed 32-bits variable, the negative value indicates motion in reverse-direction

Return Code:

SUCCESS_NO_ERROR: The function returns successfully.

ERROR_INVALID_CARD_ID: There is no active PISO-PS200 card configured with bCardID, or the given Card ID is invalid (for instance, Card ID is assigned to 254).

ERROR NO VALID AXIS ASSIGNED: No valid axis ID is assigned to parameter wAxes.

ERROR_INVALID_DRIVING_SPEED: The value assigned to some elements of *dwDriveSpeed[]* are out of range of Speed. Please refer to ps200_set_range() and ps200_get_range_settings().

ERROR_ACCESS_VIOLATION_DATA_COPY: Some system exception occurs while copying memory, please check the pointer-type parameter you assign to this function.

ERROR_OCCURS_IN_AXIS_X, ERROR_OCCURS_IN_AXIS_Y, ERROR_OCCURS_IN_AXIS_XY:

Indicates that some error happens to AXIS_xxxx. Please call ps200_get_error_status()

for detailed information.

ERROR MOTION NOT COMPLETE: Indicates the previous motion is not completed.

- ERROR_AXES_MOVE_CHECK: Cannot forward the Axes-checking command to system, please call GetLastError() for further system information.
- ERROR_CONST_MOVE_START: Cannot start constant-speed motion, please call GetLastError() for further system information.

4.4 ps200_t_move

VC6 / BCB6

short ps200_t_move(BYTE bCardID, WORD wAxis, DWORD dwStartSpeed, DWORD dwDriveSpeed, DWORD dwAcceleration, DWORD dwDeceleration, long FixedPulse, short wAccCntOffset = 0)

VB6

ps200_t_move(ByVal bCardID As Byte, ByVal wAxis As Integer, ByVal dwStartSpeed As Long, ByVal dwDriveSpeed As Long, ByVal dwAcceleration As Long, ByVal dwDeceleration As Long, ByVal FixedPulse As Long, Optional ByVal wAccCntOffset As Integer = 0) As Integer

Description:

This function starts trapezoidal-profile, fixed-pulse motion.

Parameters:

bCardID: the specific Card ID that is configured with the on-board Dip-Switch.

wAxis: can be one of AXIS_X, AXIS_Y.

dwStartSpeed: The Start-Speed in trapezoidal-profile moving.

dwDriveSpeed: The Drive-Speed in trapezoidal-profile moving.

dwAcceleration: The Acceleration in trapezoidal-profile moving.

dwDeceleration: The Deceleration in trapezoidal-profile moving.

FixedPulse: The total numbers of output pulse. This parameter is a signed 32-bits variable, the negative value indicates motion in reverse-direction

wAccCntOffset: This optional parameter to configure the offset for Acceleration/Deceleration driving.

The default setting of **wAccCntOffset** is 0.

Return Code:

SUCCESS_NO_ERROR: The function returns successfully.

ERROR_INVALID_CARD_ID: There is no active PISO-PS200 card configured with bCardID, or the given Card ID is invalid (for instance, Card ID is assigned to 254).

ERROR_MULTI_AXES_ASSIGNED: Multiple axes are assigned to parameter wAxis.

ERROR NO VALID AXIS ASSIGNED: No valid axis ID is assigned to parameter waxis.

ERROR_START_SPEED_EXCEED_DRIVING_SPEED: The *dwStartSpeed* is larger than *dwDriveSpeed*.

ERROR_INVALID_START_SPEED: The value assigned to parameter *dwStartSpeed* is out of range of Speed. Please refer to ps200_set_range() and ps200_get_range_settings().

- ERROR_INVALID_DRIVING_SPEED: The value assigned to parameter *dwDriveSpeed* is out of range of Speed. Please refer to ps200_set_range() and ps200_get_range_settings().
- ERROR_INVALID_ACCELERATION: The value assigned to parameter *dwAcceleration* is out of range of Acceleration. Please refer to ps200_set_range() and ps200_get_range_settings().
- ERROR_INVALID_DECELERATION: The value assigned to parameter *dwDeceleration* is out of range of Deceleration. Please refer to ps200_set_range() and ps200_get_range_settings().
 - **Notice:** In the case, **dwAcceleration** > **dwDeceleration**, the following formula should be satisfied, too.

dwDeceleration > (dwAcceleration x dwDriveSpeed) / 4,000,000.

- ERROR_OCCURS_IN_AXIS_X, ERROR_OCCURS_IN_AXIS_Y:

 Indicates that some error happens to AXIS_X, AXIS_Y. Please call
 ps200 get error status() for detailed information.
- ERROR_MOTION_NOT_COMPLETE: Indicates the previous motion is not completed.
- ERROR_T_MOVE_START: Cannot start trapezoidal moving, please call GetLastError() for further system information.

4.5 ps200_t_moveall

VC6 / BCB6

short ps200_t_moveall(BYTE bCardID, WORD wAxes, DWORD dwStartSpeed[], DWORD dwDriveSpeed[], DWORD dwAcceleration[], DWORD dwDeceleration[], long FixedPulse[], short wAccCntOffset[] = NULL)

VB6

ps200_t_moveall (ByVal bCardID As Byte, ByVal wAxes As Integer, ByRef dwStartSpeed As Long, ByRef dwDriveSpeed As Long, ByRef dwAcceleration As Long, ByRef dwDeceleration As Long, ByRef FixedPulse As Long, Optional ByRef wAccCntOffset As Integer = 0) As Integer

Description:

This function starts multiple axes the trapezoidal-profile, fixed-pulse moving simultaneously.

Parameters:

bCardID: the specific Card ID that is configured with the on-board Dip-Switch.

wAxes: can be any combination of AXIS X, AXIS Y.

dwStartSpeed[]: The pointer to the **DWORD**-Array that contains Start-Speed of multiple axes.

Different value can be assigned to each axis.

dwDriveSpeed[]: The pointer to the *DWORD*-Array that contains Driving-Speed of multiple axes.

Different value can be assigned to each axis.

dwAcceleration[]: The pointer to the *DWORD*-Array that contains Acceleration of multiple axes.

Different value can be assigned to each axis.

dwDeceleration[]: The pointer to the *DWORD*-Array that contains Deceleration of multiple axes.

Different value can be assigned to each axis.

FixedPulse[]: The pointer to the *long*-Array that contains Fixed-Pulse of multiple axes. Different pulse number can be assigned to each axis. The element of this parameter is a signed 32-bits variable, the negative value indicates motion in reverse-direction

wAccCntOffset[]: This optional pointer to the **short**-Array that contains offset of multiple axes. The default setting of **wAccCntOffset[]** is NULL.

Return Code:

SUCCESS NO ERROR: The function returns successfully.

ERROR_INVALID_CARD_ID: There is no active PISO-PS200 card configured with bCardID, or the given Card ID is invalid (for instance, Card ID is assigned to 254).

ERROR_NO_VALID_AXIS_ASSIGNED: No valid axis ID is assigned to parameter waxes.

ERROR_START_SPEED_EXCEED_DRIVING_SPEED: Some elements in *dwStartSpeed[]* are larger than relative element of *dwDriveSpeed[]*.

- ERROR_INVALID_START_SPEED: The value assigned to some elements of *dwStartSpeed[]* are out of range of Speed. Please refer to ps200_set_range() and ps200_get_range_settings().
- ERROR_INVALID_DRIVING_SPEED: The value assigned to some elements of **dwDriveSpeed[]**are out of range of Speed. Please refer to ps200_set_range() and
 ps200_get_range_settings().
- ERROR_INVALID_ACCELERATION: The value assigned to some elements of *dwAcceleration[]* are out of range of Acceleration. Please refer to ps200_set_range() and ps200_get_range_settings().
- ERROR_INVALID_DECELERATION: The value assigned to some elements of *dwDeceleration[]* are out of range of Deceleration. Please refer to ps200_set_range() and ps200_get_range_settings().
 - **Notice:** In the case, **dwAcceleration** > **dwDeceleration** , the following formula should be satisfied, too.
 - dwDeceleration > (dwAcceleration x dwDriveSpeed) / 4,000,000.
- ERROR_ACCESS_VIOLATION_DATA_COPY: Some system exception occurs while copying memory, please check the pointer-type parameter you assign to this function.
- ERROR_OCCURS_IN_AXIS_X, ERROR_OCCURS_IN_AXIS_Y, ERROR_OCCURS_IN_AXIS_XY:

 Indicates that some error happens to AXIS_xxxx. Please call ps200_get_error_status()

 for detailed information.
- ERROR MOTION NOT COMPLETE: Indicates the previous motion is not completed.
- ERROR_AXES_MOVE_CHECK: Cannot forward the Axes-checking command to system, please call GetLastError() for further system information.
- ERROR_T_MOVE_START: Cannot start trapezoidal moving, please call GetLastError() for further system information.

4.6 ps200_s_move

VC6 / BCB6

short ps200_t_move(BYTE bCardID, WORD wAxis, DWORD dwStartSpeed, DWORD dwDriveSpeed, DWORD dwAccelerationRate, DWORD DWORD dwDecelerationRate, long FixedPulse, short wAccCntOffset = 0)

VB6

ps200_t_move(ByVal bCardID As Byte, ByVal wAxis As Integer, ByVal dwStartSpeed As Long, ByVal dwDriveSpeed As Long, ByVal dwAccelerationRate As Long, ByVal dwDecelerationRate As Long, ByVal FixedPulse As Long, Optional ByVal wAccCntOffset As Integer = 0) As Integer

Description:

This function starts S-curve, fixed-pulse motion.

Parameters:

bCardID: The specific Card ID that is configured with the on-board Dip-Switch.

wAxis: Can be one of AXIS X, AXIS Y.

dwStartSpeed: The Start-Speed in S-curve moving.

dwDriveSpeed: The Drive-Speed in S-curve moving.

dwAccelerationRate: The Acceleration-Increasing-Rate in S-curve moving. The Acceleration will be assigned to maximum value automatically.

dwDecelerationRate: The Deceleration-Increasing-Rate in S-curve moving. The Deceleration will be assigned to maximum value automatically.

FixedPulse: This parameter is a signed 32-bits variable, the negative value indicates motion in reverse-direction

wAccCntOffset: This optional parameter to configure the offset for Acceleration/Deceleration driving.

The default setting of **wAccCntOffset** is 0.

Return Code:

SUCCESS_NO_ERROR: The function returns successfully.

ERROR_INVALID_CARD_ID: There is no active PISO-PS200 card configured with bCardID, or the given Card ID is invalid (for instance, Card ID is assigned to 254).

ERROR_MULTI_AXES_ASSIGNED: Multiple axes are assigned to parameter waxis.

ERROR NO VALID AXIS ASSIGNED: No valid axis ID is assigned to parameter waxis.

ERROR_START_SPEED_EXCEED_DRIVING_SPEED: The *dwStartSpeed* is larger than or equal to *dwDriveSpeed*.

- ERROR_INVALID_START_SPEED: The value assigned to parameter *dwStartSpeed* is out of range of Speed. Please refer to ps200_set_range() and ps200_get_range_settings().
- ERROR_INVALID_DRIVING_SPEED: The value assigned to parameter *dwDriveSpeed* is out of range of Speed. Please refer to ps200_set_range() and ps200_get_range_settings().
- ERROR_INVALID_JERK: The value assigned to parameter *dwAccelerationRate* is out of range of Acceleration-Increasing-Rate. Please refer to ps200_set_range() and ps200_get_range_settings().
- ERROR_INVALID_DECELERATION_RATE: The value assigned to parameter *dwDecelerationRate* is out of range of Deceleration-Increasing-Rate. Please refer to ps200_set_range() and ps200_get_range settings().
- ERROR_OCCURS_IN_AXIS_X, ERROR_OCCURS_IN_AXIS_Y:

 Indicates that some error happens to AXIS_X, AXIS_Y. Please call
 ps200_get_error_status() for detailed information.
- ERROR MOTION NOT COMPLETE: Indicates the previous motion is not completed.
- ERROR_S_MOVE_START: Cannot start S-curvel moving, please call GetLastError() for further system information.

4.7 ps200_s_moveall

VC6 / BCB6

short ps200_s_moveall(BYTE bCardID, WORD wAxes, DWORD dwStartSpeed[], DWORD dwDriveSpeed[], DWORD dwAccelerationRate[], DWORD dwDecelerationRate[], long FixedPulse[], short wAccCntOffset[] = NULL)

VB6

ps200_s_moveall(ByVal bCardID As Byte, ByVal wAxes As Integer, ByRef dwStartSpeed As Long, ByRef dwDriveSpeed As Long, ByRef dwAccelerationRate As Long, ByRef dwDecelerationRate As Long, ByRef FixedPulse As Long, Optional ByRef wAccCntOffset As Integer = 0) As Integer

Description:

This function starts multiple axes the S-curve, fixed-pulse moving simultaneously.

Parameters:

bCardID: The specific Card ID that is configured with the on-board Dip-Switch.

wAxes: Can be any combination of AXIS X, AXIS Y.

dwStartSpeed[]: The pointer to the **DWORD**-Array that contains Start-Speed of multiple axes.

Different value can be assigned to each axis.

dwDriveSpeed[]: The pointer to the **DWORD**-Array that contains Driving-Speed of multiple axes.

Different value can be assigned to each axis.

dwAccelerationRate[]: The pointer to the **DWORD**-Array that contains Acceleration-Increasing-Rate of multiple axes. Different value can be assigned to each axis.

dwDecelerationRate[]: The pointer to the **DWORD**-Array that contains Deceleration-Increasing-Rate of multiple axes. Different value can be assigned to each axis.

FixedPulse[]: The pointer to the *long*-Array that contains Fixed-Pulse of multiple axes. Different pulse number can be assigned to each axis. The element of this parameter is a signed 32-bits variable, the negative value indicates motion in reverse-direction

wAccCntOffset[]: This optional pointer to the **short**-Array that contains offset of multiple axes. The default setting of **wAccCntOffset[]** is NULL.

Return Code:

SUCCESS NO ERROR: The function returns successfully.

ERROR_INVALID_CARD_ID: There is no active PISO-PS200 card configured with bCardID, or the given Card ID is invalid (for instance, Card ID is assigned to 254).

ERROR_NO_VALID_AXIS_ASSIGNED: No valid axis ID is assigned to parameter waxes.

- ERROR_START_SPEED_EXCEED_DRIVING_SPEED: Some elements in *dwStartSpeed[]* are larger than relative element of *dwDriveSpeed[]*.
- ERROR_INVALID_START_SPEED: The value assigned to some elements of *dwStartSpeed[]* are out of range of Speed. Please refer to ps200_set_range() and ps200_get_range_settings().
- ERROR_INVALID_DRIVING_SPEED: The value assigned to some elements of *dwDriveSpeed[]* are out of range of Speed. Please refer to ps200_set_range() and ps200_get_range_settings().
- ERROR_INVALID_JERK: The value assigned to some elements of **dwAccelerationRate[]** are out of range of Acceleration-Increasing-Rate. Please refer to ps200_set_range() and ps200_get_range_settings().
- ERROR_INVALID_DECELERATION_RATE: The value assigned to some elements of dwDecelerationRate[] are out of range of Deceleration-Increasing-Rate. Please refer to ps200_set_range() and ps200_get_range_settings().
- ERROR_ACCESS_VIOLATION_DATA_COPY: Some system exception occurs while copying memory, please check the pointer-type parameter you assign to this function.
- ERROR_OCCURS_IN_AXIS_X, ERROR_OCCURS_IN_AXIS_Y, ERROR_OCCURS_IN_AXIS_XY:

 Indicates that some error happens to AXIS_xxxx. Please call ps200_get_error_status()

 for detailed information.
- ERROR MOTION NOT COMPLETE: Indicates the previous motion is not completed.
- ERROR_AXES_MOVE_CHECK: Cannot forward the Axes-checking command to system, please call GetLastError() for further system information.
- ERROR_S_MOVE_START: Cannot start S-curve moving, please call GetLastError() for further system information.

Interpolation Moving Functions

5.1 Individual Interpolation Moving

The functions in this chapter provide both trapezoidal and S-curve acceleration/deceleration in 2D/3D linear interpolation moving. And only trapezoidal acceleration/deceleration can be applied to circular interpolation moving.

5.1.1 ps200_t_line2_move

VC6 / BCB6

short ps200_t_line2_move(BYTE bCardID, WORD wMainAxis, WORD wSlaveAxis, DWORD dwStartSpeed, DWORD dwDriveSpeed, DWORD dwAcceleration, DWORD dwDeceleration, long MainAxisFinishPoint, long SlaveAxisFinishPoint, short wAccCntOffset = 0, WORD wSyncMode = DISABLE_BLOCK_OPEARTION)

VB6

ps200_t_line2_move(ByVal bCardID As Byte, ByVal wMainAxis As Integer, ByVal wSlaveAxis As Integer, ByVal dwStartSpeed As Long, ByVal dwDriveSpeed As Long, ByVal dwAcceleration As Long, ByVal dwDeceleration As Long, ByVal MainAxisFinishPoint As Long, ByVal SlaveAxisFinishPoint As Long, Optional ByVal wAccCntOffset As Integer = 0, Optional ByVal wSyncMode As Integer = DISABLE_BLOCK_OPEARTION) As Integer

Description:

This function starts the trapezoidal-profile, 2-dimension linear interpolation moving.

Parameters:

bCardID: The specific Card ID that is configured with the on-board Dip-Switch.

- wMainAxis: The AXIS_X is the only valid main-axis of Interpolation moving. This parameter is reserved for future use, and its setting will be ignored.
- wSlaveAxis: The AXIS_Y is the only valid slave-axis of Interpolation moving. This parameter is reserved for future use, and its setting will be ignored.
- dwStartSpeed: The Start-Speed in trapezoidal-profile moving. This Start-Speed will be applied to main-axis.
- dwDriveSpeed: The Drive-Speed in trapezoidal-profile moving. This Drive-Speed will be applied to main-axis.
- dwAcceleration: The Acceleration in trapezoidal-profile moving. This Acceleration will be applied to main-axis.
- dwDeceleration: The Deceleration in trapezoidal-profile moving. This Deceleration will be applied to main-axis.
- MainAxisFinishPoint: The finish point of AXIS_X. This parameter is the relative offset to the current position. And the negative value indicates that the finish point is in reverse-direction.
- SlaveAxisFinishPoint: The finish point of AXIS_Y. This parameter is the relative offset to the current position. And the negative value indicates that the finish point is in reverse-direction.
- wAccCntOffset: This optional parameter to configure the offset for Acceleration/Deceleration driving.

 The default setting of **wAccCntOffset** is 0.
- wSyncMode: The Block/Non-Block operation mode. This optional parameter is set as DISABLE_BLOCK_OPEARTION by default.

Return Code:

- SUCCESS NO ERROR: The function returns successfully.
- ERROR_INVALID_CARD_ID: There is no active PISO-PS200 card configured with bCardID, or the given Card ID is invalid (for instance, Card ID is assigned to 254).
- ERROR_INVALID_BLOCK_OPEARTION_MODE: Neither DISABLE_BLOCK_OPEARTION nor ENABLE_BLOCK_OPEARTION is assigned to parameter **wSyncMode**.
- ERROR_START_SPEED_EXCEED_DRIVING_SPEED: The *dwStartSpeed* is larger than *dwDriveSpeed*.
- ERROR_INVALID_START_SPEED: The value assigned to parameter *dwStartSpeed* is out of range of Speed. Please refer to ps200_set_range() and ps200_get_range_settings().
- ERROR_INVALID_DRIVING_SPEED: The value assigned to parameter *dwDriveSpeed* is out of range of Speed. Please refer to ps200_set_range() and ps200_get_range_settings().
- ERROR_INVALID_ACCELERATION: The value assigned to parameter *dwAcceleration* is out of range of Acceleration. Please refer to ps200_set_range() and ps200_get_range settings().

- ERROR_INVALID_DECELERATION: The value assigned to parameter *dwDeceleration* is out of range of Deceleration. Please refer to ps200_set_range() and ps200_get_range_settings().
 - **Notice:** In the case, **dwAcceleration** > **dwDeceleration**, the following formula should be satisfied, too.

dwDeceleration > (dwAcceleration x dwDriveSpeed) / 4,000,000.

- ERROR_BLOCK_OP_CONFLICT_WITH_CMPTRIG: Indicates the Block/Non-Block operation cannot co-exist with Compare & Trigger feature. Please disable Compare & Trigger feature with ps200_cmptrig_config().
- ERROR_INTERPOLATION_NOT_COMPLETE: The interpolation moving started before had not completed.
- ERROR_REASSIGN_SYNCH_MODE_COMMAND: The previous Synchronous Operation is not returned.
- ERROR_OCCURS_IN_AXIS_X, ERROR_OCCURS_IN_AXIS_Y, ERROR_OCCURS_IN_AXIS_XY:

 Indicates that some error happens to AXIS_xxxx. Please call ps200_get_error_status()

 for detailed information.
- ERROR MOTION NOT COMPLETE: Indicates the previous motion is not completed.
- ERROR_OVERLAP_EVENT_CREATE: Indicates the Event-Object creating is failed, please call GetLastError() for further system information.
- ERROR_AXES_MOVE_CHECK: Cannot forward the Axes-checking command to system, please call GetLastError() for further system information.
- ERROR_T_LINE2_START: Cannot start trapezoidal 2D interpolation moving, please call GetLastError() for further system information.

5.1.2 ps200_s_line2_move

VC6 / BCB6

short ps200_s_line2_move(BYTE bCardID, WORD wMainAxis, WORD wSlaveAxis, DWORD dwStartSpeed, DWORD dwDriveSpeed, DWORD dwAccelerationRate, DWORD dwDecelerationRate, long MainAxisFinishPoint, long SlaveAxisFinishPoint, short wAccCntOffset = 0, WORD wSyncMode = DISABLE_BLOCK_OPEARTION)

VB6

ps200_s_line2_move(ByVal bCardID As Byte, ByVal wMainAxis As Integer, ByVal wSlaveAxis As Integer, ByVal dwStartSpeed As Long, ByVal dwDriveSpeed As Long, ByVal dwAccelerationRate As Long, ByVal dwDecelerationRate As Long, ByVal MainAxisFinishPoint As Long, ByVal SlaveAxisFinishPoint As Long, Optional ByVal wAccCntOffset As Integer = 0, Optional ByVal wSyncMode As Integer = DISABLE_BLOCK_OPEARTION) As Integer

Description:

This function starts the S-curve, 2-dimension linear interpolation moving.

Parameters:

bCardID: The specific Card ID that is configured with the on-board Dip-Switch.

wMainAxis: The AXIS_X is the only valid main-axis of Interpolation moving. This parameter is reserved for future use, and its setting will be ignored.

wSlaveAxis: The AXIS_Y is the only valid slave-axis of Interpolation moving. This parameter is reserved for future use, and its setting will be ignored.

dwStartSpeed: The Start-Speed in S-curve moving. This Start-Speed will be applied to main-axis.

dwDriveSpeed: The Drive-Speed in S-curve moving. This Drive-Speed will be applied to main-axis.

- dwAccelerationRate: The Acceleration-Increasing-Rate in S-curve moving. The Acceleration will be assigned to maximum value automatically. This Acceleration-Increasing-Rate will be applied to main-axis.
- dwDecelerationRate: The Deceleration-Increasing-Rate in S-curve moving. The Deceleration will be assigned to maximum value automatically. This Acceleration-Increasing-Rate will be applied to main-axis.
- MainAxisFinishPoint: The finish point of AXIS_X. This parameter is the relative offset to the current position. And the negative value indicates that the finish point is in reverse-direction.
- SlaveAxisFinishPoint: The finish point of AXIS_Y. This parameter is the relative offset to the current position. And the negative value indicates that the finish point is in reverse-direction
- wAccCntOffset: This optional parameter to configure the offset for Acceleration/Deceleration driving.

 The default setting of **wAccCntOffset** is 0.

wSyncMode: The Block/Non-Block operation mode. This optional parameter is set as DISABLE_BLOCK_OPEARTION by default.

Return Code:

- SUCCESS_NO_ERROR: The function returns successfully.
- ERROR_INVALID_CARD_ID: There is no active PISO-PS200 card configured with bCardID, or the given Card ID is invalid (for instance, Card ID is assigned to 254).
- ERROR_INVALID_BLOCK_OPEARTION_MODE: Neither DISABLE_BLOCK_OPEARTION nor ENABLE_BLOCK_OPEARTION is assigned to parameter **wSyncMode**.
- ERROR_START_SPEED_EXCEED_DRIVING_SPEED: The *dwStartSpeed* is larger than or equal to *dwDriveSpeed*.
- ERROR_INVALID_START_SPEED: The value assigned to parameter *dwStartSpeed* is out of range of Speed. Please refer to ps200_set_range() and ps200_get_range_settings().
- ERROR_INVALID_DRIVING_SPEED: The value assigned to parameter *dwDriveSpeed* is out of range of Speed. Please refer to ps200_set_range() and ps200_get_range_settings().
- ERROR_INVALID_JERK: The value assigned to parameter *dwAccelerationRate* is out of range of Acceleration Increasing Rate. Please refer to ps200_set_range() and ps200_get_range settings().
- ERROR_INVALID_DECELERATION_RATE: The value assigned to parameter *dwDecelerationRate* is out of range of Deceleration Increasing Rate. Please refer to ps200_set_range() and ps200_get_range_settings().
- ERROR_BLOCK_OP_CONFLICT_WITH_CMPTRIG: Indicates the Block/Non-Block operation cannot co-exist with Compare & Trigger feature. Please disable Compare & Trigger feature with ps200_cmptrig_config().
- ERROR_INTERPOLATION_NOT_COMPLETE: The interpolation moving started before had not completed.
- ERROR_REASSIGN_SYNCH_MODE_COMMAND: The previous Synchronous Operation is not returned.
- ERROR_OCCURS_IN_AXIS_X, ERROR_OCCURS_IN_AXIS_Y, ERROR_OCCURS_IN_AXIS_XY: Indicates that some error happens to AXIS_xxxx. Please call ps200_get_error_status() for detailed information.
- ERROR MOTION NOT COMPLETE: Indicates the previous motion is not completed.
- ERROR_OVERLAP_EVENT_CREATE: Indicates the Event-Object creating is failed, please call GetLastError() for further system information.
- ERROR_AXES_MOVE_CHECK: Cannot forward the Axes-checking command to system, please call GetLastError() for further system information.
- ERROR_S_LINE2_START: Cannot start S-curve 2D interpolation moving, please call GetLastError() for further system information.

5.1.3 ps200_t_arc2_move

VC6 / BCB6

short ps200_t_arc2_move(BYTE bCardID, WORD wMainAxis, WORD wSlaveAxis, DWORD dwStartSpeed, DWORD dwDriveSpeed, DWORD dwAcceleration, WORD wArcDirection, long MainAxisCenterPoint, long SlaveAxisCenterPoint, long MainAxisFinishPoint, long SlaveAxisFinishPoint, short wAccCntOffset = 0, WORD wSyncMode = DISABLE_BLOCK_OPEARTION)

VB6

ps200_t_arc2_move (ByVal bCardID As Byte, ByVal wMainAxis As Integer, ByVal wSlaveAxis As Integer, ByVal dwStartSpeed As Long, ByVal dwDriveSpeed As Long, ByVal dwAcceleration As Long, ByVal wArcDirection As Integer, ByVal MainAxisCenterPoint As Long, ByVal SlaveAxisCenterPoint As Long, ByVal MainAxisFinishPoint As Long, ByVal SlaveAxisFinishPoint As Long, Optional ByVal wAccCntOffset As Integer = 0, Optional ByVal wSyncMode As Integer = DISABLE BLOCK OPEARTION) As Integer

Description:

This function starts the trapezoidal-profile, 2-dimension circular interpolation moving. Only symmetric trapezoidal Acceleration/Deceleration is applied to circular interpolation. The start-point will be the *Origin* of circular-interpolation motion. The *MainAxisCenterPoint* & *SlaveAxisCenterPoint* are center coordinates related to *Origin*; and *MainAxisFinishPoint* & *SlaveAxisFinishPoint* are finish coordinates related to *Origin*. The position tolerance for the specified circular curve is ±1 within the interpolation range. When the value of finish-point reaches the coordinate of *short-axis*, the circular interpolation will be completed. Figure 4 illustrates the finish-point checking of circular interpolation.

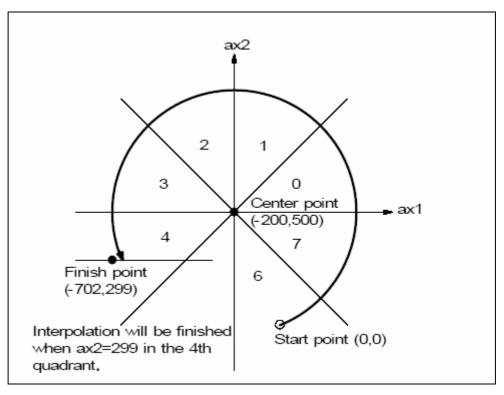


Figure 4 – finish-point checking of circular interpolation

Parameters:

bCardID: The specific Card ID that is configured with the on-board Dip-Switch.

wMainAxis: The AXIS_X is the only valid main-axis of Interpolation moving. This parameter is reserved for future use, and its setting will be ignored.

wSlaveAxis: The AXIS_Y is the only valid slave-axis of Interpolation moving. This parameter is reserved for future use, and its setting will be ignored..

dwStartSpeed: The Start-Speed in trapezoidal-profile moving. This Start-Speed will be applied to main-axis.

dwDriveSpeed: The Drive-Speed in trapezoidal-profile moving. This Drive-Speed will be applied to main-axis.

dwAcceleration: The Acceleration in trapezoidal-profile moving. This Acceleration will be applied to main-axis.

wArcDirection: Clockwise (INTERP_ARC_DIRECTION_CLOCKWISE) or Counter-Clockwise (INTERP_ARC_DIRECTION_COUNTER_CLOCKWISE).

MainAxisCenterPoint: The center point of AXIS_X. This parameter is the relative offset to the current position. And the negative value indicates that the finish point is in reverse-direction.

SlaveAxisCenterPoint: The center point of AXIS_Y. This parameter is the relative offset to the current position. And the negative value indicates that the finish point is in reverse-direction.

MainAxisFinishPoint: The finish point of AXIS_X. This parameter is the relative offset to the current position. And the negative value indicates that the finish point is in reverse-direction.

- SlaveAxisFinishPoint: The finish point of AXIS_Y. This parameter is the relative offset to the current position. And the negative value indicates that the finish point is in reverse-direction.
- wAccCntOffset: This optional parameter to configure the offset for Acceleration/Deceleration driving.

 The default setting of **wAccCntOffset** is 0.
- wSyncMode: The Block/Non-Block operation mode. This optional parameter is set as DISABLE_BLOCK_OPEARTION by default.

Return Code:

- SUCCESS_NO_ERROR: The function returns successfully.
- ERROR_INVALID_CARD_ID: There is no active PISO-PS200 card configured with bCardID, or the given Card ID is invalid (for instance, Card ID is assigned to 254).
- ERROR_INVALID_INTERPOLATION_ARC_DIRECTION: Neither

 INTERP_ARC_DIRECTION_CLOCKWISE nor

 INTERP_ARC_DIRECTION_COUNTER_CLOCKWISE is assigned to parameter

 wArcDirection.
- ERROR_INVALID_BLOCK_OPEARTION_MODE: Neither DISABLE_BLOCK_OPEARTION nor ENABLE BLOCK OPEARTION is assigned to parameter **wSyncMode**.
- ERROR_START_SPEED_EXCEED_DRIVING_SPEED: The *dwStartSpeed* is larger than *dwDriveSpeed*.
- ERROR_INVALID_START_SPEED: The value assigned to parameter *dwStartSpeed* is out of range of Speed. Please refer to ps200_set_range() and ps200_get_range_settings().
- ERROR_INVALID_DRIVING_SPEED: The value assigned to parameter *dwDriveSpeed* is out of range of Speed. Please refer to ps200_set_range() and ps200_get_range_settings().
- ERROR_INVALID_ACCELERATION: The value assigned to parameter *dwAcceleration* is out of range of Acceleration. Please refer to ps200_set_range() and ps200_get_range_settings().
- ERROR_ARC_DECELERATION_POINT_CALCULATE: The path of circular moving is too small.

 Please try to increase the circular-path.
- ERROR_BLOCK_OP_CONFLICT_WITH_CMPTRIG: Indicates the Block/Non-Block operation cannot co-exist with Compare & Trigger feature. Please disable Compare & Trigger feature with ps200_cmptrig_config().
- ERROR_INTERPOLATION_NOT_COMPLETE: The interpolation moving started before had not completed.
- ERROR_REASSIGN_SYNCH_MODE_COMMAND: The previous Synchronous Operation is not returned.
- ERROR_OCCURS_IN_AXIS_X, ERROR_OCCURS_IN_AXIS_Y, ERROR_OCCURS_IN_AXIS_XY:

 Indicates that some error happens to AXIS_xxxx. Please call ps200_get_error_status()

 for detailed information.

- ERROR_MOTION_NOT_COMPLETE: Indicates the previous motion is not completed.
- ERROR_OVERLAP_EVENT_CREATE: Indicates the Event-Object creating is failed, please call GetLastError() for further system information.
- ERROR_AXES_MOVE_CHECK: Cannot forward the Axes-checking command to system, please call GetLastError() for further system information.
- ERROR_T_ARC2_START: Cannot start circular interpolation moving, please call GetLastError() for further system information.

5.2 Continuous Interpolation Moving

The continuous interpolation provides none-stop linear & circular interpolation moving. The continuous interpolation moving is combined with multiple linear & circular interpolation segments. To add arbitrary interpolation segment, only the constant Vector-Speed is applied to continuous-interpolation moving.

The continuous interpolation moving is configured with ps200_conti_interp_begin() and completed with ps200_conti_interp_end(). All settings that are configured with ps200_conti_interp_begin() will be kept in driver until ps200_conti_interp_end() being called. The interpolation segments after ps200_conti_interp_begin() will use these configurations, including axes involved in interpolation-moving and constant Vector-Speed.

To avoid the continuous interpolation to be interrupted, the configurations of next interpolation segment had better be set as soon as possible. The function, ps200_conti_interp_next_ready(), indicates the next interpolation segment is ready to be configured.

In case the continuous-interpolation moving is terminated, you could re-start the uncompleted interpolation segments with INTERP_CONTINUE_START setting in parameter

wContilnterpMoveMode. The typical programming follow-chart is described in Figure 5. Please refer to the 'Conti_Interp' sample.

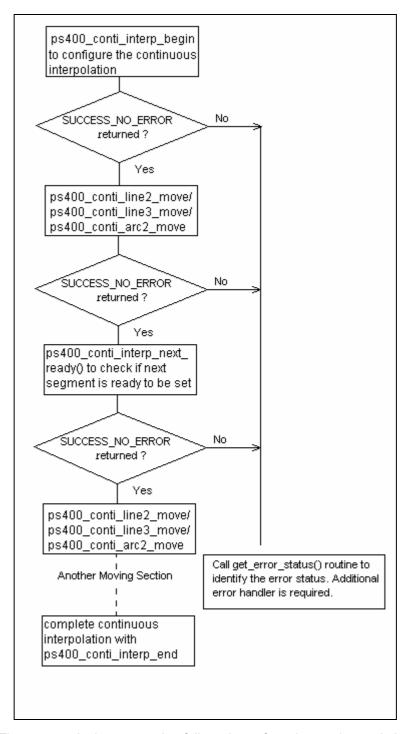


Figure 5 - typical programming follow-chart of continuous-interpolation

5.2.1 ps200_conti_interp_begin

VC6 / BCB6

short ps200_conti_interp_begin(BYTE bCardID, WORD wMainAxis, WORD wSecondAxis, WORD wThirdAxis, DWORD dwConstSpeed)

VB6

ps200_conti_interp_begin(ByVal bCardID As Byte, ByVal wMainAxis As Integer, ByVal wSecondAxis As Integer, ByVal wThirdAxis As Integer, ByVal dwConstSpeed As Long) As Integer

Description:

This function configures the involved axes, the constant vector-speed in continuous interpolation moving.

Parameters:

bCardID: The specific Card ID that is configured with the on-board Dip-Switch.

wMainAxis: The AXIS_X is the only valid main-axis of Interpolation moving. This parameter is reserved for future use, and its setting will be ignored.

wSecondAxis: The AXIS_Y is the only valid second-axis of Interpolation moving. This parameter is reserved for future use, and its setting will be ignored.

wThirdAxis: This parameter is reserved for future use, and its setting will be ignored.

dwConstSpeed: The constant Vector-Speed in continuous interpolation. This parameter should be less than 2,000,000 PPS)

Return Code:

SUCCESS_NO_ERROR: The function returns successfully.

ERROR_INVALID_CARD_ID: There is no active PISO-PS200 card configured with bCardID, or the given Card ID is invalid (for instance, Card ID is assigned to 254).

ERROR_INVALID_DRIVING_SPEED: The value assigned to parameter *dwDriveSpeed* is out of range of Speed. Please refer to ps200_set_range() and ps200_get_range_settings().

ERROR_INTERPOLATION_NOT_COMPLETE: The previous interpolation-moving had not been completed.

ERROR_OCCURS_IN_AXIS_X, ERROR_OCCURS_IN_AXIS_Y, ERROR_OCCURS_IN_AXIS_XY: Indicates that some error happens to AXIS_xxxx. Please call ps200_get_error_status() for detailed information.

ERROR MOTION NOT COMPLETE: Indicates the previous motion is not completed.

- ERROR_AXES_MOVE_CHECK: Cannot forward the Axes-checking command to system, please call GetLastError() for further system information.
- ERROR_INVALID_RANGE: The assigned value is invalid.
- ERROR_RANGE_CHANGE: Cannot change the settings of *Range* register, please call GetLastError() for further system information.
- ERROR_CONTI_INTERP_SET: Cannot configure continuous-interpolation moving, please call GetLastError() for further system information.

5.2.2 ps200_conti_interp_next_ready

VC6 / BCB6

short ps200_conti_interp_next_ready(BYTE bCardID, BYTE *pReady)

VB6

ps200_conti_interp_next_ready(ByVal bCardID As Byte, ByRef pReady As Byte) As Integer

Description:

This function checks if the next interpolation segment is ready to be set.

Parameters:

bCardID: The specific Card ID that is configured with the on-board Dip-Switch.

pReady: The pointer to the memory that stores the ready-status of next interpolation segment.

Return Code:

SUCCESS NO ERROR: The function returns successfully.

ERROR_INVALID_CARD_ID: There is no active PISO-PS200 card configured with bCardID, or the given Card ID is invalid (for instance, Card ID is assigned to 254).

ERROR_CONFIG_IS_NEEDED: The continuous interpolation had not been configured. Please call ps200_conti_interp_begin() first.

ERROR_CONTI_INTERP_NEXT_READY: Cannot get the next-ready status, please call GetLastError() for further system information.

5.2.3 ps200_conti_line2_move

VC6 / BCB6

short ps200_conti_line2_move(BYTE bCardID, long MainAxisFinishPoint, long SlaveAxisFinishPoint, WORD wContiInterpMoveMode)

VB6

ps200_conti_line2_move(ByVal bCardID As Byte, ByVal MainAxisFinishPoint As Long, ByVal SlaveAxisFinishPoint As Long, ByVal wContiInterpMoveMode As Integer) As Integer

Description:

This function starts the constant vector-speed, 2-dimension linear interpolation moving.

Parameters:

bCardID: the specific Card ID that is configured with the on-board Dip-Switch.

MainAxisFinishPoint: The finish point of AXIS_X. This parameter is the relative offset to the current position. And the negative value indicates that the finish point is in reverse-way.

SlaveAxisFinishPoint: The finish point of AXIS_Y. This parameter is the relative offset to the current position. And the negative value indicates that the finish point is in reverse-way

wContilnterpMoveMode:

INTERP_CONTINUE_START: indicates the begin of continuous interpolation moving. INTERP_NEXT_CONTINUOUS_MOTION: indicates the interpolation segment is one part of continuous interpolation moving, and the interrupt of motion checking in involved implicitly.

Return Code:

SUCCESS_NO_ERROR: The function returns successfully.

ERROR_INVALID_CARD_ID: There is no active PISO-PS200 card configured with bCardID, or the given Card ID is invalid (for instance, Card ID is assigned to 254).

ERROR_CONFIG_IS_NEEDED: The continuous interpolation had not been configured. Please call ps200_conti_interp_begin() first.

ERROR_INVALID_CONTINUE_INTERPOLATION_MOTION: Neither INTERP_CONTINUE_START nor INTERP_NEXT_CONTINUOUS_MOTION is assigned to parameter **wContilnterpMoveMode**.

ERROR_OCCURS_IN_AXIS_X, ERROR_OCCURS_IN_AXIS_Y, ERROR_OCCURS_IN_AXIS_XY:

Indicates that some error happens to AXIS_xxxx. Please call ps200_get_error_status()

for detailed information.

- ERROR_CONTI_INTERP_INTERRUPTED: Indicates the continuous interpolation moving is interrupted. This code is returned only when **wContilnterpMoveMode** is set as INTERP_NEXT_CONTINUOUS_MOTION.
- ERROR_MOTION_NOT_COMPLETE: Indicates the previous motion is not completed. This code is returned only when **wContilnterpMoveMode** is set as INTERP_CONTINUE_START.
- ERROR_CONTI_INTERP_NEXT_NOT_READY: Indicates the internal Motion-Control ASIC is not ready to set the next interpolation segment. Please call ps200_conti_interp_next_ready() first.
- ERROR_CONTI_INTERP_LINE2_MOVE: Cannot start ps200_conti_line2_move, please call GetLastError() for further system information.

5.2.4 ps200_conti_arc2_move

VC6 / BCB6

short ps200_conti_arc2_move(BYTE bCardID, WORD wArcDirection, long MainAxisCenterPoint, long SlaveAxisCenterPoint, long MainAxisFinishPoint, long SlaveAxisFinishPoint, WORD wContiInterpMoveMode)

VB6

ps200_conti_arc2_move(ByVal bCardID As Byte, ByVal wArcDirection As Integer, ByVal MainAxisCenterPoint As Long, ByVal SlaveAxisCenterPoint As Long, ByVal MainAxisFinishPoint As Long, ByVal SlaveAxisFinishPoint As Long, ByVal wContiInterpMoveMode As Integer) As Integer

Description:

This function starts the constant vector-speed, 2-dimension linear interpolation moving.

Parameters:

bCardID: The specific Card ID that is configured with the on-board Dip-Switch.

wArcDirection: Clockwise (INTERP_ARC_DIRECTION_CLOCKWISE) or Counter-Clockwise (INTERP_ARC_DIRECTION_COUNTER_CLOCKWISE).

MainAxisCenterPoint: The center point of AXIS_X. This parameter is the relative offset to the current position. And the negative value indicates that the finish point is in reverse-way.

SlaveAxisCenterPoint: The center point of AXIS_Y. This parameter is the relative offset to the current position. And the negative value indicates that the finish point is in reverse-way

MainAxisFinishPoint: The finish point of AXIS_X. This parameter is the relative offset to the current position. And the negative value indicates that the finish point is in reverse-way.

SlaveAxisFinishPoint: The finish point of AXIS_Y. This parameter is the relative offset to the current position. And the negative value indicates that the finish point is in reverse-way wContilnterpMoveMode:

INTERP_CONTINUE_START: indicates the begin of continuous interpolation moving. INTERP_NEXT_CONTINUOUS_MOTION: indicates the interpolation segment is one part of continuous interpolation moving, and the interrupt of motion checking in involved implicitly.

Return Code:

SUCCESS NO ERROR: The function returns successfully.

- ERROR_INVALID_CARD_ID: There is no active PISO-PS200 card configured with bCardID, or the given Card ID is invalid (for instance, Card ID is assigned to 254).
- ERROR_CONFIG_IS_NEEDED: The continuous interpolation had not been configured. Please call ps200_conti_interp_begin() first.
- ERROR_INVALID_CONTINUE_INTERPOLATION_MOTION: Neither INTERP_CONTINUE_START nor INTERP_NEXT_CONTINUOUS_MOTION is assigned to parameter **wContilnterpMoveMode**.
- ERROR_INVALID_INTERPOLATION_ARC_DIRECTION: Neither

 INTERP_ARC_DIRECTION_CLOCKWISE nor

 INTERP_ARC_DIRECTION_COUNTER_CLOCKWISE is assigned to parameter

 wArcDirection.
- ERROR_OCCURS_IN_AXIS_X, ERROR_OCCURS_IN_AXIS_Y, ERROR_OCCURS_IN_AXIS_XY:

 Indicates that some error happens to AXIS_xxxx. Please call ps200_get_error_status()

 for detailed information.
- ERROR_CONTI_INTERP_INTERRUPTED: Indicates the continuous interpolation moving is interrupted. This code is returned only when **wContilnterpMoveMode** is set as INTERP NEXT CONTINUOUS MOTION.
- ERROR_MOTION_NOT_COMPLETE: Indicates the previous motion is not completed. This code is returned only when **wContilnterpMoveMode** is set as INTERP_CONTINUE_START.
- ERROR_CONTI_INTERP_NEXT_NOT_READY: Indicates the internal Motion-Control ASIC is not ready to set the next interpolation segment, please call ps200_conti_interp_next_ready() first.
- ERROR_CONTI_INTERP_ARC2_MOVE: Cannot start ps200_conti_arc2_move, please call GetLastError() for further system information.

5.2.5 ps200_conti_interp_end

VC6 / BCB6

short ps200_conti_interp_end (BYTE bCardID)

VB6

ps200_conti_interp_end (ByVal bCardID As Byte) As Integer

Description:

This function completes the continuous-interpolation moving, and clears the related configurations kept in driver.

Parameters:

bCardID: The specific Card ID that is configured with the on-board Dip-Switch.

Return Code:

SUCCESS NO ERROR: The function returns successfully.

ERROR_INVALID_CARD_ID: There is no active PISO-PS200 card configured with bCardID, or the given Card ID is invalid (for instance, Card ID is assigned to 254).

ERROR INVALID RANGE: The assigned value is invalid.

ERROR_RANGE_CHANGE: cannot change the settings of *Range* register, please call GetLastError() for further system information.

ERROR_CONTI_INTERP_CLEAR: Cannot clear continuous-interpolation settings, please call GetLastError() for further system information.

Other Motion Functions

This chapter introduces several helpful functions, including ps200_stop_move(), ps200_drv_hold() and ps200_drv_start().

6.1 ps200_stop_move

VC6 / BCB6

short ps200_stop_move(BYTE bCardID, WORD wAxis, WORD wStopMode)

VB6

ps200_stop_move(ByVal bCardID As Byte, ByVal wAxis As Integer, ByVal wStopMode As Integer) As Integer

Description:

This function stops current motion with slowdown or stop-sudden mode. When the parameter **wStopMode** is set as STOP_SUDDEN, the Synchronous/Block operation will be enabled implicitly. However, if the parameter **wStopMode** is set as STOP_SLOWDOWN, please call ps200 motion down() to make sure the specific axis stop before starting next motion.

Parameters:

bCardID: The specific Card ID that is configured with the on-board Dip-Switch.

wAxis: Can be one of AXIS_X, AXIS_Y.

wStopMode: STOP_SLOWDOWN or STOP_SUDDEN.

Return Code:

SUCCESS NO ERROR: The function returns successfully.

- ERROR_INVALID_CARD_ID: There is no active PISO-PS200 card configured with bCardID, or the given Card ID is invalid (for instance, Card ID is assigned to 254).
- ERROR_MULTI_AXES_ASSIGNED: Multiple axes are assigned to parameter wAxis.
- ERROR_NO_VALID_AXIS_ASSIGNED: No valid axis ID is assigned to parameter wAxis.
- ERROR_INVALID_STOP_MODE: Neither STOP_SLOWDOWN nor STOP_SUDDEN is assigned to parameter **wStopMode**.
- ERROR_OVERLAP_EVENT_CREATE: Indicates the Event-Object creating is failed, please call GetLastError() for further system information.
- ERROR_MOTION_STOP_SET: Cannot stop current motion, please call GetLastError() for further system information.

6.2 ps200_stop_move_all

VC6 / BCB6

short ps200_stop_move_all(BYTE bCardID, WORD wAxes, WORD wStopMode)

VB₆

ps200_stop_move_all(ByVal bCardID As Byte, ByVal wAxes As Integer, ByVal wStopMode As Integer) As Integer

Description:

This helpful function stops motion of multiple axes. The Synchronous/Block operation IS NOT enabled in this function. Therefore, please call ps200_motion_done() to make sure that all axes are stop before starting next motion.

Parameters:

bCardID: the specific Card ID that is configured with the on-board Dip-Switch.

wAxes: can be any combination of AXIS_X, AXIS_Y.

wStopMode: STOP_SLOWDOWN or STOP_SUDDEN.

Return Code:

SUCCESS_NO_ERROR: The function returns successfully.

ERROR_INVALID_CARD_ID: There is no active PISO-PS200 card configured with bCardID, or the given Card ID is invalid (for instance, Card ID is assigned to 254).

ERROR MULTI AXES ASSIGNED: Invalid axis-combination is assigned to parameter wAxes.

ERROR_INVALID_STOP_MODE: Neither STOP_SLOWDOWN nor STOP_SUDDEN is assigned to parameter **wStopMode**.

ERROR_MOTION_STOP_SET: Cannot stop current motion, please call GetLastError() for further system information.

6.3 ps200_drv_hold

VC6 / BCB6

short ps200_drv_hold(BYTE bCardID, WORD wAxes)

VB6

ps200_ drv_hold(ByVal bCardID As Byte, ByVal wAxes As Integer) As Integer

Description:

This function holds the motion-starting of the involved axes. And these involved axes will start moving simultaneously when ps200 drv start() is called.

Parameters:

bCardID: The specific Card ID that is configured with the on-board Dip-Switch.

wAxes: Can be any combination of AXIS_X, AXIS_Y.

Return Code:

SUCCESS_NO_ERROR: The function returns successfully.

ERROR_INVALID_CARD_ID: There is no active PISO-PS200 card configured with bCardID, or the given Card ID is invalid (for instance, Card ID is assigned to 254).

ERROR_MULTI_AXES_ASSIGNED: Invalid axis-combination is assigned to parameter waxes.

ERROR MOTION NOT COMPLETE: Indicates the previous motion is not completed.

ERROR_DRIVE_HOLD: Cannot hold the motion-starting, please call GetLastError() for further system information.

6.4 ps200_drv_start

VC6 / BCB6

short ps200_drv_start(BYTE bCardID, WORD wAxes)

VB6

ps200_ drv_start(ByVal bCardID As Byte, ByVal wAxes As Integer) As Integer

Description:

This function starts multiple axes simultaneously that are held by ps200_drv_hold().

Parameters:

bCardID: The specific Card ID that is configured with the on-board Dip-Switch.

wAxes: Can be any combination of AXIS_X, AXIS_Y.

Return Code:

SUCCESS NO ERROR: The function returns successfully.

ERROR_INVALID_CARD_ID: There is no active PISO-PS200 card configured with bCardID, or the given Card ID is invalid (for instance, Card ID is assigned to 254).

ERROR MULTI AXES ASSIGNED: Invalid axis-combination is assigned to parameter waxes.

ERROR_HOLD_AXES_NOT_MATCH: The axes that will to be started are not match to the axes that are held by ps200_drv_hold().

ERROR_DRIVE_START: Cannot start motion of held axes, please call GetLastError() for further system information.

CHAPTER 7

Advanced Motion Configurations

This chapter introduces some advanced features, including variable-ring counter, manual-pulse-generator, compare-and-trigger and the synchronous-action between axes. The interrupt factors and the axis-related events are introduced in this chapter, too.

The advanced features are specific features, and maybe not co-exist with normal operation. It's recommended to disable these functions when they are not needed.

7.1 ps200_set_vring

VC6 / BCB6

short ps200_set_vring(BYTE bCardID, WORD wAxis, WORD wVRINGEnable, DWORD dwRingValue)

VB6

ps200_set_vring(ByVal bCardID As Byte, ByVal wAxis As Integer, ByVal wVRINGEnable As Integer, ByVal dwRingValue As Long) As Integer

Description:

This function enables and configures the variable-ring feature for both logic-command and encoder-position counters. After enabling variable-ring feature, these two counters will be reset to zero automatically.

Parameters:

bCardID: The specific Card ID that is configured with the on-board Dip-Switch.

wAxis: Can be one of AXIS_X, AXIS_Y.

wVRINGEnable: VARIABLE_RING_ENABLE_FEATURE or VARIABLE_RING_DISABLE_FEATURE.

dwRingValue: The total numbers that counter can count. (2 < dwRingValue).

For instance, assigning 10,000 to dwRingValue indicates the operation of ring-counter

will be: increasing in forward direction ... \rightarrow 9998 \rightarrow 9999 \rightarrow 0 \rightarrow 1 \rightarrow ...

decreasing in reserve direction $\dots \rightarrow 1 \rightarrow 0 \rightarrow 9999 \rightarrow 9998 \rightarrow \dots$

Return Code:

SUCCESS_NO_ERROR: The function returns successfully.

ERROR_INVALID_CARD_ID: There is no active PISO-PS200 card configured with bCardID, or the given Card ID is invalid (for instance, Card ID is assigned to 254).

ERROR MULTI AXES ASSIGNED: Multiple axes are assigned to parameter wAxis.

ERROR NO VALID AXIS ASSIGNED: No valid axis ID is assigned to parameter wAxis.

ERROR_INVALID_RING_COUNTER: Indicates the parameter *dwRingValue* is less than 2.

ERROR_INVALID_FILTER_ENABLE: Neither VARIABLE_RING_ENABLE_FEATURE nor VARIABLE_RING_DISABLE_FEATURE is assigned to parameter *wVRINGEnable*.

- ERROR_CONFLICT_WITH_SOFTLIMIT: Indicates that the AXIS-Internal Comparators are used for software-limit. Please disable software-limit feature with ps200_set_softlimit().
- ERROR_CONFLICT_WITH_CMPTRIG: Indicates that the ASIC-Internal Comparators are used for Conpare & Trigger feature. Please disable Compare & Trigger feature with ps200_cmptrig_config().
- ERROR_CONFLICT_WITH_SYNCH_ACTION: Indicates that the ASIC-Internal Comparators are used as the condition of Synchronous-Action. Please disable synchronous-condition with ps200_set_synch().
- ERROR_VRING_SET: Cannot enable/configure the variable-ring feature, please call GetLastError() for further system information.

7.2 ps200_set_mpg

VC6 / BCB6

short ps200_set_mpg(BYTE bCardID, WORD wAxis, WORD wEXPConfig, DWORD dwFixedPulse, DWORD dwSpeed, DWORD dwMaxMPGFreq)

VB6

ps200_set_mpg(ByVal bCardID As Byte, ByVal wAxis As Integer, ByVal wEXPConfig As Integer, ByVal dwFixedPulse As Long, ByVal dwSpeed As Long, ByVal dwMaxMPGFreq As Long) As Integer

Description:

This function enables and configures the manual-pulse-generator feature. After enabling manual-pulse-generator feature, the constant-speed motion will be started when every pulse is sent from external manual-pulse-generator.

Parameters:

bCardID: The specific Card ID that is configured with the on-board Dip-Switch.

wAxis: Can be one of AXIS X, AXIS Y.

wEXPConfig: EXP AB PHASE MPG or EXP DISABLE FEATURE.

dwFixedPulse: Indicates the numbers of pulse will be output when each pulse is sent from manual-pulse-generator. For instance, assigning 5 to this parameter, 5 pulses will be output when each pulse is sent from external manual-pulse-generator.

dwSpeed: The constant-speed of output pulse.

dwMaxMPGFreq: The maximum frequency of the manual-pulse-generator. Please check the datasheet of manual-pulse-generator.

Notice: the following formula is needed to be satisfied:

dwSpeed dwMaxMPGFreq x dwFixedPulse x 2.

Return Code:

SUCCESS_NO_ERROR: The function returns successfully.

ERROR_INVALID_CARD_ID: There is no active PISO-PS200 card configured with bCardID, or the given Card ID is invalid (for instance, Card ID is assigned to 254).

ERROR_MULTI_AXES_ASSIGNED: Multiple axes are assigned to parameter waxis.

ERROR NO VALID AXIS ASSIGNED: No valid axis ID is assigned to parameter waxis.

ERROR_INVALID_MPG_EXP_CONFIG: Neither EXP_AB_PHASE_MPG nor

EXP DISABLE FEATUR is assigned to parameter wEXPConfig.

ERROR_INVALID_MPG_SPEED: The value assigned to parameter *dwSpeed* is out of range of Speed or is less than **2** x *dwMaxMPGFreq* x *dwFixedPulse*.

ERROR_MPG_SET: Cannot enable/configure the manual-pulse-generator, please call GetLastError() for further system information.

7.3 ps200_set_int_factor

VC6 / BCB6

short ps200_set_int_factor(BYTE bCardID, WORD wAxis, WORD wIntFactor)

VB₆

ps200_set_int_factor(ByVal bCardID As Byte, ByVal wAxis As Integer, ByVal wIntFactor As Integer) As Integer

Description:

This function configures the motion-related interrupt-factors. Please call ps200_get_int_status() to get the relevant interrupt-status;

Parameters:

bCardID: The specific Card ID that is configured with the on-board Dip-Switch.

wAxis: Can be one of AXIS_X, AXIS_Y.

wIntFactor: The interrupt factor can be the combination of following settings:

INT FACTOR DISABLE: disables all interrupt factors.

INT_FACTOR_PULSE: interrupt will be triggered when pulse is at its active level.

For instance, if the PULSE_LOGIC_ACTIVE_HIGH is configured in

 $\verb|ps200_set_p|s_cfg()|, the interrupt will raised at each raising-edge of output-pulse.$

INT_FACTOR_EXCEED_CMP_NEGATIVE: interrupt will be triggered while the content of logic-command/encoder-position counter is larger than COMP- comparator.

INT_FACTOR_LESS_CMP_NEGATIVE: interrupt will be triggered while the content of logic-command/encoder-position counter is less than COMP- comparator.

INT_FACTOR_LESS_CMP_POSITIVE: interrupt will be triggered while the content of logic-command/encoder-position counter is less than COMP+ comparator.

INT_FACTOR_EXCEED_CMP_POSITIVE: interrupt will be triggered while the content of logic-command/encoder-position counter is larger than COMP+ comparator.

INT_FACTOR_END_CONST_SPEED_MOVE: interrupt will be triggered when the constant-speed moving is completed.

INT_FACTOR_START_CONST_SPEED_MOVE: interrupt will be triggered when the constant-speed moving is started.

INT_FACTOR_END_DRIVING: interrupt will be triggered when the motion is completed.

Notice:

If the INT_FACTOR_START_CONST_SPEED_MOVE is set, the interrupt will be triggered both at the end of Acceleration and Deceleration.

Return Code:

- SUCCESS_NO_ERROR: The function returns successfully.
- ERROR_INVALID_CARD_ID: There is no active PISO-PS200 card configured with bCardID, or the given Card ID is invalid (for instance, Card ID is assigned to 254).
- ERROR_MULTI_AXES_ASSIGNED: Multiple axes are assigned to parameter wAxis.
- ERROR_NO_VALID_AXIS_ASSIGNED: No valid axis ID is assigned to parameter wAxis.
- ERORR_INVALID_INT_FACTOR: Indicates the invalid interrupt factor is assigned to parameter **wIntFactor**.
- ERROR_CONFLICT_WITH_CMPTRIG: Indicates the Compare-and-Trigger feature is enabled, and interrupt-factor cannot co-exist with this feature. Please call ps200_cmptrig_config() to disable Compare-and-Trigger feature.
- ERROR_INT_FACTOR_SET: Cannot enable/configure the specific interrupt factor, please call GetLastError() for further system information.

7.4 ps200_int_event_config

VC6 / BCB6

short ps200_int_event_config(BYTE bCardID, WORD wIntEventEnable, HANDLE pEventHandle[])

Description:

This function binds the Event-objects to the motion-related interrupts. The Event-object will be raised when the motion-related interrupts are triggered on the relative axis. Please refer to the 'INT_EVENT' sample.

Parameters:

bCardID: The specific Card ID that is configured with the on-board Dip-Switch.

pEventHandle: The pointer to the *HANDLE*-Array that contains Event Object of each axis. Therefore, this used-provided array must contain 4 *HANDLE* elements. For instance, add the following code to declare the *HANDLE*-Array:

HANDLE EventHandle[4];

wintEventEnable: INT_EVENT_ENABLE_FEATURE or INT_EVENT_DISABLE_FEATURE.

Return Code:

SUCCESS NO ERROR: The function returns successfully.

ERROR_INVALID_CARD_ID: There is no active PISO-PS200 card configured with bCardID, or the given Card ID is invalid (for instance, Card ID is assigned to 254).

ERROR_MULTI_AXES_ASSIGNED: Multiple axes are assigned to parameter wAxis.

ERROR NO VALID AXIS ASSIGNED: No valid axis ID is assigned to parameter waxis.

ERROR_INVALID_EVENT_ENABLE: Neither INT_EVENT_ENABLE_FEATURE nor INT_EVENT_DISABLE_FEATURE is assigned to parameter **wSyncEnable**.

ERROR_ACCESS_VIOLATION_DATA_COPY: Some system exception occurs while copying memory, please check the pointer-type parameter you assign to this function.

ERROR_INT_EVENT_CREATE: Indicates the Event-object creating is failed. Please call GetLastError() for further system information.

ERROR_INT_EVENT_ATTACH: Cannot hind the Event-objects, please call GetLastError() for further system information.

ERROR_INT_EVENT_DETTACH: Cannot release the Event-objects, please call GetLastError() for further system information.

CHAPTER 8

Miscellaneous Functions

This chapter introduces some functions that are hard to be cataloged, including setting the logic-command counter and encoder-position counter, triangle prevention of trapezoidal-profile fixed-pulse driving, changing driving-speed while trapezoidal-profile moving and updating the total numbers of output pulse.

8.1 ps200_t_change_v

VC6/BCB6

short ps200_t_change_v(BYTE bCardID, WORD wAxis, DWORD dwDriveSpeed, DWORD dwAcceleration, DWORD dwDeceleration)

VB6

ps200_t_change_v(ByVal bCardID As Byte, ByVal wAxis As Integer, ByVal dwDriveSpeed As Long, ByVal dwAcceleration As Long, ByVal dwDeceleration As Long) As Integer

Description:

This function changes the Drive-Speed during trapezoidal-profile moving. The optional parameters, dwAcceleration and dwDeceleration, help to determine the rate of change of velocity.

Parameters:

bCardID: The specific Card ID that is configured with the on-board Dip-Switch.

wAxis: Can be one of AXIS_X, AXIS_Y.

dwDriveSpeed: The Drive-Speed in trapezoidal-profile moving.

dwAcceleration: The Acceleration in trapezoidal-profile moving. By default, this optional parameter is set as 0 to keep the current acceleration settings.

dwDeceleration: The Deceleration in trapezoidal-profile moving. By default, this optional parameter is set as 0 to keep the current deceleration settings.

Return Code:

- SUCCESS_NO_ERROR: The function returns successfully.
- ERROR_INVALID_CARD_ID: There is no active PISO-PS200 card configured with bCardID, or the given Card ID is invalid (for instance, Card ID is assigned to 254).
- ERROR MULTI AXES ASSIGNED: Multiple axes are assigned to parameter waxis.
- ERROR_NO_VALID_AXIS_ASSIGNED: No valid axis ID is assigned to parameter wAxis.
- ERROR_INVALID_DRIVING_SPEED: The value assigned to parameter *dwDriveSpeed* is out of range of Speed. Please refer to ps200_set_range() and ps200_get_range_settings().
- ERROR_INVALID_ACCELERATION: The value assigned to parameter *dwAcceleration* is out of range of Acceleration. Please refer to ps200_set_range() and ps200_get_range settings().
- ERROR_INVALID_DECELERATION: The value assigned to parameter *dwDeceleration* is out of range of Deceleration. Please refer to ps200_set_range() and ps200_get_range settings().
 - **Notice:** In the case, **dwAcceleration** > **dwDeceleration**, the following formula should be satisfied, too.
 - dwDeceleration > (dwAcceleration x dwDriveSpeed) / 4,000,000.
- ERROR_SPEED_CHANGE_FAIL_IN_ACC_DEC: Indicates the Drive-Speed cannot be changed during Acceleration/Deceleration.
- ERROR_INVALID_OPERATION_IN_S_CURVE: Indicates the Drive-Speed cannot be applied to S-curve moving.
- ERROR_NOT_CONSTANT_SPEED_IN_T_MOVE: Indicates the Drive-Speed cannot be changed in non-constant speed area of trapezoidal-profile moving.
- ERROR_T_DRIVING_SPEED_CHANGE: Cannot change the Drive-Speed, please call GetLastError() for further system information.

8.2 ps200_t_set_avtri

VC6 / BCB6

short ps200_t_set_avtri(BYTE bCardID, WORD wAxis, WORD wAvTriCfg)

VB6

ps200_t_set_avtri(ByVal bCardID As Byte, ByVal wAxis As Integer, ByVal wAvTriCfg As Integer) As Integer

Description:

This function enables the triangle prevention of fixed-pulse, trapezoidal-profile moving. After enabling this feature, the Motion-Control ASIC will determine the deceleration-point by the following formula:

Numbers of output pulse 2 x (pulse number at Acceleration + pulse number at Deceleration).

Parameters:

bCardID: The specific Card ID that is configured with the on-board Dip-Switch.

wAxis: Can be one of AXIS_X, AXIS_Y.

wAvTriCfg: AVOID_TRIANGLE_ENABLE_FEATURE or AVOID_TRIANGLE_DISABLE_FEATURE.

Return Code:

SUCCESS_NO_ERROR: The function returns successfully.

ERROR_INVALID_CARD_ID: There is no active PISO-PS200 card configured with bCardID, or the given Card ID is invalid (for instance, Card ID is assigned to 254).

ERROR MULTI AXES ASSIGNED: Multiple axes are assigned to parameter waxis.

ERROR_NO_VALID_AXIS_ASSIGNED: No valid axis ID is assigned to parameter wAxis.

ERROR_INVALID_AVOID_TRIANGLE_CONFIG: Neither AVOID_TRIANGLE_ENABLE_FEATURE nor AVOID_TRIANGLE_DISABLE_FEATURE is assigned to parameter **wAvTriCfg**.

ERROR_T_AVOID_TRIANGLE_SET: Cannot set the avoid-triangle feature, please call GetLastError() for further system information.

8.3 ps200_change_p

VC6 / BCB6

short ps200_change_p(BYTE bCardID, WORD wAxis, DWORD dwP)

VB6

ps200_change_p(ByVal bCardID As Byte, ByVal wAxis As Integer, ByVal dwP As Long) As Integer

Description:

This function changes the total numbers of output pulse during moving.

Parameters:

bCardID: The specific Card ID that is configured with the on-board Dip-Switch.

wAxis: Can be one of AXIS_X, AXIS_Y. dwP: The total numbers of output pulse.

Return Code:

SUCCESS NO ERROR: The function returns successfully.

ERROR_INVALID_CARD_ID: There is no active PISO-PS200 card configured with bCardID, or the given Card ID is invalid (for instance, Card ID is assigned to 254).

ERROR MULTI AXES ASSIGNED: Multiple axes are assigned to parameter waxis.

ERROR_NO_VALID_AXIS_ASSIGNED: No valid axis ID is assigned to parameter wAxis.

ERROR_CONFLICT_WITH_INTERPOLATION_MOVE: Indicates the finish-point of interpolation moving cannot be changed dynamically.

ERROR_OUTPUT_PULSE_CHANGE: Cannot change total number of output pulse, please call GetLastError() for further system information.

8.4 ps200_set_cmdcounter

VC6 / BCB6

short ps200_set_cmdcounter(BYTE bCardID, WORD wAxis, long IData)

VB₆

ps200_set_cmdcounter((ByVal bCardID As Byte, ByVal wAxis As Integer, ByVal IData As Long)
As Integer

Description:

This function set the content of logic-command counter.

Parameters:

bCardID: The specific Card ID that is configured with the on-board Dip-Switch.

wAxis: Can be one of AXIS_X, AXIS_Y.

IData: The value to be set to logic-command counter.

Return Code:

SUCCESS_NO_ERROR: The function returns successfully.

ERROR_INVALID_CARD_ID: There is no active PISO-PS200 card configured with bCardID, or the given Card ID is invalid (for instance, Card ID is assigned to 254).

ERROR MULTI AXES ASSIGNED: Multiple axes are assigned to parameter waxis.

ERROR_NO_VALID_AXIS_ASSIGNED: No valid axis ID is assigned to parameter wAxis.

ERROR_CMD_COUNTER_SET: Cannot set the logic-command counter, please call GetLastError() for further system information.

8.5 ps200_set_position

VC6 / BCB6

short ps200_set_position(BYTE bCardID, WORD wAxis, DWORD IData)

VB₆

ps200_set_position((ByVal bCardID As Byte, ByVal wAxis As Integer, ByVal IData As Long) As Integer

Description:

This function set the content of encoder-position counter.

Parameters:

bCardID: The specific Card ID that is configured with the on-board Dip-Switch.

wAxis: Can be one of AXIS_X, AXIS_Y.

IData: The value to be set to encoder-position counter.

Return Code:

SUCCESS NO ERROR: The function returns successfully.

ERROR_INVALID_CARD_ID: There is no active PISO-PS200 card configured with bCardID, or the given Card ID is invalid (for instance, Card ID is assigned to 254).

ERROR MULTI AXES ASSIGNED: Multiple axes are assigned to parameter waxis.

ERROR_NO_VALID_AXIS_ASSIGNED: No valid axis ID is assigned to parameter wAxis.

ERROR_POS_COUNTER_SET: Cannot set the encoder-position counter, please call GetLastError() for further system information.

Status

This chapter introduces functions to get the status of PISO-PS200, including ps200_motion_done(), ps200_get_cmdcounter(), ps200_get_position(), ps200_get_speed(), ps200_get_acc(), ps200_get_latch(),ps200_get_mdi_status(),ps200_get_in3(),ps200_get_int_status() and ps200_get_error_status().

9.1 ps200_motion_done

VC6 / BCB6

short ps200_motion_done(BYTE bCardID, WORD wAxis, BYTE* pDone, WORD* pStopStatus)

VB6

ps200_motion_done(ByVal bCardID As Byte, ByVal wAxis As Integer, ByRef pDone As Byte, ByRef pStopStatus As Integer) As Integer

Description:

This function checks the completion of motion and reports the cause of motion-completion.

Parameters:

bCardID: the specific Card ID that is configured with the on-board Dip-Switch.

wAxis: can be one of AXIS_X, AXIS_Y.

pDone: The pointer to the memory that stores the motion-status. The motion-status will be

MOTION DONE: the specific axis is stop.

MOTION_NOT_DONE: the specific axis is driving.

pStopStatus: The pointer to the memory that stores the cause of motion-completion, including DRIVE_FINISH_WITH_SW_LIMIT_POSITIVE: reaches software limit in forward direction and stops

DRIVE_FINISH_WITH_SW_LIMIT_NEGATIVE: reaches software limit in reverse direction and stops

DRIVE_FINISH_WITH_STOP_COMMAND: the stop command is executed.

DRIVE_FINISH_OUTPUT_FIXED_PULSE: completion of fixed-pulse moving.

DRIVE_FINISH_WITH_AUTO_HOME: completion of automatic-home-search.

DRIVE_FINISH_WITH_LIMIT_POSITIVE: reaches hardware limit in forward direction and stops

DRIVE_FINISH_WITH_LIMIT_NEGATIVE: reaches hardware limit in reverse direction and stops

DRIVE_FINISH_WITH_ALARM: the ALARM feature is enabled and is active to stop driving.

DRIVE_FINISH_WITH_EMG: the driving is stopped when EMG is active.

Return Code:

SUCCESS_NO_ERROR: The function returns successfully.

ERROR_INVALID_CARD_ID: There is no active PISO-PS200 card configured with bCardID, or the given Card ID is invalid (for instance, Card ID is assigned to 254).

ERROR_MULTI_AXES_ASSIGNED: Multiple axes are assigned to parameter wAxis.

ERROR_NO_VALID_AXIS_ASSIGNED: No valid axis ID is assigned to parameter wAxis.

ERROR_ACCESS_VIOLATION_DATA_COPY: Some system exception occurs while copying memory, please check the pointer-type parameter you assign to this function.

ERROR_MOTION_DONE_GET: Cannot get motion status, please call GetLastError() for further system information.

9.2 ps200_get_cmdcounter

VC6 / BCB6

short ps200_get_cmdcounter(BYTE bCardID, WORD wAxis, long* pData)

VB6

ps200_get_cmdcounter(ByVal bCardID As Byte, ByVal wAxis As Integer, ByRef pData As Long)
As Integer

Description:

This function gets the content of logic-command counter.

Parameters:

bCardID: The specific Card ID that is configured with the on-board Dip-Switch.

wAxis: Can be one of AXIS_X, AXIS_Y.

pData: The pointer to the memory that stores logic-command counter.

Return Code:

SUCCESS_NO_ERROR: The function returns successfully.

ERROR_INVALID_CARD_ID: There is no active PISO-PS200 card configured with bCardID, or the given Card ID is invalid (for instance, Card ID is assigned to 254).

ERROR MULTI AXES ASSIGNED: Multiple axes are assigned to parameter waxis.

ERROR_NO_VALID_AXIS_ASSIGNED: No valid axis ID is assigned to parameter wAxis.

ERROR_ACCESS_VIOLATION_DATA_COPY: Some system exception occurs while copying memory, please check the pointer-type parameter you assign to this function.

ERROR_CMD_COUNTER_GET: Cannot get the logic-command counter, please call GetLastError() for further system information.

9.3 ps200_get_position

VC6 / BCB6

short ps200_get_position(BYTE bCardID, WORD wAxis, long* pData)

VB₆

ps200_get_position(ByVal bCardID As Byte, ByVal wAxis As Integer, ByRef pData As Long) As Integer

Description:

This function gets the content of encoder-position counter.

Parameters:

bCardID: The specific Card ID that is configured with the on-board Dip-Switch.

wAxis: Can be one of AXIS_X, AXIS_Y.

pData: The pointer to the memory that stores encoder-position counter.

Return Code:

SUCCESS NO ERROR: The function returns successfully.

ERROR_INVALID_CARD_ID: There is no active PISO-PS200 card configured with bCardID, or the given Card ID is invalid (for instance, Card ID is assigned to 254).

ERROR MULTI AXES ASSIGNED: Multiple axes are assigned to parameter waxis.

ERROR NO VALID AXIS ASSIGNED: No valid axis ID is assigned to parameter wAxis.

ERROR_ACCESS_VIOLATION_DATA_COPY: Some system exception occurs while copying memory, please check the pointer-type parameter you assign to this function.

ERROR_POS_COUNTER_GET: Cannot get the encoder-position counter, please call GetLastError() for further system information.

9.4 ps200_get_speed

VC6 / BCB6

short ps200_get_speed(BYTE bCardID, WORD wAxis, DWORD* pSpeed)

VB₆

ps200_get_speed(ByVal bCardID As Byte, ByVal wAxis As Integer, ByRef pSpeed As Long) As Integer

Description:

This function gets the speed of current motion.

Parameters:

bCardID: The specific Card ID that is configured with the on-board Dip-Switch.

wAxis: Can be one of AXIS_X, AXIS_Y.

pSpeed: The pointer to the memory that stores speed of current motion.

Return Code:

SUCCESS NO ERROR: The function returns successfully.

ERROR_INVALID_CARD_ID: There is no active PISO-PS200 card configured with bCardID, or the given Card ID is invalid (for instance, Card ID is assigned to 254).

ERROR MULTI AXES ASSIGNED: Multiple axes are assigned to parameter waxis.

ERROR NO VALID AXIS ASSIGNED: No valid axis ID is assigned to parameter wAxis.

ERROR_ACCESS_VIOLATION_DATA_COPY: Some system exception occurs while copying memory, please check the pointer-type parameter you assign to this function.

ERROR_SPEED_GET: Cannot get the current speed, please call GetLastError() for further system information.

9.5 ps200_get_acc

VC6 / BCB6

short ps200_get_acc(BYTE bCardID, WORD wAxis, DWORD* pAcc)

VB₆

ps200_get_acc(ByVal bCardID As Byte, ByVal wAxis As Integer, ByRef pAcc As Long) As Integer

Description:

This function gets the acceleration of current motion.

Parameters:

bCardID: The specific Card ID that is configured with the on-board Dip-Switch.

wAxis: Can be one of AXIS_X, AXIS_Y.

pAcc: The pointer to the memory that stores acceleration of current motion.

Return Code:

SUCCESS NO ERROR: The function returns successfully.

ERROR_INVALID_CARD_ID: There is no active PISO-PS200 card configured with bCardID, or the given Card ID is invalid (for instance, Card ID is assigned to 254).

ERROR MULTI AXES ASSIGNED: Multiple axes are assigned to parameter waxis.

ERROR NO VALID AXIS ASSIGNED: No valid axis ID is assigned to parameter wAxis.

ERROR_ACCESS_VIOLATION_DATA_COPY: Some system exception occurs while copying memory, please check the pointer-type parameter you assign to this function.

ERROR_ACCELERATION_GET: cannot get the current acceleration, please call GetLastError() for further system information.

9.6 ps200_get_mdi_status

VC6 / BCB6

short ps200_get_mdi_status(BYTE bCardID, WORD wAxis, WORD* pDIStatus)

VB₆

ps200_get_mdi_status(ByVal bCardID As Byte, ByVal wAxis As Integer, ByRef pDIStatus As Integer) As Integer

Description:

This function checks the status of motion-related digital inputs.

Parameters:

bCardID: The specific Card ID that is configured with the on-board Dip-Switch.

wAxis: Can be one of AXIS_X, AXIS_Y.

pDIStatus: The pointer to the memory that stores the motion-related digital inputs. The value stored in this parameter may be the combination of following status:

DI STATUS ACTIVE DRIVING: indicates the specific axis is driving.

DI STATUS ACTIVE LMTP: the hardware limit in forward direction is active.

DI STATUS ACTIVE LMTM: the hardware limit in reverse direction is active.

DI_STATUS_ACTIVE_EMG: the EMG signal is active.

DI STATUS ACTIVE ALARM: the ALARM signal is enabled and active.

DI STATUS ACTIVE HOME: the Home (ORG) signal is active.

DI STATUS ACTIVE NEARHOME: the Near-Home (NORG) signal is active.

DI STATUS ACTIVE INP: the INP signal is enabled and active.

DI_STATUS_ACTIVE_INDEX: The Z-Phase/INDEX signal is active.

Return Code:

SUCCESS_NO_ERROR: The function returns successfully.

ERROR_INVALID_CARD_ID: There is no active PISO-PS200 card configured with bCardID, or the given Card ID is invalid (for instance, Card ID is assigned to 254).

ERROR_MULTI_AXES_ASSIGNED: Multiple axes are assigned to parameter wAxis.

ERROR NO VALID AXIS ASSIGNED: No valid axis ID is assigned to parameter waxis.

ERROR_ACCESS_VIOLATION_DATA_COPY: Some system exception occurs while copying memory, please check the pointer-type parameter you assign to this function.

ERROR_DI_STATUS_GET Cannot get motion-related digital inputs, please call GetLastError() for further system information.

9.7 ps200_get_in3

VC6 / BCB6

short ps200_get_in3(BYTE bCardID, WORD wAxis, BYTE* pIN3Status)

VB6

ps200_get_in3(ByVal bCardID As Byte, ByVal wAxis As Integer, ByRef pIN3Status As Byte) As Integer

Description:

This function gets the status of digital input *IN3*.

Parameters:

bCardID: The specific Card ID that is configured with the on-board Dip-Switch.

wAxis: Can be one of AXIS_X, AXIS_Y.

pIN3Status: The pointer to the memory that stores the input of IN3. The value stored in this parameter will be 0x01 or 0x00.

Return Code:

SUCCESS NO ERROR: The function returns successfully.

ERROR_INVALID_CARD_ID: There is no active PISO-PS200 card configured with bCardID, or the given Card ID is invalid (for instance, Card ID is assigned to 254).

ERROR MULTI AXES ASSIGNED: Multiple axes are assigned to parameter wAxis.

ERROR_NO_VALID_AXIS_ASSIGNED: No valid axis ID is assigned to parameter wAxis.

ERROR_ACCESS_VIOLATION_DATA_COPY: Some system exception occurs while copying memory, please check the pointer-type parameter you assign to this function.

ERROR_IN3_GET: Cannot get the digital input *IN3*, please call GetLastError() for further system information.

9.8 ps200_get_int_status

VC6 / BCB6

short ps200_get_int_status(BYTE bCardID, WORD wAxis, WORD* pIntStatus)

VB₆

ps200_get_int_status(ByVal bCardID As Byte, ByVal wAxis As Integer, ByRef pIntStatus As Integer) As Integer

Description:

This function gets the status of interrupt factors.

Parameters:

bCardID: The specific Card ID that is configured with the on-board Dip-Switch.

wAxis: Can be one of AXIS_X, AXIS_Y.

plntStatus: The pointer to the memory that stores the status of interrupt factors, including

INT_STATUS_EXCEED_CMP_NEGATIVE,

INT_STATUS_LESS_CMP_NEGATIVE,

INT STATUS LESS CMP POSITIVE,

INT STATUS EXCEED CMP POSITIVE,

INT_STATUS_END_CONST_SPEED_MOVE,

INT STATUS START CONST SPEED MOVE,

INT STATUS END DRIVING

Please refer to ps200_set_int_factor() for the setting of relative interrupt factors.

Return Code:

SUCCESS NO ERROR: The function returns successfully.

ERROR_INVALID_CARD_ID: There is no active PISO-PS200 card configured with bCardID, or the given Card ID is invalid (for instance, Card ID is assigned to 254).

ERROR MULTI AXES ASSIGNED: Multiple axes are assigned to parameter waxis.

ERROR NO VALID AXIS ASSIGNED: No valid axis ID is assigned to parameter waxis.

ERROR_ACCESS_VIOLATION_DATA_COPY: Some system exception occurs while copying memory, please check the pointer-type parameter you assign to this function.

ERROR_INT_STATUS_GET: Cannot get the status of interrupt, please call GetLastError() for further system information.

9.9 ps200_get_error_status

VC6 / BCB6

short ps200_get_error_status(BYTE bCardID, WORD wAxis, WORD* pErrorStatus)

VB₆

ps200_get_error_status(ByVal bCardID As Byte, ByVal wAxis As Integer, ByRef pErrorStatus As Integer) As Integer

Description:

This function gets the error-status of specific axis.

Parameters:

bCardID: The specific Card ID that is configured with the on-board Dip-Switch.

wAxis: Can be one of AXIS_X, AXIS_Y.

pErrorStatus: The pointer to the memory that stores the error status, including

DRIVE ERROR STATUS SLMTP: error caused by software limit in forward direction.

DRIVE_ERROR_STATUS_SLMTM: error cause by software limit in reverse direction.

DRIVE_ERROR_STATUS_LMTP: error caused by hardware limit in forward direction.

DRIVE ERROR STATUS LMTM: error caused by hardware limit in reverse direction.

DRIVE_ERROR_STATUS_ALARM: error caused by ALARM signal.

DRIVE ERROR STATUS EMG: error caused by EMG signal.

DRIVE ERROR STATUS HOME: error caused by execution of automatic-home-search.

The Z-Phase/INDEX is already active at the start of Automatic-Home-Search Step-3.

Please refer to ps200 set home cfg() for detailed information.

Return Code:

SUCCESS NO ERROR: The function returns successfully.

ERROR_INVALID_CARD_ID: There is no active PISO-PS200 card configured with bCardID, or the given Card ID is invalid (for instance, Card ID is assigned to 254).

ERROR_MULTI_AXES_ASSIGNED: Multiple axes are assigned to parameter **wAxis**.

ERROR_NO_VALID_AXIS_ASSIGNED: No valid axis ID is assigned to parameter wAxis.

ERROR_ACCESS_VIOLATION_DATA_COPY: Some system exception occurs while copying memory, please check the pointer-type parameter you assign to this function.

ERROR_ERROR_STATUS_GET: Cannot get the error status, please call GetLastError() for further system information.

CHAPTER 10

FRnet I/O extension

The PISO-PS200 is equipped with the FRnet ASIC to connect the remote FRnet I/O extension. The FRnet ASIC provides the real-time status-updating of its remote I/O modules. This chapter introduces the FRnet functions, including

 $ps200_scan_FRnet_DI(), ps200_reset_FRnet(), ps200_config_FRnet(), ps200_get_FRnet_DI() \ and \\ ps200_set_FRnet_DO().$

10.1 ps200_scan_FRnet_DI

VC6 / BCB6

short ps200_scan_FRnet_DI(BYTE bCardID, WORD *pDIModules)

VB6

ps200_scan_FRnet_DI(ByVal bCardID As Byte, ByRef pDIModules As Integer) As Integer

Description:

This function scans the active FRnet DI modules.

Parameters:

bCardID: The specific Card ID that is configured with the on-board Dip-Switch.

pDIModules: The pointer to the memory that indicates the active *FRnet* DI modules. Each bit of this parameter stands for the presence of active *FRnet* DI module.

B7							B0	
Group15	Group14	Group13	Group12	Group11	Group10	Group9	Group8	l

Return Code:

SUCCESS NO ERROR: The function returns successfully.

- ERROR_INVALID_CARD_ID: There is no active PISO-PS200 card configured with bCardID, or the given Card ID is invalid (for instance, Card ID is assigned to 254).
- ERROR_ACCESS_VIOLATION_DATA_COPY: Some system exception occurs while copying memory, please check the pointer-type parameter you assign to this function.
- ERROR_FRNET_DI_MODULE_GET: Cannot scan the active *FRnet* DI modules, please call GetLastError() for further system information.

10.2 ps200_reset_FRnet

VC6 / BCB6

short ps200_reset_FRnet(BYTE bCardID)

VB6

ps200_reset_FRnet(ByVal bCardID As Byte) As Integer

Description:

This function reset the onboard FRnet master controller.

Parameters:

bCardID: The specific Card ID that is configured with the on-board Dip-Switch.

Return Code:

SUCCESS_NO_ERROR: The function returns successfully.

ERROR_INVALID_CARD_ID: There is no active PISO-PS200 card configured with bCardID, or the given Card ID is invalid (for instance, Card ID is assigned to 254).

ERROR_FRNET_RESET: Cannot reset *FRnet* controller, please call GetLastError() for further system information.

10.3 ps200_config_FRnet

VC6 / BCB6

short ps200_config_FRnet(BYTE bCardID, WORD wEnablePeriodic, WORD wPeriodFactor)

VB₆

ps200_config_FRnet(ByVal bCardID As Byte, ByVal wEnablePeriodic As Integer, ByVal wPeriodFactor As Integer) As Integer

Description:

This function enables the periodic-updating of *FRnet* DI modules, and configures the relevant period-factor.

Parameters:

bCardID: The specific Card ID that is configured with the on-board Dip-Switch.

wEnablePeriodic: FRNET_PERIODIC_READING_ENABLE_FEATURE or

FRNET_PERIODIC_READING_DISABLE_FEATURE.

wPeriodFactor: The period-factor to determine the updating-rate of FRnet DI modules.

The updating rate = 1/T, T = 2.88 ms * (PeriodFactor + 1).

The valid range is 0 wPeriodFactor 255.

Return Code:

SUCCESS_NO_ERROR: The function returns successfully.

ERROR_INVALID_CARD_ID: There is no active PISO-PS200 card configured with bCardID, or the given Card ID is invalid (for instance, Card ID is assigned to 254).

ERROR INVALID FRNET PERIODIC ENABLE: Neither

FRNET_PERIODIC_READING_ENABLE_FEATURE nor FRNET_PERIODIC_READING_DISABLE_FEATURE is assigned to parameter **wEnablePeriodic**.

- ERROR_INVALID_FRNET_PERIODIC_FACTOR: Indicates the value assigned to parameter wPeriodFactor is out of range.
- ERROR_CONFLICT_WITH_CMPTRIG: Indicates the Compare-and-Trigger feature is enabled, and interrupt-factor cannot co-exist with this feature. Please call ps200_cmptrig_config() to disable Compare-and-Trigger feature.
- ERROR_FRNET_FREQUENCY_SET: Cannot configures updating-rate for *FRnet* DI module, please call GetLastError() for further system information.

10.4 ps200_get_FRnet_DI

VC6 / BCB6

short ps200_get_FRnet_DI(BYTE bCardID, WORD wGroupAddr, WORD *pStatus, WORD wEnableDirectAccess = FRNET_ENABLE_DIRECT_ACCESS)

VB6

ps200_get_FRnet_DI(ByVal bCardID As Byte, ByVal wGroupAddr As Integer, ByRef pStatus As Integer, Optional ByVal wEnableDirectAccess As Integer = FRNET_ENABLE_DIRECT_ACCESS) As Integer

Description:

This function get the digital-inputs of FRnet DI module.

Parameters:

bCardID: The specific Card ID that is configured with the on-board Dip-Switch.

wGroupAddr: The Group-Address of FRnet DI module. Can be set within 8 to 15, or One of

following Group-Address can be assigned to this parameter:

FRNET_GROUP_8,

FRNET GROUP 9,

FRNET_GROUP_10,

FRNET GROUP 11,

FRNET_GROUP_12,

FRNET_GROUP_13,

FRNET_GROUP_14,

FRNET GROUP 15.

D15

pStatus: The pointer to the WORD that indicates each digital-input of FRnet DI module.

БΙЭ							БО
DI_15	DI_14	DI_13	DI_12	DI_11	DI_10	DI_9	DI_8
B7	•					•	В0
DI_7	DI_6	DI_5	DI_4	DI_3	DI_2	DI_1	DI_0

wEnableDirectAccess:

FRNET_ENABLE_DIRECT_ACCESS or FRNET_DISABLE_DIRECT_ACCESS.

The FRNET_DISABLE_DIRECT_ACCESS is only valid when periodic-updating of *FRnet*DI is enabled. Please refer to ps200_config_FRnet.

Return Code:

DQ

- SUCCESS_NO_ERROR: The function returns successfully.
- ERROR_INVALID_CARD_ID: There is no active PISO-PS200 card configured with bCardID, or the given Card ID is invalid (for instance, Card ID is assigned to 254).
- ERROR_INVALID_FRNET_ACCESS_MODE: Neither

 FRNET_PERIODIC_READING_ENABLE_FEATURE nor

 FRNET_PERIODIC_READING_DISABLE_FEATURE is assigned to parameter

 wEnablePeriodic.
- ERROR_INVALID_FRNET_GROUP_ADDRESS: Indicates the invalid Group-Address of *FRnet* DI module is assigned to parameter *wGroupAddr*.
- ERROR_CONFIG_IS_NEEDED: Indicates the periodic-updating had not been configured when FRNET_DISABLE_DIRECT_ACCESS is assigned to the parameter **wEnableDirectAccess**. Please enable periodic-updating with ps200_config_FRnet() function.
- ERROR_ACCESS_VIOLATION_DATA_COPY: Some system exception occurs while copying memory, please check the pointer-type parameter you assign to this function.
- ERROR_FRNET_INPUT: Cannot get the digital-inputs of *FRnet* DI module, please call GetLastError() for further system information.

10.5 ps200_set_FRnet_DO

VC6 / BCB6

short ps200_set_FRnet_DO(BYTE bCardID, WORD wGroupAddr, WORD wDOData)

VB₆

ps200_set_FRnet_DO(ByVal bCardID As Byte, ByVal wGroupAddr As Integer, ByVal wDOData As Integer) As Integer

Description:

This function set the digital-outputs of FRnet DO module.

Parameters:

bCardID: The specific Card ID that is configured with the on-board Dip-Switch.

wGroupAddr: The Group-Address of FRnet D0 module. Can be set within 0 to 7, or One of following

Group-Address can be assigned to this parameter:

FRNET GROUP 0,

FRNET_GROUP_1,

FRNET_GROUP_2,

FRNET GROUP 3,

FRNET_GROUP_7,

FRNET GROUP 5,

FRNET GROUP 6,

FRNET_GROUP_7.

wDOData: The 16-bits data to be set to FRnet DO module.

B15							B8
DO_15	DO_14	DO_13	DO_12	DO_11	DO_10	DO_9	DO_8
B7			•			•	B0
DO_7	DO_6	DO_5	DO_4	DO_3	DO_2	DO_1	DO_0

Return Code:

SUCCESS_NO_ERROR: The function returns successfully.

ERROR_INVALID_CARD_ID: There is no active PISO-PS200 card configured with bCardID, or the given Card ID is invalid (for instance, Card ID is assigned to 254).

ERROR_INVALID_FRNET_GROUP_ADDRESS: Indicates the invalid Group-Address of *FRnet* DO module is assigned to parameter *wGroupAddr*.

ERROR_FRNET_OUTPUT: Cannot set the digital-outputs of *FRnet* DO module, please call GetLastError() for further system information.

APPENDIX A

Error Code

The Error Codes are divided into tree parts: System Error, Parameter Error and Runtime Error.

	SUCCESS_NO_ERROR	0
System Error:		
,	ERROR_ROUTINE_FAIL_BASE	-100
	ERROR_GET_CARD_ID	-101
	ERROR_DEVICE_OPEN	-102
	ERROR_DEVICE_CLOSE	-103
	ERROR_CARD_RESET	-104
	ERROR_RANGE_CHANGE	-105
	ERROR_PULSE_MODE_SET	-106
	ERROR_ENCODER_MODE_SET	-107
	ERROR_LIMIT_SENSOR_SET	-108
	ERROR_INP_SIGNAL_SET	-109
	ERROR_ALARM_SIGNAL_SET	-110
	ERROR_SERVO_ON_SET	-111
	ERROR_IN3_SET	-112
	ERROR_IN3_GET	-113
	ERROR_FILTER_SET	-114
	ERROR_SW_LIMIT_SET	-115
	ERROR_HOME_CFG_SET	-116
	ERROR_HOME_LIMIT_SET	-117
	ERROR_START_HOME	-118
	ERROR_DI_STATUS_GET	-119
	ERROR_ERROR_STATUS_GET	-120

ERROR_CMD_COUNTER_SET	-121
ERROR_CMD_COUNTER_GET	-122
ERROR_POS_COUNTER_SET	-123
ERROR_POS_COUNTER_GET	-124
ERROR_MOTION_DONE_GET	-125
ERROR_SPEED_GET	-126
ERROR_ACCELERATION_GET	-127
ERROR_LATCH_GET	-128
ERROR_MOTION_STOP_SET	-129
ERROR_MOTION_STOP_ALL_SET	-130
ERROR_DRIVE_START	-131
ERROR_DRIVE_HOLD	-132
ERROR_VRING_SET	-133
ERROR_MPG_SET	-134
ERROR_CMPTRIG_SET	-135
ERROR_SYNCH_SET	-136
ERROR_INT_FACTOR_SET	-137
ERROR_INT_STATUS_GET	-138
ERROR_CONTI_MOVE_START	-139
ERROR_CONST_MOVE_START	-140
ERROR_T_MOVE_START	-141
ERROR_S_MOVE_START	-142
ERROR_T_LINE2_START	-143
ERROR_T_LINE3_START	-144
ERROR_S_LINE2_START	-145
ERROR_S_LINE3_START	-146
ERROR_T_ARC2_START	-147
ERROR_CONTI_INTERP_SET	-148
ERROR_CONTI_INTERP_CLEAR	-149
ERROR_CONTI_INTERP_NEXT_READY	-150
ERROR_CONTI_INTERP_LINE2_MOVE	-151
ERROR_CONTI_INTERP_LINE3_MOVE	-152
ERROR_CONTI_INTERP_ARC2_MOVE	-153
ERROR_T_DRIVING_SPEED_CHANGE	-154
ERROR_T_AVOID_TRIANGLE_SET	-155
ERROR_OUTPUT_PULSE_CHANGE	-156
ERROR_OUT1_GET	-157
ERROR_FRNET_DI_MODULE_GET	-158

	ERROR_FRIVET_FREQUENCT_SET	-159
	ERROR_FRNET_INPUT	-160
	ERROR_FRNET_OUTPUT	-161
	ERROR_FRNET_RESET	-162
	ERROR_OUT0_SET	-163
Parameter Erro	r:	
	ERROR_INVALID_PARAMETER_BASE	-200
	ERROR_INVALID_CARD_ID	-201
	ERROR_INVALID_SCANNED_INDEX	-202
	ERROR_CARD_ID_DUPLICATED	-203
	ERROR_INVALID_RANGE	-204
	ERROR_INVALID_PULSE_MODE	-205
	ERROR_INVALID_PULSE_LEVEL	-206
	ERROR_INVALID_PULSE_DIRECTION	-207
	ERROR_INVALID_ENCODER_MODE	-208
	ERROR_INVALID_LIMIT_LOGIC	-209
	ERROR_INVALID_STOP_MODE	-210
	ERROR_INVALID_INP_ENABLE	-211
	ERROR_INVALID_INP_LOGIC_LEVEL	-212
	ERROR_INVALID_ALARM_ENABLE	-213
	ERROR_INVALID_ALARM_LOGIC_LEVEL	-214
	ERROR_INVALID_SERVO_SETTING	-215
	ERROR_INVALID_IN3_ENABLE	-216
	ERROR_INVALID_IN3_LOGIC_LEVEL	-217
	ERROR_INVALID_FILTER_ENABLE	-218
	ERROR_INVALID_FILTER_CONFIGURATION	-219
	ERROR_INVALID_FILTER_DELAY_TIME	-220
	ERROR_INVALID_SOFTWARE_LIMIT_ENABLE	-221
	ERROR_INVALID_SOFTWARE_LIMIT_COMPARATOR_SOURCE	-222
	ERROR_INVALID_MOVE_DIRECTION	-223
	ERROR_INVALID_HOME_LOGIC_LEVEL	-224
	ERROR_INVALID_NEAR_HOME_LOGIC_LEVEL	-225
	ERROR_INVALID_INDEX_LOGIC_LEVEL	-226
	ERROR_INVALID_AUTO_HOME_STEP	-227
	ERROR_INVALID_BLOCK_OPEARTION_MODE	-228
	ERROR_INVALID_AVOID_TRIANGLE_CONFIG	-229
	ERROR_INVALID_MPG_EXP_CONFIG	-230

ERROR_FRNET_FREQUENCY_SET

-159

ERROR_INVALID_NHOME_SEARCH_SPEED	-231
ERROR_INVALID_HOME_SEARCH_SPEED	-232
ERROR_INVALID_ACCELERATION	-233
ERROR_INVALID_DECELERATION	-234
ERROR_INVALID_JERK	-235
ERROR_INVALID_DECELERATION_RATE	-236
ERROR_INVALID_RING_COUNTER	-237
ERROR_INVALID_RING_ENABLE	-238
ERROR_INVALID_AXIS	-239
ERROR_INVALID_CONST_PITCH	-240
ERROR_INVALID_OFFSET_BUFFER	-241
ERROR_INVALID_OFFSET_LEN	-242
ERROR_INVALID_OFFSET_DATA	-243
ERROR_INVALID_START_SPEED	-244
ERROR_INVALID_DRIVING_SPEED	-245
ERROR_INVALID_MANUAL_DECELERATION_POINT	-246
ERROR_START_SPEED_EXCEED_DRIVING_SPEED	-247
ERROR_MULTI_AXES_ASSIGNED	-248
ERROR_NO_VALID_AXIS_ASSIGNED	-249
ERROR_INVALID_INTERPOLATION_SLAVE_AXES	-250
ERROR_INTERPOLATION_SLAVE_AXES_DUPLICATED	-251
ERROR_INVALID_SYNCHRONOUS_AXES	-252
ERROR_INVALID_INTERPOLATION_ARC_DIRECTION	-253
ERROR_INVALID_CONTINUE_INTERPOLATION_MOTION	-254
ERROR_INVALID_FRNET_PERIODIC_ENABLE	-255
ERROR_INVALID_FRNET_PERIODIC_FACTOR	-256
ERROR_INVALID_FRNET_SA_GROUP_ADDRESS	-257
ERROR_INVALID_FRNET_RA_GROUP_ADDRESS	-258
ERROR_INVALID_FRNET_ACCESS_MODE	-259
ERROR_INVALID_COMPARE_SOURCE	-260
ERROR_INVALID_MPG_SPEED	-261
ERROR_INVALID_CMPTRIG_ENABLE	-262
ERROR_INVALID_CMPTRIG_TRIGGER_MODE	-263
ERROR_INVALID_CMPTRIG_LOGIC_LEVEL	-264
ERROR_INVALID_CMPTRIG_PULSE_WIDTH	-265
ERROR_INVALID_SYNCH_ENABLE	-266
ERROR_INVALID_SYNCH_CONDITION	-267
ERROR_INVALID_SYNCH_ACTION	-268

	EKKOK_INVALID_EVENT_ENABLE	-209
	ERORR_INVALID_INT_FACTOR	-270
	ERROR_INVALID_OUT0_SETTING	-271
	ERROR_INVALID_FRNET_GROUP_ADDRESS	-272
Runtime Error:		
	ERROR_RUNTIME_BASE	-300
	ERROR_OCCURS_IN_AXIS_X	-301
	ERROR_OCCURS_IN_AXIS_Y	-302
	ERROR_OCCURS_IN_AXIS_XY	-303
	ERROR_OCCURS_IN_AXIS_Z	-304
	ERROR_OCCURS_IN_AXIS_XZ	-305
	ERROR_OCCURS_IN_AXIS_YZ	-306
	ERROR_OCCURS_IN_AXIS_XYZ	-307
	ERROR_OCCURS_IN_AXIS_U	-308
	ERROR_OCCURS_IN_AXIS_XU	-309
	ERROR_OCCURS_IN_AXIS_YU	-310
	ERROR_OCCURS_IN_AXIS_XYU	-311
	ERROR_OCCURS_IN_AXIS_ZU	-312
	ERROR_OCCURS_IN_AXIS_XZU	-313
	ERROR_OCCURS_IN_AXIS_YZU	-314
	ERROR_OCCURS_IN_AXIS_XYZU	-315
	ERROR_NO_CARD_FOUND	-316
	ERROR_MEMORY_MAP	-317
	ERROR_MEMORY_UNMAP	-318
	ERROR_ACCESS_VIOLATION_DATA_COPY	-319
	ERROR_VARIABLE_PITCH_SET	-320
	ERROR_INT_EVENT_ATTACH	-321
	ERROR_INT_EVENT_DETTACH	-322
	ERROR_INT_EVENT_CREATE	-323
	ERROR_CONFIG_IS_NEEDED	-324
	ERROR_MOTION_NOT_COMPLETE	-325
	ERROR_CONFLICT_WITH_SOFTLIMIT	-326
	ERROR_CONFLICT_WITH_CMPTRIG	-327
	ERROR_CONFLICT_WITH_VRING	-328
	ERROR_CONFLICT_WITH_SYNCH_ACTION	-329
	ERROR_ARC_DECELERATION_POINT_CALCULATE	-330
	ERROR_REASSIGN_SYNCH_MODE_COMMAND	-331

ERROR_INVALID_EVENT_ENABLE

-269

ERROR_OVERLAP_EVENT_CREATE	-332
ERROR_INTERPOLATION_NOT_COMPLETE	-333
ERROR_CONTI_INTERP_INTERRUPTED	-334
ERROR_CONTI_INTERP_INCORRECT_CONFIG	-335
ERROR_CONTI_INTERP_NEXT_NOT_READY	-336
ERROR_SPEED_CHANGE_FAIL_IN_ACC_DEC	-337
ERROR_INVALID_OPERATION_IN_S_CURVE	-338
ERROR_NOT_CONSTANT_SPEED_IN_T_MOVE	-339
ERROR_MOTION_IS_COMPLETED	-340
ERROR_CONFLICT_WITH_INTERPOLATION_MOVE	-341
ERROR_HOLD_AXES_NOT_MATCH	-342
ERROR_BLOCK_OP_CONFLICT_WITH_CMPTRIG	-343
ERROR_AXES_MOVE_CHECK	-360
ERROR_IOCTL_FAILED	-361
ERROR_UNDEFINED_EXCEPTION	-362
ERROR_CONFIG_FILE_LOAD	-370
ERROR_CONFLICT_IN_CONFIG_FILE	-371
ERROR_INVALID_FILE_HANDLE	-372